

RSP Technical Specification Version 1.0 13 January 2016

This is a Non-binding Permanent Reference Document of the GSMA

Security Classification: Non-confidential

Access to and distribution of this document is restricted to the persons permitted by the security classification. This document is confidential to the Association and is subject to copyright protection. This document is to be used only for the purposes for which it has been supplied and information contained in it must not be disclosed or in any other way made available, in whole or in part, to persons other than those permitted under the security classification without the prior written approval of the Association.

Copyright Notice (Test)

Copyright © 2016 GSM Association

Disclaimer

The GSM Association ("Association") makes no representation, warranty or undertaking (express or implied) with respect to and does not accept any responsibility for, and hereby disclaims liability for the accuracy or completeness or timeliness of the information contained in this document. The information contained in this document may be subject to change without prior notice.

Antitrust Notice

The information contain herein is in full compliance with the GSM Association's antitrust compliance policy.

V1.0 Page 1 of 114

Table of Contents

1	Introduction	4
	1.1 Overview	4
	1.2 Scope	4
	1.3 Document Purpose	4
	1.4 Intended Audience	4
	1.5 Definition of Terms	4
	1.6 Abbreviations	6
	1.7 References	9
2	General Architecture	10
	2.1 General Architecture	10
	2.2 Roles	11
	2.3 Interfaces	11
	2.4 eUICC Architecture	12
	2.4.1 eUICC Overview	12
	2.4.2 ECASD	13
	2.4.3 ISD-R	14
	2.4.4 ISD-P	14
	2.4.5 MNO-SD	14
	2.4.6 Telecom Framework	14
	2.4.7 Profile Package Interpreter	14
	2.4.8 LPA Services	14
	2.5 Profile Protection and Delivery	14
	2.5.1 Profile Package Types Overview	15
	2.5.2 Unprotected Profile Package	15
	2.5.3 Protected Profile Package	15
	2.5.4 Bound Profile Package	16
	2.5.5 Segmented Bound Profile Package	18
	2.5.6 Profile Installation Report and Profile Installation Receig	ot 18
	2.6 Protocol for Profile Protection and eUICC binding	22
3	Procedures	23
	3.1 Remote Provisioning	23
	3.1.1 Profile Download Initiation (Informative)	23
	3.1.2 Download and Installation	26
	3.1.3 Limitation for Profile Installation	34
	3.1.4 Error Handling Within the Profile Download Procedure	34
	3.2 Local Profile Management	35
	3.2.1 Enable Profile	35
	3.2.2 Disable Profile	36
	3.2.3 Delete Profile	37
	3.2.4 List Profiles	38
	3.2.5 Add Profile	39
	3.2.6 Add/Update Profile Nickname	40
	3.3 Local eUICC Management	40

V1.0 Page 2 of 114

Official Document SGP.22 - RSP Technical Specification

	3.3.1	Retrieve EID	40
	3.3.2	eUICC Memory Reset	41
	3.4	Device and eUICC initialisation	42
	3.4.1	eUICC initialisation	42
	3.4.2	RSP Terminal Services	42
	3.4.3	eUICC file structure	42
4	Data I	Elements	43
	4.1	Activation Code	43
	4.1.1	Matching ID	44
	4.2	Device Information	44
	4.3	eUICC Information	45
	4.4	Profile Metadata	46
	4.5	Keys and Certificates	47
	4.5.1	Cryptographic Keys	47
	4.5.2	Certificates	48
5	Funct	ions	51
	5.1	Overview of Functions per Interface	51
	5.2	eUICC Interfaces	52
	5.2.1	ES6 (Operator eUICC)	52
	5.2.2	ES8+ (SM-DP+ eUICC)	53
		ES10b (LPD eUICC)	59
	5.2.4	ES10c (LUI eUICC)	69
		Off-Card Interfaces	78
	5.3.1	Function commonalities	78
	5.3.2	ES2+ (Operator SM-DP+)	80
	5.3.3	ES9+ (LPA SM-DP+)	85
	5.3.4	Function Binding in JSON	90
Ar	nnex A	Use of GlobalPlatform Privileges (Normative)	99
Ar	nnex B	Data Definitions (Normative)	100
Ar	nnex C	Device Requirements (Normative)	101
Ar	nnex D	Coding of the AIDs for 'Remote SIM Provisioning' (Normative)	103
Ar	nnex E	List of Identifiers (Informative)	104
Ar	nnex F	Profile Eligibility Check (Informative)	106
Ar	nnex G	Key Derivation Process (Normative)	107
Ar	nnex H	ASN-1 Definitions (Normative)	108
Ar	nnex I	JSON Request Response Examples	111
Ar	nnex J	Document Management	114
		Document History	114
	_	Information	114

V1.0 Page 3 of 114

GSM Association
Official Document SGP.22 - RSP Technical Specification

Non-confidential

1 Introduction

1.1 Overview

This document provides a technical description of the GSMA's 'Remote Sim Provisioning (RSP) Architecture for consumer Devices'.

1.2 Scope

This specification provides a technical description of:

- The eUICC Architecture;
- The interfaces used within the Remote SIM Provisioning Architecture; and
- The security functions used within the Remote SIM Provisioning Architecture.

1.3 Document Purpose

This document defines a technical solution for the remote provisioning and management of the Embedded UICC (eUICC) in consumer Devices as defined in RSP Architecture [4]. The adoption of this technical solution will provide the basis for global interoperability between different Operator deployment scenarios, for example network equipment (e.g. Subscription Manager Data Preperation (SM-DP+)) and various eUICC platforms.

1.4 Intended Audience

Technical experts working for Operators, SIM solution providers, consumer Device vendors, standards organisations, network infrastructure vendors, Service Providers and other industry bodies, etc.

1.5 Definition of Terms

Term	Description
Certificate Authority	A Certificate Authority is an entity that issues digital certificates.
Certificate Issuer	An Entity that is Authorised to Issue digital certificates.
Companion Device	A Device that relies on the capabilities of a Primary Device for the purpose of Remote SIM Provisioning.
Device	User equipment used in conjunction with an eUICC to connect to a mobile network. E.g. a tablet, wearable, smartphone or handset.
Disabled (Profile)	The state of a Profile where all files and applications (e.g. NAA) present in the Profile are not selectable over the eUICC-Terminal interface.
Embedded UICC	A UICC which is not easily accessible or replaceable, is not intended to be removed or replaced in the Device, and enables the secure changing of Profiles.
Enabled (Profile)	The state of a Profile when its files and/or applications (e.g., NAA) are selectable over the UICC-Terminal interface.
eUICC Certificate	A certificate issued by the EUM for a specific eUICC. This Certificate can be verified using the EUM Certificate.

V1.0 Page 4 of 114

GSIVI ASSOCIATION	
Official Document SGP 22 - RSP	Technical Specification

eUICC Manufacturer	Supplier of the eUICCs and resident software (e.g. firmware and operating system).
EUM Certificate	A certificate issued to a GSMA accredited EUM which can be used to verify eUICC Certificates. This Certificate can be verified using the Root Certificate.
Integrated Circuit Card ID	Unique number to identify a Profile in an eUICC. Note: the ICCID throughout this specification is used to identify the Profile.
International Mobile Subscriber Identity	Unique identifier owned and issued by Mobile operators to (U)SIM applications to enable Devices to attach to a network and use services as defined in 3GPP TS 23.003 section 2.2.
Issuer Security Domain	A security domain on the UICC as defined by GlobalPlatform Card Specification [8].
Local Profile Management	Local Profile Management are operations that are locally initiated on the End User (ESeu) interface.
Local Profile Management Operation	Local Profile Management Operations include enable Profile, disable Profile, delete Profile, query Profile Metadata, eUICC Memory Reset and Add/Update Profile Nickname.
MatchingID	Equivalent to "Activation Code Token" as defined is SGP21 [4]
Mobile Network Operator	An entity providing access capability and communication services to its End User through a mobile network infrastructure.
Mobile Network Operator Security Domain (MNO-SD)	Part of the Profile, owned by the Operator, providing the Secured Channel to the Operator's Over The Air (OTA) Platform. It is used to manage the content of a Profile once the Profile is enabled.
OTA Keys	The credentials included in the Profile, used in conjunction with OTA Platforms.
OTA Platform	An Operator platform for remote management of UICCs and the content of Enabled Operator Profiles on eUICCs.
PIX	Proprietary application Identifier extension, the value of which is part of the Application Identifier (AID).
Platform Management Credentials	Data required within an eUICC so that a secured communication can be set up between an external entity and the eUICC in order to enable, disable and delete Profiles on the eUICC and to transport Profile Management functions.
Primary Device	A Device that can be used to provide some capabilities to a Companion Device for the purpose of Remote SIM Provisioning.
Profile Component	A Profile Component is an element of the Profile and MAY be one of the following: An element of the file system like an MF, EF or DF An Application, including NAA and Security Domain MNO-SD.
Profile	Combination of a file structure, data and applications to be provisioned onto, or present on, an eUICC and which allows, when enabled, the access to a specific mobile network infrastructure.

Page 5 of 114 V1.0

Profile Management	A set of functions related to the downloading, installation and content update of a Profile in a dedicated ISD-P on the eUICC. Download and installation are protected by Profile Management Credentials shared between the SM-DP+ and the ISD-P.
Profile Management Credentials	Data required within an eUICC so that a Profile downloaded from an external entity can be decrypted and installed on the eUICC.
Profile Nickname	Alternative name of the Profile set by the End User.
Profile Type	Operator specific defined type of Profile. This is equivalent to the "Profile Description ID" as described in Annex B of SGP.21 [4]
Roles	Roles are representing a logical grouping of functions.
Service Provider	The organization through which the End User obtains PLMN telecommunication services. This is usually the network operator or possibly a separate body.
Subscription	Describes the commercial relationship between the End User and the Service Provider.
Subscription Manager Data Preparation+ (SM-DP+)	This role prepares Profile Packages, secures them with a Profile protection key, stores Profile protection keys in a secure manner and the Protected Profile Packages in a Profile Package repository, and allocates the Protected Profile Packages to specified EIDs. The SM-DP+ binds Protected Profile Packages to the respective EID and securely downloads these Bound Profile Packages to the LPA of the respective eUICC.
User Intent	Describes the direct, real time acquisition and validation of the manual End User instruction by the LUI to trigger locally a Profile download or Profile Management operation. As defined in SGP.21 [4].

1.6 Abbreviations

Abbreviation	Description
AID	Application Identifier
BPP	Bound Profile Package
CA	Certificate Authority
CASD	Controlling Authority Security Domain
CERT.CA.SIGN	Certificate of the CA for verifying CERT.DP.TLS
CERT.CI.ECDSA	Certificate of the CI for its Public ECDSA Key
CERT.DP.ECDSA	Certificate of the SM-DP+ for its Public ECDSA key
CERT.EUICC.ECDSA	Certificate of the eUICC for its Public ECDSA key
CERT.EUM.ECDSA	Certificate of the EUM for its Public ECDSA key
CERT.DP.TLS	Certificate of the SM-DP+ for securing TLS
CI	Certificate Issuer
CMAC	Cipher-based MAC

V1.0 Page 6 of 114

Official Document SGP.22 - RSP Technical Specification

ECASD EUCC Controlling Authority Security Domain ECC Elliptic Curve Cryptography ECDSA Elliptic Curve cryptography Digital Signature Algorithm ECKA Elliptic Curve cryptography Digital Signature Algorithm ECKA Elliptic Curve cryptography Key Agreement algorithm EID eUICC-ID ETSI European Telecommunications Standards Institute eUICC Embedded Universal Integrated Circuit Card EUM eUICC Manufacturer FFS For Further Study FQDN Fully Qualified Domain Name GP GlobalPlatform GSMA GSM Association HLR Home Location Register ICCID Integrated Circuit Card ID International Mobile Subscriber Identity ISD Issuer Security Domain ISD-P Issuer Security Domain Profile ISD-R Issuer Security Domain Root ISO International Standards Organisation ITU International Telecommunications Union LPA Local Profile Assistant LPD Local Profile Assistant LPD Local Profile Download LTE Long Term Evolution LUI Local User Interface MAC Message Authentication Code MEP Message Exchange Pattern MNO Mobile Network Operator MOC Mandatory, Optional or Conditional NAA Network Access Application OTA Over The Air OIPK.DP.ECKA One-time Public Key of the SM-DP+ for ECKA otSK.DP.ECKA One-time Private Key of the eUICC for ECKA PE Profile Element PIX Proprietary application Identifier eXtension	CRT	Control Reference Template
ECDSA Elliptic Curve cryptography Digital Signature Algorithm ECKA Elliptic Curve cryptography Key Agreement algorithm EID eUICC-ID ETSI European Telecommunications Standards Institute eUICC Embedded Universal Integrated Circuit Card EUM eUICC Manufacturer FFS For Further Study FQDN Fully Qualified Domain Name GP GlobalPlatform GSMA GSM Association HLR Home Location Register ICCID Integrated Circuit Card ID IMSI International Mobile Subscriber Identity ISD Issuer Security Domain ISD-P Issuer Security Domain Profile ISD-R Issuer Security Domain Root ISO International Standards Organisation ITU International Telecommunications Union LPA Local Profile Assistant LPD Local Profile Download LTE Long Term Evolution LUI Local User Interface MAC Message Authentication Code MEP Message Exchange Pattern MNO Mobile Network Operator MOC Mandatory, Optional or Conditional NAA Network Access Application OTA Over The Air ORE-time Private Key of the eUICC for ECKA ORE-time Profile Element PIX Proprietary application Identifier eXtension	ECASD	eUICC Controlling Authority Security Domain
ECKA Elliptic Curve cryptography Key Agreement algorithm EID eUICC-ID ETSI European Telecommunications Standards Institute EUICC Embedded Universal Integrated Circuit Card EUM eUICC Manufacturer FFS For Further Study FQDN Fully Qualified Domain Name GP GlobalPlatform GSMA GSM Association HLR Home Location Register ICCID Integrated Circuit Card ID IMSI International Mobile Subscriber Identity ISD Issuer Security Domain ISD-P Issuer Security Domain Root ISO International Standards Organisation ITU International Telecommunications Union LPA Local Profile Assistant LPD Local Profile Download LTE Long Term Evolution LUI Local User Interface MAC Message Authentication Code MEP Message Exchange Pattern MNO Mobile Network Operator MOC Mandatory, Optional or Conditional NAA Network Access Application OTA Over The Air otPK.DIP.ECKA One-time Public Key of the SM-DP+ for ECKA otSK.EUICC.ECKA One-time Public Key of the eUICC for ECKA PE Profile Element PIX Proprietary application Identifier eXtension	ECC	Elliptic Curve Cryptography
EID eUICC-ID ETSI European Telecommunications Standards Institute eUICC Embedded Universal Integrated Circuit Card EUM eUICC Manufacturer FFS For Further Study FQDN Fully Qualified Domain Name GP GlobalPlatform GSMA GSM Association HLR Home Location Register ICCID Integrated Circuit Card ID IMSI International Mobile Subscriber Identity ISD Issuer Security Domain ISD-P Issuer Security Domain Root ISO International Standards Organisation ITU International Telecommunications Union LPA Local Profile Assistant LPD Local Profile Download LTE Long Term Evolution LUI Local User Interface MAC Message Authentication Code MEP Message Exchange Pattern MNO Mobile Network Operator MOC Mandatory, Optional or Conditional NAA Network Access Application OTA Over The Air otPK.EUICC.ECKA One-time Private Key of the eUICC for ECKA OtSK.EUICC.ECKA One-time Private Key of the eUICC for ECKA OtSK.EUICC.ECKA One-time Private Key of the eUICC for ECKA OtSK.EUICC.ECKA One-time Private Key of the eUICC for ECKA OtSK.EUICC.ECKA One-time Private Key of the eUICC for ECKA OtSK.EUICC.ECKA One-time Private Key of the eUICC for ECKA OtSK.EUICC.ECKA One-time Private Key of the eUICC for ECKA OtSK.EUICC.ECKA	ECDSA	Elliptic Curve cryptography Digital Signature Algorithm
ETSI European Telecommunications Standards Institute eUICC Embedded Universal Integrated Circuit Card eUICC Manufacturer FFS For Further Study FQDN Fully Qualified Domain Name GP GlobalPlatform GSMA GSM Association HLR Home Location Register ICCID Integrated Circuit Card ID IMSI International Mobile Subscriber Identity ISD Issuer Security Domain ISD-P Issuer Security Domain Profile ISD-R Issuer Security Domain Root ITU International Standards Organisation ITU International Telecommunications Union LPA Local Profile Assistant LPD Local Profile Download LTE Long Term Evolution LUI Local User Interface MAC Message Authentication Code MEP Message Exchange Pattern MNO Mobile Network Operator MOC Mandatory, Optional or Conditional NAA Network Access Application OTA Over The Air otPK.DP.ECKA One-time Public Key of the SM-DP+ for ECKA otSK.DP.ECKA One-time Private Key of the eUICC for ECKA otSK.DP.ECKA One-time Private Key of the eUICC for ECKA otSK.EUICC.ECKA One-time Private Key of the eUICC for ECKA otSK.EUICC.ECKA One-time Private Key of the eUICC for ECKA PE Profile Element PIX Proprietary application Identifier eXtension	ECKA	Elliptic Curve cryptography Key Agreement algorithm
eUICC Embedded Universal Integrated Circuit Card EUM eUICC Manufacturer FFS For Further Study FQDN Fully Qualified Domain Name GP GlobalPlatform GSMA GSM Association HLR Home Location Register ICCID Integrated Circuit Card ID IMSI International Mobile Subscriber Identity ISD Issuer Security Domain ISD-P Issuer Security Domain Profile ISD-R Issuer Security Domain Root ISO International Standards Organisation ITU International Telecommunications Union LPA Local Profile Download LTE Long Term Evolution LUI Local User Interface MAC Message Authentication Code MEP Message Exchange Pattern MNO Mobile Network Operator MOC Mandatory, Optional or Conditional NAA Network Access Application OTA Over The Air otPK.DP.ECKA One-time Public Key of the SM-DP+ for ECKA otSK.EUICC.ECKA One-time Private Key of the eUICC for ECKA PE Profile Element PIX Proprietary application Identifier eXtension	EID	eUICC-ID
EUM eUICC Manufacturer FFS For Further Study FQDN Fully Qualified Domain Name GP GlobalPlatform GSMA GSM Association HLR Home Location Register ICCID Integrated Circuit Card ID IMSI International Mobile Subscriber Identity ISD Issuer Security Domain ISD-P Issuer Security Domain Profile ISD-R Issuer Security Domain Root ISO International Standards Organisation ITU International Telecommunications Union LPA Local Profile Assistant LPD Local Profile Download LTE Long Term Evolution LUI Local User Interface MAC Message Authentication Code MEP Message Exchange Pattern MNO Mobile Network Operator MOC Mandatory, Optional or Conditional NAA Network Access Application OTA Over The Air otPK,DP,ECKA One-time Public Key of the SM-DP+ for ECKA otSK,DP,ECKA One-time Private Key of the eUICC for ECKA PE Profile Element PIX Proprietary application Identifier eXtension	ETSI	European Telecommunications Standards Institute
FFS For Further Study FQDN Fully Qualified Domain Name GP GlobalPlatform GSMA GSM Association HLR Home Location Register ICCID Integrated Circuit Card ID IMSI International Mobile Subscriber Identity ISD Issuer Security Domain ISD-P Issuer Security Domain Profile ISD-R Issuer Security Domain Root ISO International Standards Organisation ITU International Telecommunications Union LPA Local Profile Assistant LPD Local Profile Download LTE Long Term Evolution LUI Local User Interface MAC Message Authentication Code MEP Message Exchange Pattern MNO Mobile Network Operator MOC Mandatory, Optional or Conditional NAA Network Access Application OTA Over The Air otPK.DP.ECKA One-time Public Key of the SM-DP+ for ECKA otSK.DP.ECKA One-time Public Key of the eUICC for ECKA OtSK.EUICC.ECKA One-time Private Key of the eUICC for ECKA PE Profile Element PIX Proprietary application Identifier eXtension	eUICC	Embedded Universal Integrated Circuit Card
FQDN Fully Qualified Domain Name GP GlobalPlatform GSMA GSM Association HLR Home Location Register ICCID Integrated Circuit Card ID IMSI International Mobile Subscriber Identity ISD Issuer Security Domain ISD-P Issuer Security Domain Profile ISD-R Issuer Security Domain Root ISO International Standards Organisation ITU International Telecommunications Union LPA Local Profile Assistant LPD Local Profile Download LTE Long Term Evolution LUI Local User Interface MAC Message Authentication Code MEP Message Exchange Pattern MNO Mobile Network Operator MOC Mandatory, Optional or Conditional NAA Network Access Application OTA Over The Air otPK.DP.ECKA One-time Public Key of the SM-DP+ for ECKA otSK.EUICC.ECKA One-time Private Key of the eUICC for ECKA OTHORS OF THE AIR Proprietary application Identifier eXtension	EUM	eUICC Manufacturer
GP GlobalPlatform GSMA GSM Association HLR Home Location Register ICCID Integrated Circuit Card ID IMSI International Mobile Subscriber Identity ISD Issuer Security Domain ISD-P Issuer Security Domain Profile ISD-R Issuer Security Domain Root ISO International Standards Organisation ITU International Telecommunications Union LPA Local Profile Assistant LPD Local Profile Download LTE Long Term Evolution LUI Local User Interface MAC Message Authentication Code MEP Message Exchange Pattern MNO Mobile Network Operator MOC Mandatory, Optional or Conditional NAA Network Access Application OTA Over The Air otPK.DP.ECKA One-time Public Key of the SM-DP+ for ECKA otSK.DP.ECKA One-time Private Key of the UICC for ECKA OTSK.EUICC.ECKA One-time Private Key of the eUICC for ECKA PE Profile Element PIX Proprietary application Identifier eXtension	FFS	For Further Study
GSMA GSM Association HLR Home Location Register ICCID Integrated Circuit Card ID IMSI International Mobile Subscriber Identity ISD Issuer Security Domain ISD-P Issuer Security Domain Profile ISD-R Issuer Security Domain Root ISO International Standards Organisation ITU International Telecommunications Union LPA Local Profile Assistant LPD Local Profile Download LTE Long Term Evolution LUI Local User Interface MAC Message Authentication Code MEP Message Exchange Pattern MNO Mobile Network Operator MOC Mandatory, Optional or Conditional NAA Network Access Application OTA Over The Air OTA OPE The Air One-time Public Key of the SM-DP+ for ECKA otSK.EUICC.ECKA One-time Private Key of the EUICC for ECKA OtSK.EUICC.ECKA One-time Private Key of the UICC for ECKA PE Profile Element PIX Proprietary application Identifier eXtension	FQDN	Fully Qualified Domain Name
HLR Home Location Register ICCID Integrated Circuit Card ID IMSI International Mobile Subscriber Identity ISD Issuer Security Domain ISD-P Issuer Security Domain Profile ISD-R Issuer Security Domain Root ISO International Standards Organisation ITU International Telecommunications Union LPA Local Profile Assistant LPD Local Profile Download LTE Long Term Evolution LUI Local User Interface MAC Message Authentication Code MEP Message Exchange Pattern MNO Mobile Network Operator MOC Mandatory, Optional or Conditional NAA Network Access Application OTA Over The Air OTA One-time Public Key of the SM-DP+ for ECKA otSK.DP.ECKA One-time Private Key of the EM-DP+ for ECKA otSK.EUICC.ECKA One-time Private Key of the UICC for ECKA PE Profile Element PIX Proprietary application Identifier eXtension	GP	GlobalPlatform
Integrated Circuit Card ID IMSI International Mobile Subscriber Identity ISD Issuer Security Domain ISD-P Issuer Security Domain Profile ISD-R Issuer Security Domain Root ISO International Standards Organisation ITU International Telecommunications Union LPA Local Profile Assistant LPD Local Profile Download LTE Long Term Evolution LUI Local User Interface MAC Message Authentication Code MEP Message Exchange Pattern MNO Mobile Network Operator MOC Mandatory, Optional or Conditional NAA Network Access Application OTA Over The Air otPK.DP.ECKA One-time Public Key of the SM-DP+ for ECKA otSK.DP.ECKA One-time Private Key of the UICC for ECKA otSK.EUICC.ECKA One-time Private Key of the UICC for ECKA PE Profile Element PIX Proprietary application Identifier eXtension	GSMA	GSM Association
IMSI International Mobile Subscriber Identity ISD Issuer Security Domain ISD-P Issuer Security Domain Profile ISD-R Issuer Security Domain Root ISO International Standards Organisation ITU International Telecommunications Union LPA Local Profile Assistant LPD Local Profile Download LTE Long Term Evolution LUI Local User Interface MAC Message Authentication Code MEP Message Exchange Pattern MNO Mobile Network Operator MOC Mandatory, Optional or Conditional NAA Network Access Application OTA Over The Air otPK.DP.ECKA One-time Public Key of the SM-DP+ for ECKA otSK.DP.ECKA One-time Private Key of the SM-DP+ for ECKA otSK.DP.ECKA One-time Private Key of the eUICC for ECKA PE Profile Element PIX Proprietary application Identifier eXtension	HLR	Home Location Register
ISD Issuer Security Domain ISD-P Issuer Security Domain Profile ISD-R Issuer Security Domain Root ISO International Standards Organisation ITU International Telecommunications Union LPA Local Profile Assistant LPD Local Profile Download LTE Long Term Evolution LUI Local User Interface MAC Message Authentication Code MEP Message Exchange Pattern MNO Mobile Network Operator MOC Mandatory, Optional or Conditional NAA Network Access Application OTA Over The Air otPK.DP.ECKA One-time Public Key of the SM-DP+ for ECKA otSK.DP.ECKA One-time Private Key of the SM-DP+ for ECKA otSK.EUICC.ECKA One-time Private Key of the eUICC for ECKA PE Profile Element PIX Proprietary application Identifier eXtension	ICCID	Integrated Circuit Card ID
ISD-P Issuer Security Domain Profile ISD-R Issuer Security Domain Root ISO International Standards Organisation ITU International Telecommunications Union LPA Local Profile Assistant LPD Local Profile Download LTE Long Term Evolution LUI Local User Interface MAC Message Authentication Code MEP Message Exchange Pattern MNO Mobile Network Operator MOC Mandatory, Optional or Conditional NAA Network Access Application OTA Over The Air otPK.DP.ECKA One-time Public Key of the SM-DP+ for ECKA otSK.DP.ECKA One-time Private Key of the eUICC for ECKA otSK.EUICC.ECKA One-time Private Key of the eUICC for ECKA PF Profile Element PIX Proprietary application Identifier eXtension	IMSI	International Mobile Subscriber Identity
ISD-R ISSUER Security Domain Root ISO International Standards Organisation ITU International Telecommunications Union LPA Local Profile Assistant LPD Local Profile Download LTE LONG Term Evolution LUI Local User Interface MAC Message Authentication Code MEP Message Exchange Pattern MNO Mobile Network Operator MOC Mandatory, Optional or Conditional NAA Network Access Application OTA Over The Air OtPK.DP.ECKA One-time Public Key of the SM-DP+ for ECKA otSK.DP.ECKA One-time Private Key of the eUICC for ECKA OtSK.EUICC.ECKA One-time Private Key of the eUICC for ECKA PF Oroprietary application Identifier eXtension	ISD	Issuer Security Domain
ISO International Standards Organisation ITU International Telecommunications Union LPA Local Profile Assistant LPD Local Profile Download LTE Long Term Evolution LUI Local User Interface MAC Message Authentication Code MEP Message Exchange Pattern MNO Mobile Network Operator MOC Mandatory, Optional or Conditional NAA Network Access Application OTA Over The Air otPK.DP.ECKA One-time Public Key of the SM-DP+ for ECKA otSK.DP.ECKA One-time Private Key of the SM-DP+ for ECKA otSK.EUICC.ECKA One-time Private Key of the eUICC for ECKA PE Profile Element PIX Proprietary application Identifier eXtension	ISD-P	Issuer Security Domain Profile
ITU International Telecommunications Union LPA Local Profile Assistant LPD Local Profile Download LTE Long Term Evolution LUI Local User Interface MAC Message Authentication Code MEP Message Exchange Pattern MNO Mobile Network Operator MOC Mandatory, Optional or Conditional NAA Network Access Application OTA Over The Air otPK.DP.ECKA One-time Public Key of the SM-DP+ for ECKA otSK.DP.ECKA One-time Private Key of the SM-DP+ for ECKA otSK.EUICC.ECKA One-time Private Key of the eUICC for ECKA PE Profile Element PIX Proprietary application Identifier eXtension	ISD-R	Issuer Security Domain Root
LPA Local Profile Assistant LPD Local Profile Download LTE Long Term Evolution LUI Local User Interface MAC Message Authentication Code MEP Message Exchange Pattern MNO Mobile Network Operator MOC Mandatory, Optional or Conditional NAA Network Access Application OTA Over The Air otPK.DP.ECKA one-time Public Key of the SM-DP+ for ECKA otSK.DP.ECKA One-time Private Key of the eUICC for ECKA otSK.EUICC.ECKA One-time Private Key of the eUICC for ECKA PE Profile Element PIX Proprietary application Identifier eXtension	ISO	International Standards Organisation
LPD Local Profile Download LTE Long Term Evolution LUI Local User Interface MAC Message Authentication Code MEP Message Exchange Pattern MNO Mobile Network Operator MOC Mandatory, Optional or Conditional NAA Network Access Application OTA Over The Air otPK.DP.ECKA One-time Public Key of the SM-DP+ for ECKA otSK.DP.ECKA One-time Private Key of the SM-DP+ for ECKA otSK.EUICC.ECKA One-time Private Key of the eUICC for ECKA otSK.EUICC.ECKA One-time Private Key of the eUICC for ECKA PE Profile Element PIX Proprietary application Identifier eXtension	ITU	International Telecommunications Union
LTE Long Term Evolution LUI Local User Interface MAC Message Authentication Code MEP Message Exchange Pattern MNO Mobile Network Operator MOC Mandatory, Optional or Conditional NAA Network Access Application OTA Over The Air otPK.DP.ECKA One-time Public Key of the SM-DP+ for ECKA otSK.DP.ECKA One-time Private Key of the SM-DP+ for ECKA otSK.EUICC.ECKA One-time Private Key of the eUICC for ECKA PE Profile Element PIX Proprietary application Identifier eXtension	LPA	Local Profile Assistant
LUI Local User Interface MAC Message Authentication Code MEP Message Exchange Pattern MNO Mobile Network Operator MOC Mandatory, Optional or Conditional NAA Network Access Application OTA Over The Air otPK.DP.ECKA One-time Public Key of the SM-DP+ for ECKA otSK.DP.ECKA One-time Private Key of the SM-DP+ for ECKA otSK.EUICC.ECKA One-time Private Key of the eUICC for ECKA otSK.EUICC.ECKA One-time Private Key of the eUICC for ECKA PE Profile Element PIX Proprietary application Identifier eXtension	LPD	Local Profile Download
MAC Message Authentication Code MEP Message Exchange Pattern MNO Mobile Network Operator MOC Mandatory, Optional or Conditional NAA Network Access Application OTA Over The Air otPK.DP.ECKA One-time Public Key of the SM-DP+ for ECKA otSK.DP.ECKA One-time Private Key of the SM-DP+ for ECKA otSK.EUICC.ECKA One-time Private Key of the eUICC for ECKA otSK.EUICC.ECKA One-time Private Key of the eUICC for ECKA PE Profile Element PIX Proprietary application Identifier eXtension	LTE	Long Term Evolution
MEP Message Exchange Pattern MNO Mobile Network Operator MOC Mandatory, Optional or Conditional NAA Network Access Application OTA Over The Air otPK.DP.ECKA One-time Public Key of the SM-DP+ for ECKA otPK.EUICC.ECKA One-time Private Key of the SM-DP+ for ECKA otSK.DP.ECKA One-time Private Key of the SM-DP+ for ECKA OtSK.EUICC.ECKA One-time Private Key of the eUICC for ECKA PE Profile Element PIX Proprietary application Identifier eXtension	LUI	Local User Interface
MNO Mobile Network Operator MOC Mandatory, Optional or Conditional NAA Network Access Application OTA Over The Air otPK.DP.ECKA One-time Public Key of the SM-DP+ for ECKA otPK.EUICC.ECKA One-time Public Key of the eUICC for ECKA otSK.DP.ECKA One-time Private Key of the SM-DP+ for ECKA otSK.EUICC.ECKA One-time Private Key of the eUICC for ECKA PE Profile Element PIX Proprietary application Identifier eXtension	MAC	Message Authentication Code
MOC Mandatory, Optional or Conditional NAA Network Access Application OTA Over The Air otPK.DP.ECKA One-time Public Key of the SM-DP+ for ECKA otPK.EUICC.ECKA One-time Public Key of the eUICC for ECKA otSK.DP.ECKA One-time Private Key of the SM-DP+ for ECKA otSK.EUICC.ECKA One-time Private Key of the eUICC for ECKA PE Profile Element PIX Proprietary application Identifier eXtension	MEP	Message Exchange Pattern
NAA Network Access Application OTA Over The Air otPK.DP.ECKA One-time Public Key of the SM-DP+ for ECKA otPK.EUICC.ECKA One-time Public Key of the eUICC for ECKA otSK.DP.ECKA One-time Private Key of the SM-DP+ for ECKA otSK.EUICC.ECKA One-time Private Key of the eUICC for ECKA PE Profile Element PIX Proprietary application Identifier eXtension	MNO	Mobile Network Operator
OTA Over The Air otPK.DP.ECKA One-time Public Key of the SM-DP+ for ECKA otPK.EUICC.ECKA One-time Public Key of the eUICC for ECKA otSK.DP.ECKA One-time Private Key of the SM-DP+ for ECKA otSK.EUICC.ECKA One-time Private Key of the eUICC for ECKA PE Profile Element PIX Proprietary application Identifier eXtension	MOC	Mandatory, Optional or Conditional
otPK.DP.ECKA One-time Public Key of the SM-DP+ for ECKA otPK.EUICC.ECKA One-time Public Key of the eUICC for ECKA otSK.DP.ECKA One-time Private Key of the SM-DP+ for ECKA otSK.EUICC.ECKA One-time Private Key of the eUICC for ECKA PE Profile Element PIX Proprietary application Identifier eXtension	NAA	Network Access Application
otPK.EUICC.ECKA One-time Public Key of the eUICC for ECKA otSK.DP.ECKA One-time Private Key of the SM-DP+ for ECKA otSK.EUICC.ECKA One-time Private Key of the eUICC for ECKA PE Profile Element PIX Proprietary application Identifier eXtension	ОТА	Over The Air
otSK.DP.ECKA One-time Private Key of the SM-DP+ for ECKA otSK.EUICC.ECKA One-time Private Key of the eUICC for ECKA PE Profile Element PIX Proprietary application Identifier eXtension	otPK.DP.ECKA	One-time Public Key of the SM-DP+ for ECKA
otSK.EUICC.ECKA One-time Private Key of the eUICC for ECKA PE Profile Element PIX Proprietary application Identifier eXtension	otPK.EUICC.ECKA	One-time Public Key of the eUICC for ECKA
PE Profile Element PIX Proprietary application Identifier eXtension	otSK.DP.ECKA	One-time Private Key of the SM-DP+ for ECKA
PIX Proprietary application Identifier eXtension	otSK.EUICC.ECKA	One-time Private Key of the eUICC for ECKA
	PE	Profile Element
DV 01 F0 D0 1	PIX	Proprietary application Identifier eXtension
PK.CI.ECDSA Public Key of the CI, part of the CERT.CI.ECDSA	PK.CI.ECDSA	Public Key of the CI, part of the CERT.CI.ECDSA
PK.DP.ECDSA Public Key of the SM-DP+ part of the CERT.DP.ECDSA.	PK.DP.ECDSA	Public Key of the SM-DP+ part of the CERT.DP.ECDSA.

V1.0 Page 7 of 114

PK.EUICC.ECDSA	Public Key of the eUICC, part of the CERT.EUICC.ECDSA
PK.EUM.ECDSA	Public Key of the EUM, part of the CERT.EUM.ECDSA
POS	Point Of Sale
PPK-ENC	Profile Protection Key for message encryption/decryption
PPK-MAC	Profile Protection Key for message MAC generation/verification
PPK-RMAC	Profile Protection Key for response MAC generation/verification
PPP	Protected Profile Package
RFU	Reserved for Future Use
SBPP	Segmented Bound Profile Package
SCP	Secure Channel Protocol
SD	Security Domain
S-ENC	Session key for message encryption/decryption
S-MAC	Session Key for message MAC generation/verification
S-RMAC	Session Key for response MAC generation/verification
ShS	Shared Secret
SK.DP.ECDSA	Private Key of the of SM-DP+ for creating signatures
SK.ECASD.ECKA	Private Key of the ECASD used for ECKA
SK.EUICC.ECDSA	Private key of the eUICC for creating signatures
SK.EUM.ECDSA	Private key of the EUM for creating signatures
SK.CI.ECASD	Private key of the CI for signing certificates
SK.DP.TLS	Private key of the SM-DP+ for securing TLS connection
SM-DP+	Subscription Manager Data Preparation (Enhanced compared to the SM-DP in SGP.02 [2])
SVN	SGP.22 Specification Version Number (referred to as 'eSVN' in SGP.21[4].
TAC	Type Allocation Code
TAR	Toolkit Application Reference
TLS	Transport Layer Security
UPP	Unprotected Profile Package
URI	Uniform Resource Identifier
URL	Uniform Resource locator
USIM	Universal Subscriber Identity Module
W3C	World Wide Web Consortium

V1.0 Page 8 of 114

1.7 References

Ref	Document Number	Title
[1]	TF_Req	GSMA 'Embedded SIM Task Force Requirements and Use Cases' Version 1.0
[2]	SGP.02	GSMA Remote Provisioning of Embedded UICC Technical specification
[3]	SGP.01	Embedded SIM Remote Provisioning Architecture v1.1
[4]	SGP.21	RSP Architecture v0.92
[5]	SIMalliance	SIMalliance eUICC Profile Package: Interoperable Format Technical Specification
[6]	ETSI TS 102 221	Smart Cards; UICC-Terminal interface
[7]	ETSI TS 102 671	Smart Cards; Machine to Machine UICC;
[8]	GPC_SPE_03 4	GlobalPlatform Card Specification v.2.2.1
[9]	GPC_SPE_02 5	GlobalPlatform Card Specification v.2.2 Amendment A:
[10]	GPC_SPE_02 5	GlobalPlatform Card Specification v.2.2 Amendment C: Contactless Services v1.1.1
[11]	GPC_SPE_01 4	GlobalPlatform Card Specification v.2.2 Amendment D: Secure Channel Protocol '03' v1.1.1.
[12]	GPC_SPE_04 2	GlobalPlatform Card Specification v.2.2 Amendment E: Security Upgrade for Card Content Management v1.0
[13]	GPC_SPE_09	GlobalPlatform Card Specification v.2.2 Amendment F: Secure Channel Protocol '11'
[14]	ISO/IEC 7816- 4:201305	Identification cards – Integrated circuit cards - Part 4: Organization, security and commands for interchange
[15]	ISO/IEC 18004	Information technology automatic
[16]	RFC 5246	The TLS Protocol – Version 1.2
[17]	RFC 5280	Internet X.509 PKI Certificate and CRL Profile
[18]	RFC 5639	Elliptic Curve Cryptography (ECC) Brainpool Standard Curves and Curve Generation
[19]	RFC 793	Transmission Control Protocol, DARPA Internet Program, Protocol specification, Sept 1981.
[20]	ANSSI ECC FRP256V1	Avis relatif aux paramètres de courbes elliptiques définis par l'Etat français. JORF n°0241 du 16 octobre 2011 page 17533. texte n° 30. 2011
[21]	FIPS PUB 186-3	Digital Signature Standard (DSS)

V1.0 Page 9 of 114

Official Document SGP.22 - RSP Technical Specification

[22]	GSMA Security Principles Related to Handset Theft	GSMA Doc Reference: Security Principles Related to Handset Theft 3.0.0 EICTA CCIG Doc Reference: EICTA Doc: 04cc100
[23]	FS.08 SAS- SM Standard v2	GSMA SAS Standard for Subscription Manager Roles Version 2.0 - 13 May 2015

2 General Architecture

This section contains a technical description and architecture of the Remote SIM Provisioning System for consumer Devices. The statements in this section define the basic characteristics that need to be taken into account when reviewing this specification.

2.1 General Architecture

This section further specifies the Roles and interfaces associated with the Remote SIM Provisioning and Management of the eUICC for consumer Devices.

V1.0 Page 10 of 114

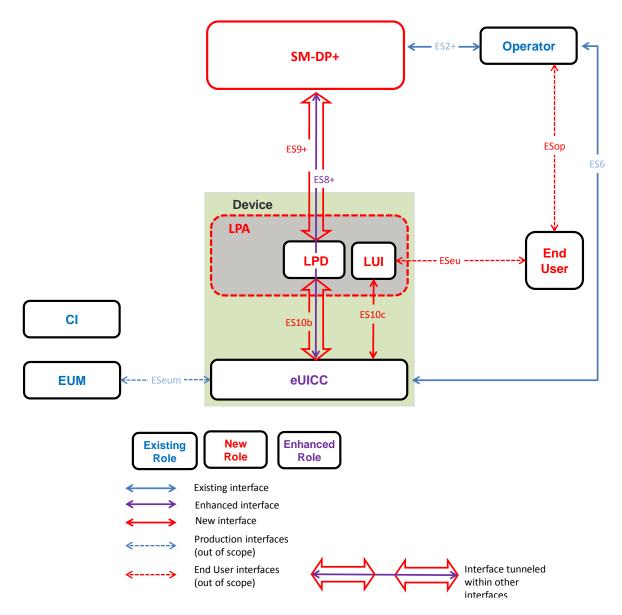


Figure 1: Remote SIM Provisioning System

The above figure provides the complete description of the consumer Remote SIM Provisioning and Management system.

2.2 Roles

Roles are defined within SGP.21 [4] Architecture Specification section 3.

2.3 Interfaces

The following table provides information about the interfaces within the architecture

V1.0 Page 11 of 114

Interface Between			Description
ES2+	Operator	SM- DP+	Used by the Operator to order Profile Package preparation for specific eUICCs and delivery of the Profile Package.
ES6	Operator	eUICC	Used by the Operator to update an Enabled Profile in the eUICC, and Operator services management.
ES8+	SM-DP+	eUICC	Provides a secure end-to-end channel between the SM-DP+ and the eUICC for the administration of the ISD-P and the associated Profile(s) during download and installation. It provides Perfect Forward Secrecy
ES9+	SM-DP+	LPA (LPD)	Used to provide a secure transport between the SM-DP+ and the LPA (LPD) for the delivery of the Profile Package.
ES10b	LPD	eUICC	This interface is used by the LPA to transfer a Profile Package to the eUICC, this interface plays no role in the decryption of Profile Packages.
ES10c	LUI	eUICC	This interface is used for local End User management of Profiles installed on the eUICC.
ESop	Operator	End User	These interfaces will not be specified within the technical specifications, They are specific to business relationships between entities involved.
ESeu	End User	LUI	
ESeum	eUICC	EUM	

Table 1:Interfaces

2.4 eUICC Architecture

2.4.1 eUICC Overview

This section describes the internal high-level architecture of the eUICC. It SHOULD be noted that the eUICC architecture is very similar to that used in the GSMA Remote SIM Provisioning of Embedded UICC Technical specification [2]. Operator Profiles are stored inside security domains within the eUICC and are implemented using Global Platform standards. These ensure that it is impossible for any Profile to access the applications or data of any other Profile stored on the eUICC. The same mechanism is currently in use within SIM cards to ensure payment applications are kept secure.

V1.0 Page 12 of 114

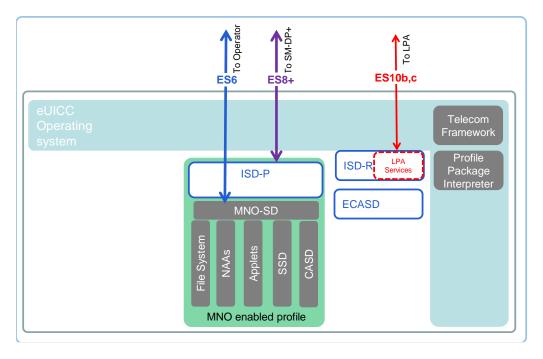


Figure 2: Schematic Representation of the eUICC

2.4.2 **ECASD**

The Embedded UICC Controlling Authority Security Domain (ECASD) is responsible for secure storage of credentials required to support the required security domains on the eUICC.

There shall be only one ECASD on an eUICC. The ECASD shall be installed and personalized by the EUM (eUICC Manufacturer) during the eUICC manufacturing. After eUICC manufacturing, the ECASD shall be in life-cycle state PERSONALIZED as defined in GlobalPlatform Card Specification [8] section 5.3.

The AID of the ECASD shall follow SGP.02 [2].

The ECASD contains:

- The eUICC's Private Key (SK.EUICC.ECDSA) for creating ECDSA signatures
- The eUICC's Certificate for eUICC authentication (CERT.EUICC.ECDSA) containing the eUICC's public key (PK.EUICC.ECDSA)
- The Certificate Issuer's (CI) Public Key (PK.CI.ECDSA) for verifying SM-DP+ certificates
- The certificate of the EUM (CERT.EUM.ECDSA)
- eUICC Manufacturer's (EUMs) keyset for key/certificate renewal

NOTE: FFS for Phase 2 the ECASD shall provide the following services to the ISD-R and to ISD-Ps:

- eUICC signature creation on material provided by an ISD-R or an ISD-P
- Verification of the Certificates of SM-DP+ provided by an ISD-R or an ISD-P with the CI public key (PK.CI.ECDSA)

V1.0 Page 13 of 114

Official Document SGP.22 - RSP Technical Specification

NOTE: In Phase 1 there is no usage from ISD-P. This is FFS for Phase 2.

Personalisation of the ECASD SHALL be done in a certified 'GSMA SAS environment.'

NOTE: Per NIST publication SP800-57 part.1, ECC256 (128-bit security strength) is

sufficient for current implementation beyond year 2031. It is FFS for Phase 2

whether higher security is needed to be future proof.

2.4.3 ISD-R

The ISD-R is responsible for the creation of new ISD-Ps and lifecycle management of all ISD-Ps.

2.4.4 ISD-P

The ISD-P is the on-card representative of the SM-DP+ and is a secure container (Security Domain) for the hosting of an Operator Profile. The ISD-P is used for the Profile download and installation in collaboration with the Profile Package Interpreter for the decoding/interpretation of the received Profile Package.

2.4.5 MNO-SD

The MNO-SD is the on-card representative of the Operator. It contains the Operator's Over-The-Air (OTA) Keys and provides a secure OTA channel.

2.4.6 Telecom Framework

The Telecom Framework is an Operating System service that provides standardised network authentication algorithms to the NAAs hosted in the ISD-Ps. Furthermore, it provides the capabilities to configure the algorithm with the needed parameters.

2.4.7 Profile Package Interpreter

An eUICC Operating System is a service that translates the Profile Package data [5] into an installed Profile using the specific internal format of the target eUICC.

2.4.8 LPA Services

This role provides the necessary access to the services and data required by LPA functions. These services are:

- Profile Package transfer from the LPA to the ISD-P
- List of installed Profiles
- Retrieve EID
- Local Profile Management Operations

2.5 Profile Protection and Delivery

This section describes how an Operator's Profile is protected within a Profile Package prior to download to the eUICC. This also applies when the Profile Package is protected during transmission between Roles within the system.

V1.0 Page 14 of 114

2.5.1 Profile Package Types Overview

From generation to download, the Profile Package will take different formats. This specification uses the following identification:

- Unprotected Profile Package (UPP): Raw SIMalliance TLV sequence
- Protected Profile Package (PPP): Segmented and protected in SCP03t TLVs
- Bound Profile Package (BPP): Prepended with session key agreement info, key replacement package, ISD-P creation and configuration info
- Segmented Bound Profile Package (SBPP): BPP segmented into STORE DATA
 APDU script for loading into eUICC. This step in performed by the LPD when LPD is
 in the Device.

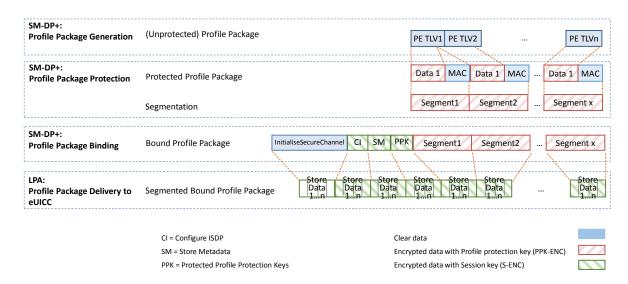


Figure 3: Profile Package stage Description

The above diagram **Error! Reference source not found.** describes the case where Profile Package is protected with keys different from the session keys established during the key agreement with the eUICC (S-ENC, S-MAC). It MAY also be possible to have a Profile Package protected with the session keys; in that case the 'Profile Protection keys' block SHALL not be present.

2.5.2 Unprotected Profile Package

The Unprotected Profile Package (UPP) is generated by the SM-DP+, within the Profile Package Generation function. The Profile Package Generation takes as input the profile specifications established with the Operator and input data provided by the Operator. The processes of profile specification and input data acquisition are out of scope of this specification.

The Unprotected Profile Package consists of a sequence of Profile Element (PE) TLVs according to the SIMalliance specification [5].

2.5.3 Protected Profile Package

The Protected Profile Package (PPP) is generated by the SM-DP+, within the Profile Package Protection function.

V1.0 Page 15 of 114

Official Document SGP.22 - RSP Technical Specification

The PPP is protected with SCP03t. Command TLV encryption and MACing follows [2] section 5.1.1.3.5. During this step the internal UPP structure is not considered, and rather seen as a unique block of data. That block of data is split into segments of a maximum size of 1020 bytes (including the tag, length field and MAC). The eUICC SHALL support receiving data segments of at least up to this size.

NOTE:

From the 1020 bytes of each data segment, only 1008 bytes are usable for payload (deduced the 1 byte tag, 3 bytes length field and 8 bytes MAC). Considering the necessary padding during encryption (16 bytes length block encryption and necessary '80' byte padding), then each data segment can only contain 1007 bytes of the PPP data block.

Profile protection can optionally be performed using either:

- Session keys (S-ENC, S-MAC) resulting from the key agreement with eUICC (see Matching ID section 4.1.1 Error! Reference source not found.)
- Or random keys (denoted PPK-ENC and PPK-MAC in this document and referred to as S-ENC and S-MAC respectively in [2], generated by the SM-DP+.

If random key mode is selected by the SM-DP+, an additional random key of 128 bits length for R-MAC computation/verification SHALL be generated (denoted PPK-RMAC and referred to as S-RMAC in [2]). This key SHALL be used by the eUICC to protect the response and used by the SM-DP+ to verify it.

If random key mode is selected by the SM-DP+, the initial MAC chaining value to be used for the first segment of the PPP is provided together with the random key (see section 5.2.2.4). Else the MAC chaining method defined in [2] SHALL be applied (i.e. the MAC chaining value of the previous SHALL be used.

S-ENC, S-MAC, S-RMAC, PPK-ENC, PPK-MAC and PPK-RMAC SHALL be 128 bits length.

Each data segment of the PPP is identified by the tag '86' as defined in [2].

It is the SM-DP+ choice to use this random keyset (PPK-ENC, PPK-MAC and PPK-RMAC). This mode allows to perform Profile Package Protection in advance without having any eUICC knowledge. It MAY help to provide a better SM-DP+ scalability. The eUICC SHALL be able to support both modes.

In case the random key mode is used, the PPP is not bound to any particular eUICC or ISD-P AID value at this stage.

2.5.4 Bound Profile Package

The Bound Profile Package (BPP) is generated by the SM-DP+, within the Profile Package Binding function. The purpose of this operation is to link a Protected Profile Package to a particular eUICC. This is done within a key agreement between the eUICC and the SM-DP+. See Download and install procedure (see section 3.1.2).

The BPP comprises a sequence of TLV commands (in this order):

- TLV command for Key agreement in clear.
- Set of SCP03t payload TLVs (tag '87') containing

V1.0 Page 16 of 114

- TLV commands for ConfigureISDP and StoreMetadata
- (Optional) TLV command for 'Profile Protection keys'
 - Followed by the SCP03t payload TLVs (tag '86') of the PPP

Error! Reference source not found. Error! Reference source not found. gives an overview of the full data structure of the Bound Profile Package.

Tag	Length	Value Description	MOC
'BF23'	Var	Tag for 'ES8+.InitialiseSecureChannel' function Content: TLV for 'ES8+.InitialiseSecureChannel' function(s; See section 5.2.2.1)	M
'87'	Var	SCP03t segment containing ConfigureISDP, protected with session keys resulting of the key agreement (S-ENC, S-CMAC)(s. See section 2.6)Error! Reference source not found. Content: TLV for 'ES8+. ConfigureISDP' function(s. See section 5.2.2.2) The receipt calculated during the generation of the session	М
		keys is used as first MAC chaining value.	
'87'	Var	SCP03t segment containing StoreMetadata, protected with session keys resulting of the key agreement (S-ENC, S-CMAC)(See section 2.6) Content: TLV for 'ES8+. StoreMetadata' function; (See section 5.2.2.3)	M
'87'	Var	SCP03t segment containing the remainder of StoreMetadata if one '87' TLV is not able to contain the whole data structure.	С
'87'	Var	SCP03t segment containing the Profile Protection Keys, protected with session keys resulting of the key agreement (S-ENC, S-CMAC).(See section 2.6). Content: TLV for 'ES8+.ReplaceSessionKeys' function (See section 5.2.2.4)	0
'86'	Var	SCP03t payload, segment b1 protected with Profile Protection keys (PPK-ENC, PPK-MAC) or with session keys resulting of the key agreement (S-ENC, S-CMAC). (See section 2.6).	M

Table 2: Bound Package Profile Data Structure

2.5.4.1 Description of 'InitialiseSecureChannel' block

This block comprises the TLVs for opening a remote personalization session with eUICC, including the key agreement.

These TLVs are part of the function ES8+.InitialiseSecureChannel function are listed and described in section 5.2.2.1. These TLVs SHALL not be encrypted. Integrity and authenticity are ensured by the signatures.

V1.0 Page 17 of 114

Official Document SGP.22 - RSP Technical Specification

The execution of this function by the eUICC will result in the generation of the SCP03t session keys, denoted S-ENC, S-MAC, S-RMAC and initial MAC chaining value, that will be used by the SM-DP+ to protect subsequent TLVs.

2.5.4.2 Description of 'ConfigureISDP' block

This block comprises one TLV for ISD-P creation and configuration.

The TLV is part of the function ES8+.ConfigureISDP and is listed and described in section 5.2.2.2. This TLV SHALL be encrypted and MACed with the SCP03t session keys.

2.5.4.3 Description of 'StoreMetadata' block

This block comprises one or two TLV(s) containing metadata of the Profile.

The TLV(s) are part of the function ES8+.StoreMetadata and are listed and described in section 5.2.2.3. These TLV(s) SHALL be encrypted and MACed with the SCP03t session keys.

2.5.4.4 Description of 'Profile Protection keys' block

The 'Profile Protection keys' block contains the function ES8+.SessionKeysReplace to replace the session S-ENC, S-MAC and S-RMAC keys resulting of the key agreement, by the keys used for protecting the Protected Profile Package, PPK-ENC, PPK-MAC and PPK RMAC.

This function is protected by SCP03t with the S-ENC, S-MAC keys resulting of the key agreement.

This block is optional depending on the mode selected by the SM-DP+ to protect the Profile package (see section 2.5.3).

2.5.5 Segmented Bound Profile Package

The Segmented Bound Profile Package (SBPP) is generated by the LPA, when the LPA is present, to transfer the Bound Profile Package to the eUICC using the local interface ES10b.

The segmentation SHALL be done in blocks of 255 bytes or less according to the structure of the Bound Profile Package, i.e. each TLV of the BPP that is up to 255 bytes is transported in one APDU. Larger TLVs are sent in blocks of 255 bytes for the first blocks and a last block that MAY be shorter.

2.5.6 Profile Installation Report and Profile Installation Receipt

The Profile Installation Report SHALL be created along the process of BPP loading as the concatenation of the individual protected Response messages of each TLV of the BPP.

The Profile Installation Receipt SHALL be created by the eUICC after the execution of the last TLVs of the BPP, or right after the first BPP's TLV executed with error.

Profile Installation Report and Receipt are both returned at the end of processing the BPP.

Until the Profile Download and Installation process is completed, no Profile Installation Report and Receipt are available for the LPA.

V1.0 Page 18 of 114

Official Document SGP.22 - RSP Technical Specification

Both Profile Installation Report and Receipt SHALL be kept by the eUICC until explicitly deleted by the LPA, after successfully delivered to the SM-DP+. Before being deleted Profile Installation Report and Receipt MAY be retrieved at any time by the LPA.

The eUICC SHALL only store the Result of the last Profile Installation. When a new Profile Download and Installation starts, an old Result still stored SHALL be deleted.

2.5.6.1 Profile Installation Report

The Profile Installation Report SHALL be the concatenation of the individual protected Response messages of each TLV of the BPP.

The first individual protected Response message is the one of the ES8+.InitialiseSecureChannel. It is composed of a not encrypted TLV and a signature (with SK.EUICC.ECDSA, as no R-MAC can be provided at that point of time) over this TLV to ensure integrity and authenticity (see section 5.2.2.1).

The subsequent protected Response messages are built according to SGP.02 [2] and extended to tag '87'. The Initial MAC Chaining calculated during the generation of the session keys is used as first MAC chaining value. The MAC chaining method defined in SGP.02 [2] SHALL be applied (i.e. the MAC chaining value of the previous SHALL be used) for subsequent response messages.

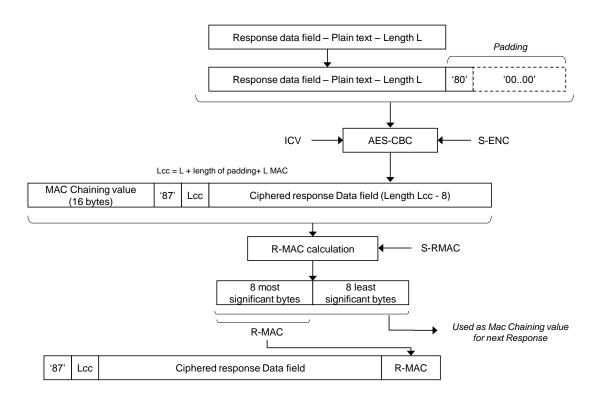


Figure 4: Building of Protected Response messages for BPP's TLV '87'

The Response messages identified by tag '87' SHALL be protected using S-ENC and S-RMAC resulting from the key agreement (performed during execution of the ES8+.InitialiseSecureChannel).

V1.0 Page 19 of 114

No R-MAC SHALL be generated and no protection shall be applied to a Response message when a system error has occurred; in this case only tag "9F47", followed by one of the possible hereunder defined error code byte, shall be included in the Profile Installation Report:

- '01': error in length or structure of command data
- '02': security error

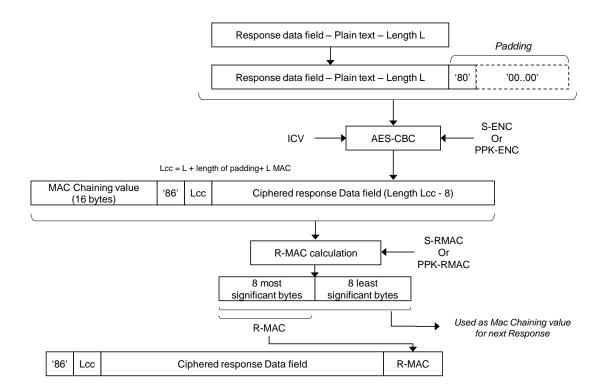


Figure 5: Building of Protected Response messages for BPP's TLV '86'

The Response messages identified by tag '86' SHALL be protected using S-ENC and S-RMAC resulting from the key agreement (performed during execution of the ES8+.InitialiseSecure Channel), or PPK-ENC and PPK-RMAC if BPP was containing an ES8+.SessionKeysReplace command.

No R-MAC SHALL be generated and no protection shall be applied to a Response message when a system error has occurred; in this case only tag "9F46" followed by an error code byte as defined in SGP.02 [2] shall be included in the Profile Installation Report.

R-MAC calculation is a Cipher-based MAC (CMAC) using AES-128 as defined in GlobalPlatform Amendment D [11].

: Profile Installation Report provides an overview of the Profile Installation Report structure for a successful installation:

Tag	Length	Value Description	MOC
'BF23'	Var.	Tag for 'ES8+.InitialiseSecureChannel' function response	М
'5F37'	Var.	eUICC's signature for 'ES8+.InitialiseSecureChannel' function response	М

V1.0 Page 20 of 114

'87'	Var.	Protected Response message (encrypted and with R-MAC) for ES8+.ConfigureISDP function	М
'87'	Var.	Protected Response message (encrypted and with R-MAC) for ES8+.StoreMetadata function	М
'87'	Var.	Protected Response message (encrypted and with R-MAC) for ES8+.ReplaseSessionKeys	0
'86'	Var.	Protected Response message (encrypted and with R-MAC) for Segment b1	М
'86'	Var.	Protected Response message (encrypted and with R-MAC) for Subsequent Segment b2bn	0

Table 3: Profile Installation Report

: Profile Installation Report Failed Device provides an example of Profile Installation Report structure for a failed installation resulting of an error during ES8+. StoreMetadata function execution:

Tag	Length	Value Description	MOC
'BF23'	Var.	Tag for 'ES8+.InitialiseSecureChannel' function response	М
'5F37'	Var.	eUICC's signature for 'ES8+.InitialiseSecureChannel' function response	М
'87'	Var.	Protected Response message (encrypted and with R-MAC) for ES8+.ConfigureISDP function	М
'87'	Var.	Protected Response message (encrypted and with R-MAC) for ES8+.StoreMetadata function	М

Table 4: Profile Installation Report Failed Device

Error! Reference source not found. Provides an example of a Profile Installation Report structure for a failed installation resulting of system error at ES8+. Store Metadata function execution:

Tag	Length	Value Description	MOC
'BF23'	Var.	Tag for 'ES8+.InitialiseSecureChannel' function response	М
'5F37'	Var.	eUICC's signature for 'ES8+.InitialiseSecureChannel' function response	М
'87'	Var.	Protected Response message (encrypted and with R-MAC) for ES8+.ConfigureISDP function	М
'9F47'	Var.	Unprotected error code as defined above.	М

Table 5: Profile Installation Report Failed System

2.5.6.2 Profile Installation Receipt

The Profile Installation Receipt contains the following data:

- Result Code: these two bytes provide the final Profile installation status:
 - '00 00': means "Installation successful"

V1.0 Page 21 of 114

Official Document SGP.22 - RSP Technical Specification

- '00 01': means "Installation successful with Warning" as specified in [5]
- 'XX': Any other value means "Installation failed". The value is the error code that provides further detail on the error.
- Transaction ID: The Transaction Identifier given to the eUICC during the Profile"Download and Installation" procedure (see section 3.1.2).
- SM-DP+ Address: The SM-DP+ address as an FQDN given to the eUICC during the Profile"Download and Installation" procedure (see section 3.1.2).
- SM-DP+ ID (optional): The SM-DP+ identifier given to the eUICC during the Profile Download and Installation" procedure (see section 3.1.2).
- Signature: A signature created by the eUICC ensuring the authenticity and the integrity of the Profile Installation Receipt.
- The : Profile Installation Report described the structure of the Profile Installation Receipt

Tag	Length	Value	alue Description			
'BF27'	Var	Profile	Profile Installation Receipt			
		Tag	Length	Value Description		
		'80'	1-16	Transaction ID	М	
		'81'	2	Result code	М	
		'5F50'	Var	SM-DP+ address	М	
		'06'	1-16	SM-DP+ OID	0	
'5F37'	Var	Specific SK.EUI	EUICC's signature. Computed as described in GlobalPlatform Card Specification Amendment E [12], using the eUICC private key SK.EUICC.ECDSA across the TLV 'BF27' (Profile Installation Receipt)			

Table 6: Profile Installation Report

2.6 Protocol for Profile Protection and eUICC binding

The Profile is protected by security mechanisms which are based on the Secure Channel Protocol 11a as specified by GlobalPlatform in GPCS AmdF [13].

This section describes the differences between SCP11a and the Protocol for Profile Protection. The SM-DP+ plays the role of the OCE (Off Card Entity) specified in [13].

 The mutual authentication defined in SCP11a is modified: Whereas in SCP11a, authentication is achieved by a shared secret calculated from static key pairs being fed into the generation of the session keys, in the Protocol for Profile Protection signatures of each side is used to authenticate to the other side. ECKA certificates are not used for mutual authentication.

NOTE: Using ECDSA signature keys for the authentication during the key establishment allows the same keys also to be used to sign other content, e.g. notifications. Only one certificate per entity is required in this case.

• For the retrieval of the eUICC Certificate, the GET DATA command as specified in section 6.2 of [13] is used.

V1.0 Page 22 of 114

Official Document SGP.22 - RSP Technical Specification

 Ephemeral keys are renamed to one-time keys in this specification, as they MAY live longer and are stored in non-volatile memory. With respect to Forward Secrecy, they serve the same purpose.

- The one-time key pair on the card/eUICC side MAY be generated at an earlier step with the INITIALIZE UPDATE command (see section 5.X). This is required to allow the SM-DP+ to protect the Profile in an offline process.
- The command data of the PERFORM SECURITY OPERATION and the MUTUAL AUTHENTICATE command is sent to the ISD-R encapsulated in TLVs. The ISD-R SHALL not persistently store any SM-DP+ public key (see [13] sections 4.1 and 4.2).
- Establishment of the session keys SHALL use only the shared secret generated from the one-time key pairs.
- The first TLV(s) following the data for key establishment are protected with the session keys generated in the key agreement. MACing and encryption is done as specified for SCP03t in SGP.02 [2] (see NOTE below).
- The data contains the ISD-P configuration data. When this is processed by the eUICC, the ISD-P is created.
- Optionally, the session keys can be replaced by the Profile protection keys. The
 Profile protection keys are themselves secured by the session, Subsequent data is
 exchanged as TLVs as specified for SCP03t in SGP.02 [2] (see NOTE below),
 protected by the Profile protection keys.

NOTE:

This specification only reuses part of SCP03t as specified in SGP.02 [2]. Session key establishment is done via the modified PERFORM SECURITY OPERATION and the MUTUAL AUTHENTICATE commands as specified above. Thus no INITIALIZE UPDATE and EXTERNAL AUTHENTICATE command TLVs are required. Only the MACed and encrypted data TLVs (tag '86') are used in the context of this specification.

3 Procedures

This section specifies the Procedures associated with the Remote SIM Provisioning and Management of the eUICC for consumer Devices.

3.1 Remote Provisioning

3.1.1 Profile Download Initiation (Informative)

Normal Case:

V1.0 Page 23 of 114

Official Document SGP.22 - RSP Technical Specification

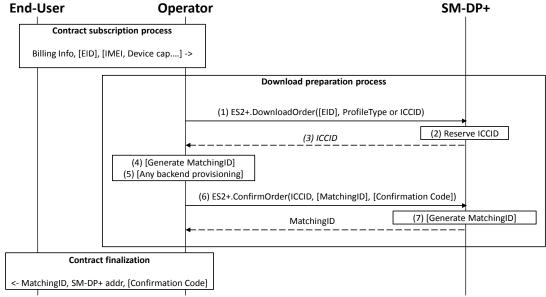


Figure 6: Profile Download Initiation

Start Conditions:

The End User has selected the Operator with which he wants to sign a contract with.

The End User MAY initiate the process:

- From any other Device (e.g. PC)
- Through a Customer Agent of the Operator
- Or any other convenient means provided by the Operator

Procedure:

The download initiation procedure consists of the following sub-processes:

- Contract Subscription process
- Download preparation process
- Contract Finalization

NOTE:

This section describes the case where these sub-process are performed in the described order. In this case, it is most likely that the Download and installation procedure will happen right after. There also are cases where these sub-processes MAY be performed in different order like B -> A -> C or B -> C -> A (e.g. for prepaid Subscription). In these cases the download order requested to SM-DP+ MAY remain pending for a significant amount of time.

3.1.1.1 Contract Subscription process (Informative)

The contract selection process, while being out of scope of this specification, is given as it SHALL happen prior to the Profile download and installation procedure (see section 3.1.2). This process description describes the information exchanged and data that are used as input data for the Profile download and installation procedure.

V1.0 Page 24 of 114

Official Document SGP.22 - RSP Technical Specification

This process can be performed at an Operator's Point of Sale (POS), using the Operator's web portal from a Device not being the one onto which the Profile will be downloaded (e.g. a PC) or from a web browser on the Primary Device, or even using a companion application on the Primary Device. Any other mean defined by the Operator can also be possible as far as it provides a convenient End-user experience and it provides the expected output data required for the execution of the Profile download and installation procedure.

During the execution of the process of contract Subscription, the Operator acquires the necessary information. As part of these data, the EID and IMEI of the target Device MAY be provided, and related Device capabilities MAY be acquired (e.g. based on the TAC information comprised in the IMEI). Acquisition and verification of these capabilities are out of scope of this specification. Additional information such as contract details, user details, payment details and similar are also out of scope of this specification.

If the EID and the IMEI are provided, the Operator can verify if the target Device (both eUICC and Device can be relevant for this verification) is supported, and determine the Profile Type for the target Device and the offer given to the End-user. If no information about the target Device is provided, this preliminary verification cannot be performed and it will be performed during the execution of the Profile download and installation procedure (see section3.1.2). For Additional info please see Annex F on Profile eligibility check.

If EID and IMEI are provided and the Operator cannot provide an appropriate Profile, the process fails and stops at this point.

3.1.1.2 Download preparation process

1. The Operator calls the ES2+.DownloadOrder (see section 5.3.2.1) function of the SM-DP+ with its relevant input data.

'EID' is optional. 'ProfileType' or 'ICCID'. One of the values is required. If ICCID is given, the SM-DP+ SHALL verify that this ICCID is available. If 'ProfileType' is given, the SM-DP+ SHALL pick-up one of the related ICCID in its inventory.

The SM-DP+ MAY optionally verify additional compatibility between the eUICC (if EID is provided) and the requested Profile 11.4.3.2 Type. This verification is out of scope of this specification.

NOTE:

If no EID is given at this stage, the Operator MAY be involved later during the Download and installation procedure to determine the right 'ProfileType'/'ICCID' in case the provided 'ProfileType'/'ICCID' is not compatible with the eUICC identified by the EID once it is acquired by SM-DP+ during Download and installation procedure. See Annex F on Profile eligibility check.

- 2. The SM-DP+ reserves the ICCID for this request. At this stage the SM-DP+ MAY simply pick the related Protected Profile Package in its inventory or generate and protect the Profile corresponding to this ICCID.
- 3. The SM-DP+ returns the acknowledged ICCID (SHALL be the same value as the received one, if any).
- 4. Optionally, the Operator MAY generate a MatchingID (see section 4.1.1)

V1.0 Page 25 of 114

Official Document SGP.22 - RSP Technical Specification

5. At this stage the Operator knows the ICCID selected for this contract Subscription. It MAY perform any relevant operation on its back-end (e.g. provisioning of HLR). If an error occurs during this step, the process fails and stops at this point.

- 6. And (7) The Operator SHALL confirm the download order by calling the ES2+.ConfirmOrder (see section 5.4.2.2) function of the SM-DP+ with its relevant input data. If generated in Step 4, the MatchingID SHALL be included in the input data and then the SM-DP+ SHALL return the acknowledged value that is the same as the received one. Otherwise, the SM-DP+ SHALL generate a MatchingID and return the generated value to the Operator. The ICCID SHALL be associated to the generated MatchingID.
- 7. If it is required for the End User to enter the Confirmation Code to download the Profile, the Confirmation Code SHALL be included in the input data of the ES2+.ConfirmOrder (see section 5.3.2.2) function.

3.1.1.3 Contract Finalization (Informative)

The Operator SHALL provide the End User with the MatchingID, SM-DP+ address, and optional Confirmation Code.

In this version of this specification, the MatchingID and SM-DP+ address are provided via Activation Code as described in section (4.1). If the optional Confirmation Code is to be used, it SHOULD be provided to the End User separately from the Activation Code

3.1.2 Download and Installation

This section describes the Profile download and installation procedure.

```
@startuml
hide footbox
skinparam sequenceMessageAlign center
skinparam sequenceArrowFontSize 11
skinparam noteFontSize 11
skinparam monochrome true
skinparam lifelinestrategy solid
'skinparam shadowing false
participant "<b>SM-DP+" as DP
participant "<b> LPA " as LPA
participant "<b>eUICC" as E
rnote over LPA #FFFFFF : [1] Get SM-DP+ Address, AC Token, [SMDPid] from AC
rnote over LPA #FFFFFF : [2] [Prompt the End User to input Confirmation Code]
LPA -> E : [3] ES10b.GetEUICCChallenge
rnote over E #FFFFFF : [4] ES10b.GeteUICCChallenge
E --> LPA : [5] eUICC Challenge
LPA -> E : [5a] [EUICCInfo]
E --> LPA : [5b] [eUICC_Info1]
LPA -> DP : [6] ES9+.InitiateAuthentication \n (eUICC_Challenge, SVN, Crypto_Info,
SM-DP+ Address)
rnote over DP #FFFFFF
[7]
 Check SM-DP+ Address
- Check Certificate Info
- Generate TransactionID
- Generate DP Challenge
- Generate DP Sign1 {eUICC Challenge,
 DP Challenge, TransactionID, SM-DP+ Address}
endrnote
```

V1.0 Page 26 of 114

Official Document SGP.22 - RSP Technical Specification

```
DP --> LPA: [8] TransactionID, DP Challenge, DP Sign1, CERT.DP.ECDSA,
Cert ToBeUsed
LPA -> E : [9] ES10b.PrepareDownload\n(TransactionID, DP Challenge, DP Sign1,
CERT.DP.ECDSA, \n Cert ToBeUsed, SM-DP+ Address, AC Token, \n[SMDPid], [Hashed
Confirmation Code], Device Info)
rnote over E #FFFFFF
[10]
- Verify CERT.DP.ECDSA
- Verify Sign_DP1 (Authentication of the SM-DP+)
- [Check if SMDPid is the same as
   Subject Identifier in CERT.DP.ECDSA]
- Generate one time ECKA key pair
  (otPK.EUICC.ECKA, otSK.EUICC.ECKA)
- Generate eUICC_Sign1 {TransactionID,
  otPK.EUICC.ECKA, DP_Challenge, SM-DP+ Address,
  AC_Token, [SMDPid], [Hashed Confirmation Code], Device_Info, eUICC_Info2}
endrnote
E --> LPA : [11] otPK.EUICC.ECKA, SM-DP+ Address, AC_Token, \n [SMDPid], [Hashed
Confirmation Code], Device Info, eUICC Info2, \n eUICC Sign1, CERT.EUICC.ECDSA,
CERT.EUM.ECDSA
'rnote over LPA #FFFFFF
'[12] [Generate Hashed Confirmation Code]
'endrnote
LPA -> DP: [12] ES9+.GetBoundProfilePackage \n (TransactionID, otPK.EUICC.ECKA,
SM-DP+ Address, AC_Token, \n [SMDPid], [Hashed Confirmation Code], Device_Info,
eUICC Info2, \n eUICC Sign1, CERT.EUICC.ECDSA, CERT.EUM.ECDSA)
rnote over DP #FFFFFF
[13]
- Verify CERT.EUM.ECDSA
- Verify CERT.EUICC.ECDSA
- Verify eUICC Sign1
- Verify AC Token
-Conditional: Verify Hashed Confirmation Code
- Eligibility Check using Device_Info, eUICC_Info2
- Generate one time ECKA key pair
   (otPK.DP.ECKA, otSK.DP.ECKA)
- Generate Session Keys
- Generate DP Sign2
   {CRT, otPK.DP.ECKA, otPK.EUICC.ECKA}
- Generate Bound Profile Package
   (including CRT, otPK.DP.ECKA, DP Sign2)
endrnote
DP --> LPA : [14] Bound Profile Package
LPA -> E : [15] ES10b.LoadBoundProfilePackage x N\n(ES8+.InitialiseSecureChannel)
rnote over E #FFFFFF
[16]
- Verify DP Sign2
- Generate Session Keys
E --> LPA : Response APDU x N
LPA -> E : [17] ES10b.LoadBoundProfilePackage x N\n(ES8+.ConfigureISDP)
E --> LPA : Response APDU x N
LPA -> E : [18] ES10b.LoadBoundProfilePackage x N\n(ES8+.StoreMetadata)
E --> LPA : Response APDU x N
LPA -> E : [19] [ES10b.LoadBoundProfilePackage x N]\n(ES8+.ReplaceSessionKey)
E --> LPA : [Response APDU x N]
LPA -> E : [20] ES10b.LoadBoundProfilePackage x N\n(ES8+.LoadProfileElements)
E --> LPA : Response APDU x N \n(Report, Receipt)
```

V1.0 Page 27 of 114

Official Document SGP.22 - RSP Technical Specification

```
LPA -> DP: [21] ES9+.HandleProfileInstallationResult(Result)
DP --> LPA: OK
rnote over DP #FFFFFF
[21.a] SM_DP+ notify the Operator using
ES2+.HandleProfileInstallationResult
(Eid, iccid, profileType, completionTimestamp,
resultCode, operationStatus)
endrnote

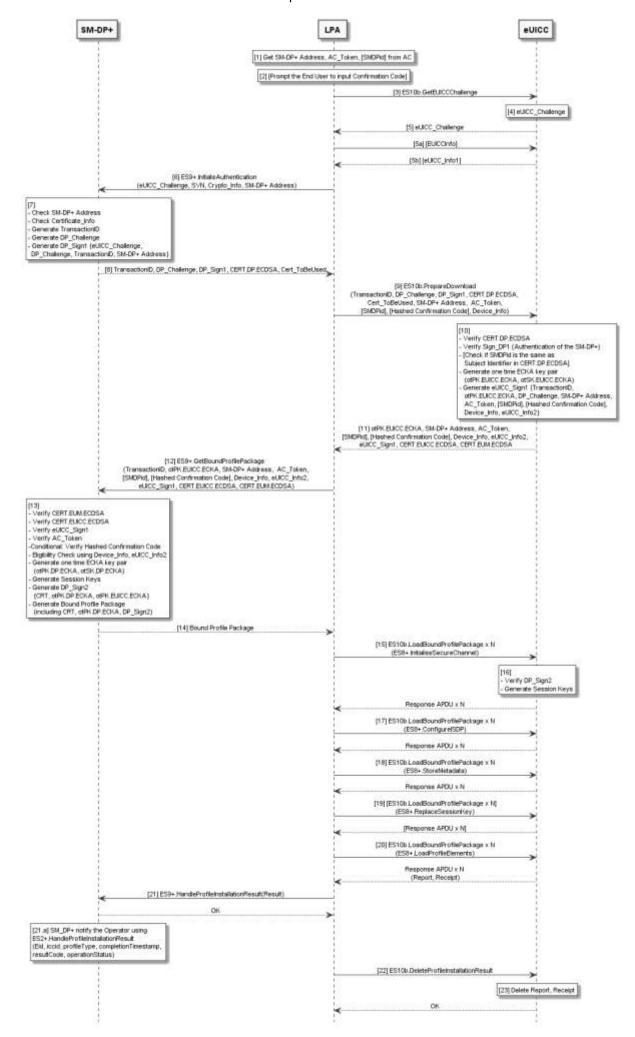
LPA -> E: [22] ES10b.DeleteProfileInstallationResult

rnote over E #FFFFFF
[23] Delete Report, Receipt
endrnote

E --> LPA: OK

@enduml
```

V1.0 Page 28 of 114



GSM Association Non-confidential Official Document SGP.22 - RSP Technical Specification

Figure 7: Download and Installation Procedure

Start Conditions:

The SM-DP+ is provisioned with its certificate (CERT.DP.ECDSA), its private key (SK.DP.ECDSA), the CI Certificate (CERT.CI.ECDSA), its TLS Certificate (CERT.DP.TLS) and its TLS Private Key (SK.DP.TLS).

The eUICC is provisioned with its certificate (CERT.EUICC.ECDSA), its private key (SK.EUICC.ECDSA), the EUM Certificate (CERT.EUM.ECDSA) and the CI Public Key (PK.CI.ECDSA).

NOTE: The certificate format MAY be GP or X.509.

The End User has an Activation Code that is coded as described in the section 2.X.

The End User explicitly selects the menu in the LPA for entering the Activation Code.

The End User enters the Activation Code to the LPA by QR code scanning or manual typing.

Procedure:

this information.

- The LPA parses the Activation Code and finds the SM-DP+ address, AC_Token, and optional SMDPid. If the format of the Activation Code is invalid, the procedure SHALL be stopped with an error message to the End User.
- 2. If the Confirmation Flag in the AC_Token indicates "Confirmation Code required", the LPA SHALL prompt the End User to enter the Confirmation Code which was provided by the Operator.
- 3. The LPA requests eUICC_Challenge from the eUICC by calling the "ES10b. GetEUICCChallenge" function (see section 5.2.3.3).
- 4. The eUICC SHALL generate eUICC_Challenge which SHALL be signed later by the SM-DP+ for SM-DP+ authentication by the eUICC. Optionally, the LPA MAY request eUICC Information from eUICC by calling the "ES10b.GetEUICCInfo" function. This is required if the LPA hasn't already retrieved
- 5. The eUICC returns to the LPA the eUICC_Challenge.
- The LPA establishes an HTTPS connection then calls the "ES9+.InitiateAuthentication" function (see section 5.4.3.1) its input data including the eUICC_Challenge, SVN, Crypto_Info, and SM-DP+ Address. SVN and Crypto_Info are taken from eUICC Information.
- 7. The SM-DP+ checks if the SM-DP+ Address sent by the LPA is valid. If the SM-DP+ Address is not valid, the SM-DP+ SHALL return an error status and the procedure SHALL be stopped.

Then, the SM-DP+ checks the Certificate_Info and then determines its Certificate Format and Key Parameter Reference Value which SHOULD be used for this Profile download and installation transaction. If the SM-DP+ determines that it doesn't support the Certificate_Info delivered by the eUICC, it SHALL return an error status and the procedure SHALL be stopped.

Then, the SM-DP+ SHALL perform the following:

V1.0 Page 30 of 114

Official Document SGP.22 - RSP Technical Specification

- Generate a TransactionID which is used to uniquely identify the Profile download and installation transaction and to correlate the multiple ES9+ request messages that belong to the same transaction.
- Generate a DP_Challenge which SHALL be signed later by the eUICC for the eUICC authentication.
- Generate a DP_Sign1 across the eUICC_Challenge, DP_Challenge, TransactionID, and SM-DP+ Address using the SK.DP.ECDSA.
- 8. The SM-DP+ sends the TransactionID, DP_Challenge, DP_Sign1, CERT.DP.ECDSA, and the Cert ToBeUsed to the LPA.
 - The Cert_ToBeUsed indicates to the eUICC which Certificate Format and Key Parameter Reference Value of the eUICC SHALL be used.
- The LPA calls "ES10b.PrepareDownload" function with input data including the TransactionID, DP_Challenge, DP_Sign1, CERT.DP.ECDSA, Cert_ToBeUsed, SM-DP+ Address obtained from the Activation Code, AC_Token, SMDPid (if included in the Activation Code), Hashed Confirmation Code (if indicated in the AC_Token), Device_Info.
 - If the Confirmation Code parameter in the AC_Token indicated "Confirmation Code Required", the LPA calculates the Hashed Confirmation Code as follows:
 - Hashed Confirmation Code = SHA256 (SHA256 (Confirmation Code) | DP_Challenge), where '|' means concatenation of data and the Confirmation Code is the string entered by the End User in the step 2.
- 10. The eUICC SHALL verify the CERT.DP.ECDSA using PK.CI.ECDSA. When verifying the CERT.DP.ECDSA, the eUICC SHALL also check the following:
- Whether the format of the CERT.DP.ECDSA is one of its Supported DP+ Certificate Format(s)
- Whether the Key Parameter Reference Value contained in the CERT.DP.ECDSA is one of its Supported Key Parameter Reference Value for signature verification Then the eUICC SHALL verify the Sign_DP1.
 - If any of the verifications fail, the eUICC SHALL return a relevant error status and the procedure SHALL be stopped.
 - If all the verifications succeed, the SM-DP+ is authenticated by the eUICC. If the SMDPid is provided by the LPA, the eUICC SHALL verify that the Subject Identifier in the CERT.DP.ECDSA is the same as the SMDPid sent by the LPA. If there is a mismatch, the eUICC SHALL return an error status and the procedure SHALL be stopped.

Then, the eUICC SHALL perform the following:

- Generate a one time ECKA key pair (otPK.EUICC.ECKA, otSK.EUICC.ECKA)
- Generate the eUICC_Sign1 across the TransactionID, otPK.EUICC.ECKA,
 DP_Challenge, SM-DP+ Address, AC_Token, SMDPid (if included in the Activation
 Code), Hashed Confirmation Code (if indicated in the AC_Token), Device_Info, and
 eUICC_Info using SK.EUICC.ECDSA. When generating the eUICC_Sign1, the
 eUICC SHALL use the Key Parameter Reference Value indicated in the
 Cert_ToBeUsed.

V1.0 Page 31 of 114

Official Document SGP.22 - RSP Technical Specification

11. The eUICC SHALL return the otPK.EUICC.ECKA, SM-DP+ Address, AC_Token, SMDPid (if included in the Activation Code), Hashed Confirmation Code (if indicated in the AC_Token), Device_Info, eUICC_Info, eUICC_Sign1, CERT.EUICC.ECDSA, and CERT.EUM.ECDSA to the LPA. The Format of the CERT.EUICC.ECDSA and CERT.EUM.ECDSA SHALL be the same as the Certificate Format indicated in the Cert ToBeUsed.

- 12. The LPA calls the "ES9+.GetBoundProfilePackage" function with input data including the TransactionID, otPK.EUICC.ECKA, SM-DP+ Address, AC_Token, SMDPid (if included in the Activation Code), Hashed Confirmation Code (if indicated in the AC_Token), Device_Info, eUICC_Info, eUICC_Sign1, CERT.EUICC.ECDSA, and the CERT.EUM.ECDSA.
- 13. When the SM-DP+ receives the "ES9+.GetBoundProfilePackage" function call, it correlates it with the "ES9+.InitiateAuthentication" function processed in the step 7, by verifying the TransactionID match.

The SM-DP+ SHALL verify the CERT.EUM.ECDSA using PK.CI.ECDSA. Then the SM-DP+ SHALL verify the CERT.EUICC.ECDSA using the PK.EUM.ECDSA contained in the CERT.EUM.ECDSA. Then the SM-DP+ SHALL verify the eUICC_Sign1 using the PK.EUICC.ECDSA contained in the CERT.EUICC.ECDSA. Then, the SM-DP+ SHALL verify that the eSVN included in the eUICC_Info is the same as the eSVN which was delivered in the step 6.

Next, the SM-DP+ performs the following checks:

- The SM-DP+ SHALL check if there is a related pending Profile download order for the MatchingID provided. If not, the request is rejected.
- Next, if this order is already linked to an EID, the SM-DP+ SHALL also check that the EID matches. If the EID does not match, the request is rejected.
- If this order is not linked to an EID, no further checks are required.
- Then the SM-DP+ identifies the Profile to be downloaded, which is associated with the pending order.

Then, if the SM-DP+ determines that the Confirmation Code verification is required, it SHALL verify that the Hashed Confirmation Code was received as an input parameter in the "ES9+.GetBoundProfilePackage" function call and compare the received Hashed Confirmation Code and the Hashed Confirmation Code calculated by the SM-DP+.

NOTE: The SM-DP+ SHALL protect against excessive incorrect entries of the Confirmation Code.

If any verification fails, the SM-DP+ SHALL return an error status to the LPA and the procedure SHALL be stopped.

If all the verifications succeed, the SM-DP+ performs appropriate eligibility checks, based on the Device_Info and eUICC_Info. See Annex F for more information on Eligibility checks.

If the eligibility check fails, the SM-DP+ SHALL return an error status to the LPA and the procedure SHALL be stopped.

If the eligibility check succeeds, the SM-DP+ SHALL perform the following:

- Generate a one time ECKA key pair (otPK.DP.ECKA, otSK.DP.ECKA)
- Generate Session Keys using the CRT, otPK.eUCC.ECKA, and otSK.DP.ECKA

V1.0 Page 32 of 114

Official Document SGP.22 - RSP Technical Specification

- Generate DP_Sign2 across the CRT, otPK.DP.ECKA and otPK.EUICC.ECKA using the SK.DP.ECDSA
- Optionally, secures the Profile Protection Keys (PPK)
- Prepare the Bound Profile Package according to the description given in section 2.4.
- 14. The SM-DP+ responds back to the LPA with the Bound Profile Package.
- 15. The LPA SHALL transfer the "ES8+.InitialiseSecureChannel" function call included in the Bound Profile Package to the eUICC by repeatedly calling the "ES10b.LoadBoundProfilePackage" function. The input data of the "ES8+.InitialiseSecureChannel" function includes the CRT, otPK.DP.ECKA, and DP_Sign2.
- 16. The eUICC SHALL verify the DP_Sign2 with the PK.DP.ECDSA. If the verification succeeds, the eUICC SHALL generate Session Keys using the input data received in step 16.
- 17. The LPA SHALL transfer the "ES8+.ConfigureISDP" function call included in the Bound Profile Package to the eUICC by repeatedly calling the "ES10b.LoadBoundProfilePackage" function.
- 18. The LPA SHALL transfer the "ES8+.StoreMetadata" function call included in the Bound Profile Package to the eUICC by repeatedly calling the "ES10b.LoadBoundProfilePackage" function.
- 19. If the Profile Protection Keys (PPK) were included in the Bound Profile Package received in the step 15, the LPA SHALL transfer the "ES8+.ReplaceSessionKey" function call to the eUICC by repeatedly calling the "ES10b.LoadBoundProfilePackage" function. The input data of the "ES8+.ReplaceSessionKey" function includes the PPK. Once the eUICC receives "ES8+.ReplaceSessionKey" function call, it SHALL decrypt the Profile Protection Keys and replace the current SCP03t Session Keys with the decrypted Profile Protection Keys.
- 20. The LPA SHALL transfer the Profile Elements included in the "ES8+.LoadProfileElements" function call to the eUICC by repeatedly calling the "ES10b.LoadBoundProfilePackage" function.
 - If all the Profile Elements are successfully processed and installed, with or without any warning, the last response of the "ES10b.LoadBoundProfilePackage" function SHALL deliver the Report and the Receipt (that contains a ResultCode indicating final success indication, the TransactionID, SM-DP+ Address, and the eUICC_Sign2 which is generated across the ResultCode, TransactionID, and SM-DP+ Address using SK.EUICC.ECDSA).
 - Otherwise, during the transfer and processing of the Profile Elements, if a fatal error occurs, the eUICC SHALL stop the procedure and SHALL report to the LPA with a response of the "ES10b.LoadBoundProfilePackage" function including the Report and Receipt.
 - Before delivering the Report and the Receipt to the LPA, the eUICC SHALL store them in its non-volatile memory.
- 21. The LPA calls the "ES9+.HandleProfileInstallationResult" function with input data including the Report and Receipt which were given by the eUICC in the step 20. Optional:(The SM-DP+ call the "ES2+.HandleProfileInstallationResult" with input data including Eid, iccid, ProfileType, completionTimestamp, resultCode and operationStatus.

V1.0 Page 33 of 114

Official Document SGP.22 - RSP Technical Specification

22. If the LPA receives an Acknowledge message from the SM-DP+ in the step 21, then the LPA SHALL call "ES10b.DeleteProfileInstallationResult".

23. The eUICC SHALL delete the Report and Receipt from its non-volatile memory.

3.1.3 Limitation for Profile Installation

This Limitation is for Phase 1 ONLY.

The number of Profiles installed on an eUICC SHALL be restricted to 1.

If there is a Profile already installed in the eUICC and if the LPA initiates a download operation then eUICC SHALL reject the operation.

3.1.4 Error Handling Within the Profile Download Procedure

The Profile download and installation procedure comprises a sequence of operations between the SM-DP+, the LPA, and the eUICC over a period of time. In addition to errors reported by ES9+ and ES10b functions, other conditions may impact the successful execution of this procedure. The LPA SHOULD indicate such failures to the user; however, the specific presentation of these errors is out of the scope of this document.

The LPA SHOULD NOT initiate a new Profile download and installation procedure while there is an active download session. However, in the event that this does occur, the eUICC SHALL discard its session state (including any downloaded metadata, Profile contents, and Profile Installation Report) when a new session is started with ES10b.GetEUICCChallenge.

If an eUICC memory reset is initiated during a Profile download, the download will be terminated.

The Profile download and installation procedure may fail because of a communications failure between the LPA and the SM-DP+. The LPA MAY retry for a period of time. The LPA SHALL reset its own Profile download session state when all retry attempts have failed.

The Profile download and installation procedure could fail while the LPA is sending BPP TLVs to the eUICC using ES10b.LoadBoundProfilePackage for reasons other than an error status reported by the eUICC. Examples of such failures during the download process include:

- In the case of a removable eUICC card, the End User could remove the card.
- The End User could switch off the power or remove the battery.
- A software fault could cause a crash of the LPA, host Device, and/or baseband processor.

The LPA SHOULD provide an appropriate error indication to the End User when possible (e.g., when power is restored). The specific presentation of such an error notification is out of scope of this document.

V1.0 Page 34 of 114

3.2 Local Profile Management

3.2.1 Enable Profile

Normal Case:

This procedure is used to enable a Profile already downloaded and installed on an eUICC. The procedure is initiated by the End-user using the LUI of the LPA. It SHOULD be noted that in contrast to remote controlled use-cases as defined in SGP.02 [2] no post processing such as fall-back and server notifications are required as this control scheme is given to the end-user: when LPA exists, eUICC SHALL ignore fall-back attribute setting

NOTE: This sequence illustrates the enablement of a Profile with a single call of the "ES10c.EnableProfile" function as an example. Another way to achieve the same result would be for the LUI to call first the "ES10c.DisableProfile" function and then the "ES10c.EnableProfile". That's a matter of implementation choice from the LUI provider.

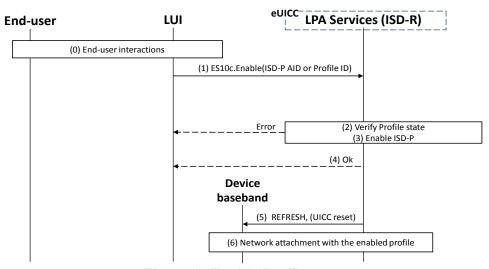


Figure 8: Enable Profile

Start Conditions:

- The LPA is authenticated to the eUICC as legitimate for performing Local Profile Management.
- End User Intent is verified as defined in SGP.21 [4] Simple Confirmation.

Procedure:

- The End-user is presented a user interface that displays the list of installed Profiles, with their current states (Enabled or Disabled), within the eUICC as described in "List Profiles" procedure (see section 3.2.4) The End User selects the Profile to be enabled.
- 1. LPA SHALL call the "ES10c.EnableProfile" (see section 5.2.4.2 function of the ISD-R with its relevant input data.
- ISD-R SHALL verify the state of the target Profile. If the target Profile is not in Disabled state, ISD-R SHALL return a response indicating a failure, and the procedure SHALL end.

V1.0 Page 35 of 114

Official Document SGP.22 - RSP Technical Specification

3. The ISD-R SHALL disable the currently Enabled Profile (if any) and then enable the targeted Profile. This SHALL be processed as an atomic operation by the eUICC. In case of any error, the eUICC SHALL recover the previous Profile state, ISD-R SHALL return a response indicating a failure, and the procedure SHALL end.

4. The ISD-R SHALL return a response indicating result OK back to the LUI.

NOTE:

At this stage only the state of the ISD-P(s) is (are) changed. The change will be effective only when the Device will have taken into account this change of Enabled Profile (any Device cache refreshing, network attachment with the new Enabled Profile...) triggered by the execution of the REFRESH command.

5. The ISD-R SHALL send a REFRESH proactive command to trigger the execution of a network attach procedure with the newly Enabled Profile.

NOTE: This specification defines an additional REFRESH mode for the specific

case of eUICC called "Profile changed" mode.

NOTE: In case of any error after this step, indicating that the currently Enabled

Profile cannot provide connectivity, there SHALL not be any fall-back to the

previously Enabled Profile. This action SHALL remain under the

responsibility of the End-user.

3.2.2 Disable Profile

Normal Case:

This procedure is used to disable an Enabled Profile already downloaded and installed on an eUICC. The procedure is initiated by the End-user using the LUI of the LPA. It SHOULD be noted that in contrast to remote controlled use-cases as defined in [2] no post processing such as fall-back and server notifications are required as this control scheme is given to the end-user.

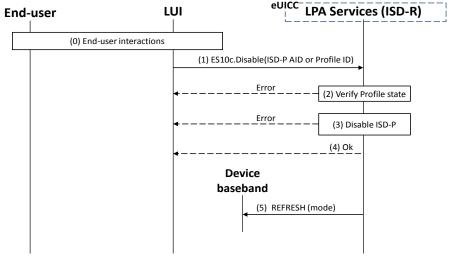


Figure 9: Disable Profile

V1.0 Page 36 of 114

Start Conditions:

- The LPA is authenticated to the eUICC as legitimate for performing Local Profile Management.
- End User Intent is verified as defined in SGP.21 [4] Simple Confirmation

Procedure:

- 0. The End-user is presented a user interface that displays the list of installed Profiles, with their current states (Enabled or Disabled), within the eUICC as described in "List Profiles" procedure (see section 3.2.4) The End User selects the Profile to be Disabled.
 (1) LPA SHALL call the "ES10c.DisableProfile" (see section 5.2.4.3) function of the ISD-R with its relevant input data.
- 1. ISD-R SHALL verify the state of the target Profile. If the target Profile is not in Enabled state, ISD-R SHALL return a response indicating a failure, and the procedure SHALL end.
- 2. The ISD-R SHALL disable the currently Enabled Profile.
- 3. The ISD-R SHALL return a response indicating result OK back to the LUI.
- 4. The ISD-R SHALL send a REFRESH proactive command to instruct the Device of the change of the Enabled Profile (see section 3.2.1).

3.2.3 Delete Profile

This procedure is used to delete a Profile already downloaded and installed on an eUICC. The procedure is initiated by the End-user using the LUI of the LPA.

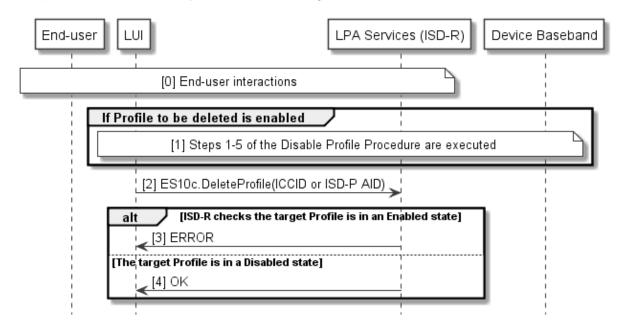


Figure 10: Delete Profile

Start Conditions:

- The LPA is authenticated to the eUICC as legitimate for performing Local Profile Management.
- End User Intent is verified as defined in SGP.21 [4] Authenticated Confirmation

V1.0 Page 37 of 114

Procedure:

- 0. The End-user is presented a user interface that displays the list of installed Profiles, with their current states (Enabled or Disabled), within the eUICC as described in "List Profiles" procedure (see section 3.2.4Error! Reference source not found.) The End User selects the Profile to be deleted and acknowledges the consequences.
- 1. If the identified Profile to be deleted is Enabled then steps 1-5 of the disable profile procedure SHALL be executed as defined in section of (3.2.2)
- 2. The LPA SHALL call the ES10c.DeleteProfile function of the ISD-R with its relevant input data.
- ISD-R SHALL verify the state of the target Profile. If the target Profile is in an Enabled state, ISD-R SHALL return a response indicating a failure, and the procedure SHALL end.
- 4. The ISD-R SHALL return a response indicating result OK back to the LPA.

3.2.4 List Profiles

This procedure is used by the LPA to list the Profiles and their current state pre-installed or previously downloaded and installed on an eUICC in human readable format. The procedure is initiated by the LPA either implicitly (e.g. at 1st Device boot up) or explicitly (e.g. through LUI user interface options).

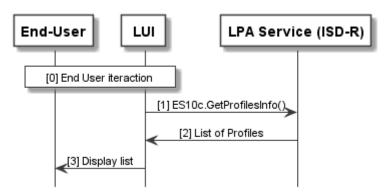


Figure 11: List Profile

Start Conditions:

- The LPA is authenticated to the eUICC as legitimate for performing Local Profile Management.
- End User Intent is verified as defined in SGP.21 [4] Simple Confirmation

Procedure:

- The LPA is started on the Device. The user MAY be presented with the user interface options
- 1. Either as part of the LPA launch procedure or through explicit user menu selection, the LPA SHALL call ES10c.GetProfilesInfo to request the list of Profiles from the LPA Services.
- 2. The eUICC SHALL return with data that contains Profile metadata and status of the Profile(s) as defined in section (5.2.4.1)

V1.0 Page 38 of 114

Official Document SGP.22 - RSP Technical Specification

3. The LPA SHALL display the list of installed Profiles along with their current states (Enabled or Disabled) to the End User in human readable format. If there are no Profiles installed on the eUICC, then the Profile list on LPA SHALL remain empty.

End Conditions:

Any Profile information presented to the user SHALL always be in human readable format.

3.2.5 Add Profile

This procedure will allow the End User to add a single Profile. This procedure will not enable the downloaded Profile, nor disable an Enabled Profile. Network connectivity is assumed. The download can be initiated by the input of an Activation Code.

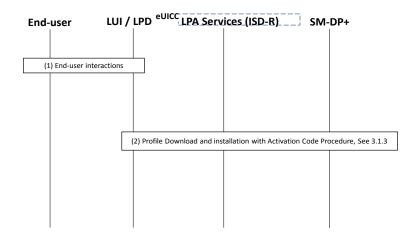


Figure 12: Add Profile

Start conditions:

- The LPA is authenticated to the eUICC as legitimate for performing Local Profile Management.
- The Download of a new Profile is allowed on the eUICC.
- End User Intent is verified as defined in SGP.21 [4] Authenticated Confirmation

Procedure:

- 1. The End User initiates the Add Profile operation through explicit user menu selection within the LUI and the input of the Activation Code.
- 2. A Profile is downloaded via the Profile Download and Installation Procedure with Activation Code as defined in (4.1).

End conditions:

- 1. The Profile has been installed on the End User's Device.
- 2. The Profile Metadata within the eUICC is updated with the Profile Metadata from the Installed Profile.

V1.0 Page 39 of 114

GSM Association Non-confidential Official Document SGP.22 - RSP Technical Specification

3.2.6 Add/Update Profile Nickname

This procedure is used to add or change a nickname to a Profile already downloaded and installed on an eUICC. The procedure is initiated by the End-user using the LUI of the LPA.

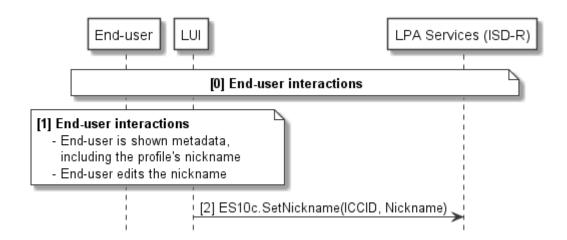


Figure 13: Add/Update Profile Nickname

Start Conditions:

- The LPA is authenticated to the eUICC as legitimate for performing Local Profile Management.
- End User Intent is verified as defined in SGP.21 [4] Simple Confirmation.

Procedure:

- 0. The End-user is presented a user interface that displays the list of installed Profiles, with their current states (Enabled or Disabled), within the eUICC as described in "List Profiles" procedure (see section 3.2.4) The End User selects the Profile to be modified.
- 1. Through the LUI, the End-user:
- 2. Is shown the relevant metadata, including the associated nickname (if any), along with the Profile status.
- 3. Edits the Nickname.
- 4. The LUI calls the function "ES10c.SetNickname" with the relevant ICCID and edited Nickname.

End Conditions:

The new Nickname is stored in the metadata of the relevant Profile.

3.3 Local eUICC Management

3.3.1 Retrieve EID

The EID SHALL be made available for the End User on the user interface by the LPA. The EID is retrieved by the LPA over the ES10c interface using the function ES10c.GetEID as described in section (5.2.4.6).

V1.0 Page 40 of 114

Official Document SGP.22 - RSP Technical Specification

3.3.2 eUICC Memory Reset

This procedure is used to delete all the Profiles and their associated Profile Metadata stored on the eUICC regardless of their status. The procedure is initiated by the End User using the LUI of the LPA.

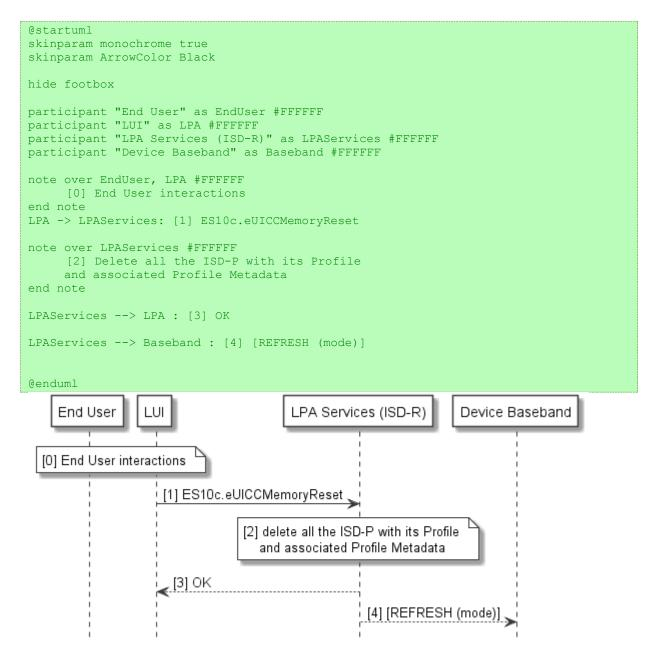


Figure 14: eUICC Memory Reset

Start Conditions:

- The LPA is authenticated to the eUICC as legitimate for performing Local Profile Management.
- End User Intent is verified as defined in SGP.21 [4] Authenticated Confirmation.

Procedure:

V1.0 Page 41 of 114

Official Document SGP.22 - RSP Technical Specification

0. The End User initiates the eUICC Memory Reset and acknowledges the consequences.

- 1. The LPA SHALL call the "ES10c.eUICCMemoryReset" function of the ISD-R with its relevant input data.
- 2. The ISD-R SHALL delete all the ISD-Ps with their Profiles and their associated data and Profile Metadata.
- 3. The ISD-R SHALL return a response indicating result OK back to the LUI.
- 4. If there was an Enabled Profile, the ISD-R SHALL send a REFRESH proactive command to instruct the Device.

End conditions:

The Profiles and their associated Profile Metadata are deleted from the eUICC.

3.4 Device and eUICC initialisation

3.4.1 eUICC initialisation

The eUICC SHALL indicate its support of eUICC functionality in ATR Global Interface byte as defined in ETSI TS 102 221 [6]. If the indication is received by the LPA, the LPA MAY obtain additional eUICC information, such as SVN.

The eUICC initialisation SHALL follow the procedure as defined in ETSI TS 102 221 [6]. If the eUICC contains an Enabled Profile, the eUICC initialisation procedure SHALL be complete.

3.4.2 RSP Terminal Services

The Device SHALL report its support of LPA functions using the Terminal Capability command data defined in ETSI TS 102 221 [6].

Within the Terminal Capability template (tag 'A9'), the tag '83' is used for indicating the Device's support for eUICC related functions.

The LPA support is indicated in the first byte within the TLV object under tag '83':

b8	b7	b6	b 5	b4	b3	b2	b1	Meaning
-	-	-	-	-	-	- 1 Local User Interface (LUI) for eUICC supported		
-	-	-	-	-	-	-	0 Local User Interface (LUI) for eUICC not supported	
-	-	-	-	-	-	1	- Local Profile Download (LPD) for eUICC supported	
-	-	-	-	-	-	0	-	Local Profile Download (LPD) for eUICC not supported
х	х	х	х	х	х	-	-	RFU

Table 7: RSP Terminal Services objects

Subsequent bytes are RFU.

3.4.3 eUICC file structure

If there is no Enabled Profile on the eUICC, the eUICC SHALL ensure a default file system is available to the Device. This file system SHALL contain at least the MF and MAY contain the MF-level EFs shown below.

V1.0 Page 42 of 114

GSM Association Non-confidential Official Document SGP.22 - RSP Technical Specification

- EFENV-CLASSES
- EFUMPC

These 2 files SHALL never be present in any Profile.

When a Profile is enabled, the eUICC SHALL present a file system comprising the Profile file system and the EFs listed above if existing.

4 Data Elements

4.1 Activation Code

The Activation Code SHALL be coded to be the concatenation of the following strings listed in the following table:

Name	MOC	Description
AC_Format	М	Format of the Activation Code. SHALL be set to "1" for this Format of the Activation Code and any subsequent backward compatible Format.
Delimiter	М	SHALL be set to "\$"
	М	FQDN (Fully Qualified Domain Name) of the SM-DP+
SM-DP+ Address		(e.g., smdp.gsma.com) restricted to the Alphanumeric mode character set defined in table 5 of ISO/IEC 18004 [15]
Delimiter	М	SHALL be set to "\$"
AC_Token	М	MatchingID as described in section (4.1.1)
Delimiter	С	SHALL be present and set to "\$" if any of the following optional parameters is present.
SMDPid	0	Subject Identifier of the SM-DP+ certificate
Delimiter	С	SHALL be present and set to "\$" if any of the following optional parameters is present.
Confirmation Code Required Flag	0	SHALL be present and set to "1" if Confirmation Code is required; else it SHALL be absent.

Table 8: Activation Code Structure

The maximum length of the Activation Code SHALL be 255 characters, but in practise it is recommended to consider the user experience when choosing the length.

A Phase 1 Device SHALL ignore a delimiter and any further parameters beyond the "Confirmation Code Required Flag".

If a Phase 1 Device encounters a AC_Format other than "1" the Activation Code SHALL be treated as invalid.

Examples of the Activation Code are as follows:

1\$SMDP.GSMA.COM \$04386-AGYFT-A74Y8-3F815
 (if SMDPid and Confirmation Code required flag are not present)

V1.0 Page 43 of 114

Official Document SGP.22 - RSP Technical Specification

- 1\$ SMDP.GSMA.COM \$04386-AGYFT-A74Y8-3F815\$\$1
 (if SMDPid is not present and Confirmation Code required flag is present)
- 1\$ SMDP.GSMA.COM \$04386-AGYFT-A74Y8-3F815\$1.3.6.1.4.1.31746\$1 (if SMDPid Confirmation Code required flag are present)
- 1\$ SMDP.GSMA.COM \$04386-AGYFT-A74Y8-3F815\$1.3.6.1.4.1.31746
 (If SMDPid is present and Confirmation Code required flag is not present)
- 1\$ SMDP.GSMA.COM \$\$1.3.6.1.4.1.31746
 (If SMDPid is present, Activation token is left blank and Confirmation Code required flag is not present)

When entered manually, the Activation Code SHALL be used as defined above.

When provided in a QR code according to ISO/IEC 18004 [15], the Activation Code SHALL be prefixed with "LPA:"

4.1.1 Matching ID

The MatchingID is a mandatory information (but MAY be zero-length) that SHALL be set-up between the Operator and the SM-DP, to identify the context of a specific management order given to the SM-DP+. The MatchingID is generated during the Download Initiation procedure, (see section 3.1.2).

The MatchingID is equivalent to the "Activation Code Token" as defined is SGP.21 [4].

The format and content of the MatchingID is subject to the following constraints:

It SHALL be a unique context identifier in the perimeter of the Operator and the SM-DP+ to:

- Match a download order initiated by the Operator with a Profile Download request coming from an LPD.
- As a protection for the SM-DP+: SM-DP+ SHALL only process requests containing a MatchingID known to the SM-DP+ (and therefore inherently valid).

It SHALL consist only of upper case alphanumeric characters (0-9, A-Z) and the "-"in any combination.

NOTE: This selection allows more compact alphanumeric QR code encoding and is expected to be supported for manual entry.

4.2 Device Information

During the Profile Download and Installation procedure, any Device Information provided by the LPA to the eUICC SHALL be signed by the eUICC, and then provided by the eUICC to the SM-DP+ for the purpose of Device eligibility check. The SM-DP+/Operator is free to use or ignore this information at their discretion.

Device Information includes:

- Device type allocation code: TAC
- Device capabilities: The Device SHALL set all the capabilities it supports
 - Supported radio access technologies, including release.

V1.0 Page 44 of 114

Official Document SGP.22 - RSP Technical Specification

 Contactless: support of the SWP and HCI interfaces as well as the associated APIs

Device Information

DeviceInfo is coded using ASN.1 DER as following:

```
DeviceInfo ::= SEQUENCE {
   tac Octet8,
   deviceCapabilities DeviceCapabilities
}

DeviceCapabilities ::= SEQUENCE { -- Highest supported release for each definition
   -- The device SHALL set all the capabilities it supports
   gsmSupportedRelease Octet1 OPTIONAL,
   utranSupportedRelease Octet1 OPTIONAL,
   cdma2000onexSupportedRelease Octet1 OPTIONAL,
   cdma2000hrpdSupportedRelease Octet1 OPTIONAL,
   cdma2000ehrpdSupportedRelease Octet1 OPTIONAL
   eutranSupportedRelease Octet1 OPTIONAL,
   contactlessSupportedRelease Octet1 OPTIONAL
}
```

4.3 eUICC Information

During Profile the Download and installation procedure, eUICC information needs to be provided to the LPA and forwarded to SM-DP+. eUICC information SHALL be generated by the eUICC and is intended to be signed:

- EID prefix: First 9 bytes of EID as defined in SGP.02 [2].
- Profile Package Version: Indicates the highest version number of the "SIMalliance eUICC Profile Package: Interoperable Format Technical Specification" [5] supported by the eUICC.
- SVN: Indicates the highest Specification Version Number of the "SGP.22 Remote Provisioning Architecture for Embedded UICC Technical Specification for consumer Devices" supported by the eUICC [4].
- Firmware version: indicates the current version information of the eUICC's platform and the OS, defined as for the EID [2]. This value is issuer specific.
- Available amount of Non-volatile memory: Indicates the current total available memory (whatever the underlying technology, flash or eeprom) for Profile download and installation. The value is expressed in Bytes.
- eUICC capabilities: Contains the capabilities supported by the eUICC.
- Supported curves for signature creation.
- Supported curves for signature verification.

The following is the definition of the eUICCInfo data object.

V1.0 Page 45 of 114

Official Document SGP.22 - RSP Technical Specification

```
curveVerificationSupport CurveVerificationSupport, -- coded as a sequence of Key
parameter reference values as defined in GlobalPlatform Amendment E [AmendE] and section
       eUICCCapability EUICCCapability
CertificateInfo ::= BIT STRING {
       certSigningGP(0),
                             -- eUICC has a CERT.EUICC.ECDSA in GlobalPlatform format
       certSigningX509(1), -- eUICC has a CERT.EUICC.ECDSA in X.509 format
       rfu2(2),
       rfu3(3),
       certVerificationGP(4), -- Handling of Certificate in GlobalPlatform format
       certVerificationX509(5) -- Handling of Certificate in X.509 format
CurveSigningSupport ::= OCTET STRING -- Supported curves for ECDSA signature creation
CurveVerificationSupport ::= OCTET STRING -- Supported curves for ECDSA signature verification
-- Definition of EUICCCapability
EUICCCapability ::= BIT STRING {
/* Sequence is aligned with ServicesList[] defined in SIMalliance PEDefinitions*/
       contactless Support (0), -- Contactless (SWP, HCI and associated APIs)
       usimSupport(1),
                                    -- USIM as defined by 3GPP
       isimSupport(2),
                                    -- ISIM as defined by 3GPP
                                    -- CSIM as defined by 3GPP2
       csimSupport(3),
       akaMilenage(4),
                                    -- Milenage as AKA algorithm
       akaTUAK(5),
                                            -- TUAK as AKA algorithm
       akaCAVE(6),
                                             -- CAVE as authentication algorithm
       gbaAuthenUSIM(7),
                                     -- GBA authentication in the context of USIM
       gbaAuthenISIM(8),
                                     -- GBA authentication in the context of ISIM
       mbmsAuthenUSIM(9),
                                    -- MBMS authentication in the context of USIM
       eapClient(10),
                                            -- EAP client
       javacard(11),
       multos(12)
                                            -- Multos support
```

4.4 Profile Metadata

During Profile Download and installation procedure, Profile Metadata needs to be provided to the LPA for display and to the eUICC. Profile Metadata are generated by the SM-DP+ in plain text to be readable by the LPA. Profile Metadata are also contained protected in BPP to be loaded into the eUICC, so that the LPA will be able to access the same information any time after the Profile has been successfully loaded into the eUICC, using the ES10c.GetProfilesInfo function.

Profile Metadata values, like any other Profile data, are under the responsibility of, and defined by, the Operator.

Profile Metadata includes:

- ICCID of the Profile
- Profile Name (corresponds to "Short description" in SGP.21 [4]) as a plain text information: content free information defined by the Operator/Service Provider
- Operator/Service Provider name, as a plain text information: content free information defined by the Service Provider (e.g. 'Orange', 'AT&T'...)
- End user's Profile Nickname
- Icon

V1.0 Page 46 of 114

Official Document SGP.22 - RSP Technical Specification

Profile Metadata are merely to be displayed to the End-user to provide information about the Profile to be installed. But it is out of scope of this implementation what LPA does exactly with these Profile Metadata, e.g. LPA can display all or only part of this information.

4.5 Keys and Certificates

This section describes Keys and Certificates used in this specifications.

4.5.1 Cryptographic Keys

Key name	Key name	Nature	Length
PK.EUICC.ECDSA	Public key of the eUICC used to verify a eUICC signature.	ECC	See below
	This key is included inside the eUICC Certificate CERT.EUICC.ECDSA		
SK.EUICC.ECDSA	Private key of the eUICC used to provide signatures. This key is loaded inside ECASD.	ECC	See below
PK.DP.ECDSA	Public key of the SM-DP+ used to verify a SM-DP+ signature.	ECC	See below
	This key is included inside the SM-DP+ certificate CERT.DP.ECDSA		
SK.DP.ECDSA	Private key of the SM-DP+ used to provide signatures.	ECC	See below
PK.EUM.ECDSA	Public key of the EUM used for verifying EUICC Certificates.	ECC	See below
	This key is included inside the EUM Certificate CERT.EUM.ECDSA		
SK.EUM.ECDSA	Private key of the EUM used for signing EUICC Certificates	ECC	See below
PK.CI.ECDSA	Public key of the CI used for verifying EUM and SM-DP+ certificates.	ECC	See below
SK.CI.ECDSA	Private key of the CI used for signing EUM and SM-DP+ certificates.	ECC	See below
otPK.EUICC.ECKA	One-time public key of the EUICC used for key agreement.	ECC	See below
otSK.EUICC.ECKA	One-time private key of the EUICC used for key agreement.	ECC	See below
otPK.DP.ECKA	One-time public key of the SM-DP+ used for key agreement.	ECC	See below
otSK.DP.ECKA	One-time private key of the SM-DP+ used for key agreement.	ECC	See below

Table 9: Cryptographic Keys

All ECC keys used within the same secure channel shall reference the same curve parameters. Thus all keys have the same length.

This specification supports the three following curves (similar as [2]):

V1.0 Page 47 of 114

Official Document SGP.22 - RSP Technical Specification

- NIST P-256, defined in Digital Signature Standard [21] (recommended by NIST)
- brainpoolP256r1, defined in RFC 5639 [18] (recommended by BSI)
- FRP256V1, defined in ANSSI ECC [20] (recommended by ANSSI)

An eUICC SHALL have at least one set of elliptic curve parameters preloaded by the EUM during eUICC manufacturing.

Capabilities of each party are exchanged during the Profile download and installation procedure. The SM-DP+ SHALL select the most suitable curve supported by both eUICC and SM-DP+.

In the event that no common curve is supported by both parties then the procedure SHALL stop.

4.5.2 Certificates

Certificate Issuer issues certificates for Remote SIM Provisioning system entities and acts as a trusted root for the purpose of authentication of the entities of the system.

The following certificates shall be signed and issued by the CI:

- CI Certificate (CERT.CI.ECDSA)
- EUM Certificates (CERT.EUM.ECDSA)
- SM-DP+ Certificate (CERT.DP.ECDSA)

The following certificate shall be signed and issued by the EUM:

eUICC Certificate (CERT.EUICC.ECDSA)

The following generic certificate shall be signed and issued by a globally trusted root CA:

• SM-DP+ TLS Certificate (CERT.DP.TLS) stored in the SM-DP+

V1.0 Page 48 of 114

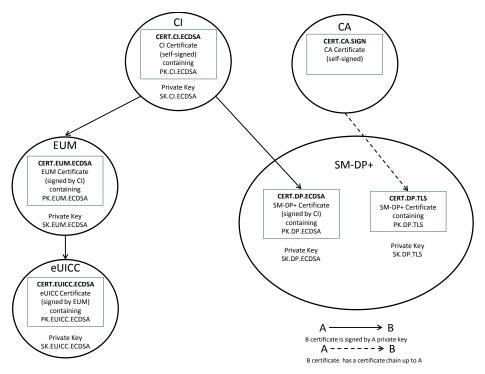


Figure 15: Certificate Chains

The Certificates CERT.EUICC.ECDSA, CERT.EUM.ECDSA and CERT.DP.ECDSA exchanged over ES9+, ES10b and ES8+ follow the format defined in GlobalPlatform Card Specification [8], and described in the following tables or the format defined for X.509 certificates in [17].

Tag	Length	Value	Value Description		
'7F21'	Var.	Certific	ate data ob	pject	М
		Tag	Length	Value Description	MOC
		'93'	1-16	Certificate Serial Number	М
		'42'	1-16	Issuer identifier: EUM OID	М
		'5F20'	1-16	Subject Identifier: eUICC Identifier (aka EID)	М
		'95'	1	Key Usage	М
				'82': Signature verification	
		'5F25'	4	Effective Date (YYYYMMDD, BCD format)	0
		'5F24'	4	Expiration Date (YYYYMMDD, BCD format)	М
		'45'	1-16	ECASD Image Number	М
		'73'	Var.	Discretionary Data:	М
				'C0' var eUICC Supplier Identifier	
				'C1' var eUICC Product Line Identifier	
				'C2' var eUICC Extended GSMA SAS	
				Accreditation Serial Number	
		'7F49'	Var.	Public Key	М

V1.0 Page 49 of 114

	'5F37'	Var.	Signature (to be computed as described in	М
			GlobalPlatform Card Specification Amendment	
			E [AmdE] and the signature shall include all	
			the field starting from tag '93' to tag '7F49')	

Table 10: CERT.EUICC.ECDSA

Tag	Length	Value	Value Description		
'7F21'	Var.	Certific	Certificate		М
		Tag	Length	Value Description	MOC
		'93'	1-16	Certificate Serial Number	М
		'42'	1-16	Issuer identifier: CI OID	М
		'5F20'	1-16	Subject Identifier: EUM OID	
		'95'	1	Key Usage	М
				'82': Signature verification	
		'5F25'	4	Effective Date (YYYYMMDD, BCD format)	0
		'5F24'	4	Expiration Date (YYYYMMDD, BCD format)	М
		'73'	Var.	Discretionary Data:	М
				'C8 01 03': EUM Certificate	
				other TLVs may follow	
		'7F49'	Var.	Public Key	М
		'5F37'	Var.	Signature (to be computed as described in GlobalPlatform Card Specification Amendment E [12] and the signature shall include all the field starting from tag '93' to tag '7F49')	М

Table 11: CERT.EUM.ECDSA

Tag	Length	Value	Value Description		
'7F21'	Var.	Certific	ate		М
		Tag	Length	Value Description	MOC
		'93'	1-16	Certificate Serial Number	М
		'42'	1-16	Issuer identifier: CI OID	М
		'5F20'	1-16	Subject Identifier: SM-DP+ OID	М
		'95'	1	Key Usage	М
				'82': Signature verification	
		'5F25'	4	Effective Date (YYYYMMDD, BCD format)	0
		'5F24'	4	Expiration Date (YYYYMMDD, BCD format)	М
		'73'	Var.	Discretionary Data	М
				'C8 01 01': SM-DP+ certificate	
				other TLVs may follow	
		'7F49'	Var.	Public Key	М

V1.0 Page 50 of 114

Official Document SGP.22 - RSP Technical Specification

	'5F37'	Var.	Signature (to be computed as described in	М
			GlobalPlatform Card Specification Amendment	
			E [12] and the signature shall include all the	
			field starting from tag '93' to tag '7F49')	

Table 12: CERT.DP.ECDSA

The public key data object ('7F49') contains an elliptic curves (EC) public key and the corresponding domain parameters as defined in **Error! Reference source not found.**.

Tag	Length	Valu	Value Description		
'7F49'	Var.	Public	Key Data	Object	М
		Tag	Length	Value Description	MOC
		'B0'	Var	Public key – Q	М
		'F0'	'01'	Key Parameter Reference: '00': NIST P-256 '03': brainpoolP256r1 '40': FRP256V1 [20]	М

Table 13: Public Key Data Object Data Field

5 Functions

This section specifies the Functions associated with the Remote SIM Provisioning and Management of the eUICC for consumer Devices.

5.1 Overview of Functions per Interface

The following table presents the normative list of all the functions that are defined in this section.

Request-response functions:

Interface	Functions	Function provider Role
ES2+	DownloadOrder	SM-DP+
L32+	ConfirmOrder	SM-DP+
ES8+	InitialiseSecureChannel ReplaceSessionKeys ConfigureISDP StoreMetadata LoadProfileElements	ISD-R/ISD-P
ES9+	InitiateAuthentication GetBoundProfilePackage HandleResult	SM-DP+

V1.0 Page 51 of 114

	GetEUICCChallenge	
	GetEUICCInfo	ISD-R
ES10b	PrepareDownload	
E3100	LoadBoundProfilePackage	ISD-K
	GetProfileInstallationResult	
	DeleteProfileInstallationResult	
	GetProfilesInfo EnableProfile	
	DisableProfile	ISD-R
ES10c	DeleteProfile	
	eUICCMemoryReset	
	GetEID	

Table 14: Request-response functions

Notification handler functions:

Interface	Notification handler functions	Function handler/recipient
ES2+	HandleProfileInstallationResult	Operator
ES9+	HandleProfileInstallationResult	SM-DP+

Table 15: Notification handler functions

5.2 eUICC Interfaces

This section provides the description of the interfaces and functions within the Remote SIM Provisioning and Management system involving the eUICC, including the following:

- ES6: The interface used by the Operator to manage the content of their Profile.
- ES8+: Provides a secure end-to-end channel between the SM-DP+ and the eUICC for the administration of the ISD-P and the associated Profile during download and installation.
- ES10b: Used by the LPA to transfer a Profile Package to the eUICC.
- ES10c: Used for local End User management of Profiles installed on the eUICC (e.g. Enable, Disable, Delete).
- ESeum: The interface between the EUM and the eUICC.

5.2.1 ES6 (Operator -- eUICC)

This interface is present between the Operator and their Enabled Profile in eUICC. It allows the Operator to make modifications on their Profile in the eUICC using legacy OTA mechanisms.

Currently there are no defined functions for this interface within the scope of this specification.

V1.0 Page 52 of 114

Official Document SGP.22 - RSP Technical Specification

5.2.2 ES8+ (SM-DP+ -- eUICC)

The ES8+ is an interface defined between the Profile Package Binding function of the SM-DP+ and eUICC. This interface is intended to be tunnelled over the ES9+ and ES10b interfaces.

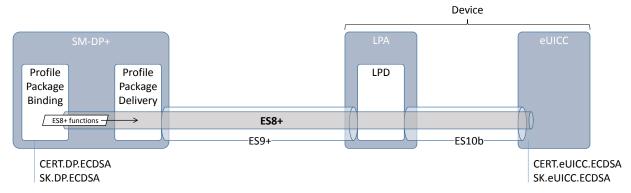


Figure 16: ES8+

The ES8+ functions are addressed to the eUICC through a secure channel established between the Profile Package Binding function of the SM-DP+ and the eUICC.

The secure channel is established by:

- Mutual authentication of the eUICC and the SM-DP+ using SK.DP.ECDSA /CERT.DP.ECDSA and SK.eUICC.ECDSA/CERT.eUICC.ECDSA
- Session keys agreement based on exchanged one-time public keys of both parties during mutual authentication (see section Annex G)

The SM-DP+ authenticates the eUICC by:

- Verifying the CERT.eUICC.ECDSA with PK.EUM.ECDSA extracted from CERT.EUM.ECDSA, itself verified with PK.CI.ECDSA extracted from CERT.CI.ECDSA
- Verifying the signature of the eUICC over a SM-DP+ challenge with PK.eUICC.ECDSA extracted from the verified CERT.eUICC.ECDSA

The eUICC authenticates the SM-DP+ by:

- Verifying the CERT.DP.ECDSA with PK.CI.ECDSA
- Verifying the signature of the SM-DP+ with the PK.DP.ECDSA extracted from the verified CERT.DP.ECDSA

The data exchanged after channel establishment are secured using SCP03t as defined in [2]. The eUICC SHALL support the SCP03t with:

- AES in CBC mode with key length of 128 bits, referred as AES-128 (key length as defined in [SGP.02])
- Use of C-MAC, C-DECRYPTION, R-MAC and R-ENCRYPTION

As a result the SM-DP+ and eUICC are mutually authenticated, all data sent from the Profile Package Binding function of the SM-DP+ to the eUICC are MACed and encrypted, and all

V1.0 Page 53 of 114

Official Document SGP.22 - RSP Technical Specification

responses generated by the eUICC for the Profile Package Binding function of the SM-DP+ are also MACed and encrypted.

5.2.2.1 Function: InitialiseSecureChannel

Related Procedures: Profile Download and Installation

Function Provider entity: ISD-R

Description:

This function is used by the SM-DP+ to open a new remote provisioning session with the target eUICC. The function carries the identifier of the remote operation type to be performed by the eUICC (e.g. installation of a new Bound Profile Package) and the necessary material for key agreement with PFS, allowing a secure end-to-end communication between the SM-DP+ and the eUICC:

- Transaction ID
- Description of the keys to generate
- One-time public key for key agreement generated by SM-DP+ (otPK.DP.ECKA)
- Signature upon material (including the previously generated otPK.eUICC.ECKA, also acting as an eUICC challenge) to ensure its integrity and authenticity.

The level of security is implicitly deduced from the remote operation type to execute.

This function assumes that the eUICC has already got the SM-DP+ certificate and verified its validity.

The reception of the InitialiseSecureChannel function SHALL be rejected if a secure channel session is already ongoing.

On reception of this command the eUICC SHALL:

- Verify the SM-DP+ signature using the PK.DP.ECDSA; if the signature is invalid the command SHALL be rejected, an error SHALL be returned, Profile installation SHALL be aborted, and any contextual data associated to its Profile installation (like the SM-DP+ certificate) SHALL be discarded.
- Generate the session keys (S-ENC, S-MAC and S-RMAC) and the initial MAC chaining value from received otPK.DP.ECKA and previously generated otSK.eUICC.ECKA.

Command Message

The command message for this function is identified by the tag 'XX' containing the data structure described in **Error! Reference source not found.**.

Tag	Length	Value Description			
'82'	01	Remote operation type identifier.			
'80'	1-16	Transaction ID	М		

V1.0 Page 54 of 114

Official Document SGP.22 - RSP Technical Specification

'A6'	Var	consi	Control Reference Template (Key Agreement). This specification only considers a subset of the CRT specified in [12] section 6.4.2.3 for the MUTUAL AUTHENTICATE Data Field		
		Tag	Length	Value Description	
		'80'	1	Key Type according to [8] Table 11-16 • '88' (AES)	М
		'81'	1	Key length in bytes. In this release of the specification the key length SHALL be '10' (16 bytes)	М
		'84'	1-n	HostID	М
'5F49'	Var		otPK.DP.ECKA as specified in [13] section 6.4.2.3 for the ePK.OCE.ECKA		М
'5F37'	Var	SM-D	P's signatu	ure	М

Table 16: InitialiseSecureChannel Command References

NOTE: The tag '90' for 'SCP identifiers and parameters' is not used. This

specification only uses one SCP type derived from SCP11a defined in [13]. The tag '95' for 'Key Usage Qualifier' is also not used. This is determined by

the tag '82' for 'Remote operation type identifier' (see hereunder).

The eUICC SHALL verify the values provided for key type and key length.

The tag '5F37' SM-DP+ signature is computed as described in GlobalPlatform Card Specification Amendment E [12], using the SM-DP+ private key SK.DP.ECDSA across the following data:

Tag	Length	Value Description	MOC			
'82'	01	Remote operation type identifier				
'80'	1-16	Transaction ID				
'A6'	Var	Control Reference Template				
'5F49'	Var	otPK.DP.ECKA	М			
'5F49'	Var	otPK.eUICC.ECKA				

Table 17: InitialiseSecureChannel Key Type and Length

As the signature includes the otPK.eUICC.ECKA, the eUICC can authenticate the SM-DP+.

Remote operation type identifier are defined in Error! Reference source not found..

b8	b7	b6	b5	b4	b3	b2	b1	Meaning
-	-	-	-	-	-	-	1	Install Bound Profile Package
X	Χ	Χ	Χ	Χ	Χ	Χ	-	RFU

Table 18: InitialiseSecureChannel Operation Lengths

When type is 'Install Bound Profile Package', the implicit Key Usage Qualifier SHALL be set to MAC and ENCRYPTION.

V1.0 Page 55 of 114

Official Document SGP.22 - RSP Technical Specification

If all checking are valid, the eUICC SHALL process the key derivation as described (Annex G)

Response Message

The Response data field for this function is identified by the tag 'BF23' and SHALL contain the following data structure.

Tag	Length	Valu	/alue Description			
'BF23'	Var.	Initiali	InitialiseSecureChannel response			
		Tag	Length	Value Description	MOC	
		'80'	1-16	Transaction ID, as received in the command message	М	
		'81'	1	Error code. This is an optional field. This field SHALL be empty if no error.	0	
'5F37'	Var.	Card key S	eUICC's signature. Computed as described in GlobalPlatform Card Specification Amendment E [12], using the eUICC private key SK.EUICC.ECDSA upon the data object 'InitialiseSecureChannel response' (tag 'BF23')			

Table 19: InitialiseSecureChannel Response Message

Possible error codes:

'01': error in length or structure of command data

'02': invalid signature

'03': Invalid Transaction ID

'04': Unsupported CRT values.

5.2.2.2 Function: ConfigureISDP

Related Procedures: Profile Download and Installation

Function Provider entity: ISD-R

Description:

This function is used by the SM-DP+ to provide data to the eUICC for configuring the ISD-P. For this version of the specification, this data element is empty.

NOTE: Even if empty it seems useful to define the data element already in this

specification. It is intended to carry information like the amount of assigned memory in future versions. Defining it now already creates a future proof

structure.

On reception of this command the eUICC SHALL:

 Create the ISD-P for the Profile and assign an AID value from the range reserved for ISD-Ps in SGP.02 [2].

V1.0 Page 56 of 114

Official Document SGP.22 - RSP Technical Specification

Command Message

The command message for this function is identified by the tag 'BF24' containing the data structure described in **Error! Reference source not found.**.

Tag	Length	Value Description	
'BF24'	0	ConfigureISDP command	

Table 20: ConfigureISDP Command Message

Response Message

The Response data field for this function is identified by the tag 'BF24' and SHALL contain the following data structure.

Tag	Length	Value	Value Description		
'BF24'	Var.	Confi	ConfigureISDP response		
		Tag	Length	Value Description	MOC
		'4F'	5-16	AID of ISD-P	М
		'81'	1	Error code. This is an optional field. This field SHALL be empty if no error.	0

Table 21: ConfigureISDP Response Message

Possible error codes:

'01': error in length or structure of command data

5.2.2.3 Function: StoreMetadata

Related Procedures: Profile Download and Installation

Function Provider entity: ISD-R

Description:

This function is used by the SM-DP+ to provide metadata of the Profile to the eUICC.

On reception of this command the eUICC SHALL:

Store the data elements for future use by the LPA.

NOTE: This function provides information not already present in the Profile (e.g. ICCID).

Command Message

The command message for this function is identified by the data structure defined hereunder.

```
StoreMetadata := [37] SEQUENCE { -- Tag 'BF25' serviceProviderName [17] UTF8String (SIZE(0..32)), -- Tag '91' profileName [18] UTF8String (SIZE(0..64)), -- Tag '92' (corresponds to 'Short Description' defined in SGP.21 [ref])
```

V1.0 Page 57 of 114

```
iconType [19] IconType OPTIONAL, -- Tag '93' (JPG or PNG)
    icon [20] OCTET STRING (SIZE(0..1024)) OPTIONAL -- Tag '94' (Data of the icon. Size 64
x 64 pixel. This field shall only be present if iconType is present)
}
```

Non-confidential

Response Message

The Response data field for this function is identified by the tag 'BF25' and SHALL contain the following data structure.

Tag	Length	Value	Value Description		
'BF25'	Var.	Store	StoreMetadata response		М
		Tag	Length	Value Description	MOC
		'81'	1	Error code. This is an optional field. This field SHALL be empty if no error.	0

Table 22: StoreMetadata Response Message

Possible error codes:

'01': error in length or structure of command data

5.2.2.4 Function: ReplaceSessionKeys

Related Procedures: Profile Download and Installation

Function Provider entity: ISD-R

Description:

This function is used to replace the SCP03t session keys (S-ENC, S-MAC and S-RMAC) during the loading of a Bound Profile Package by a new set of session keys (typically the PPK-ENC, PPK-CMAC and PPK-RMAC (see section2.5).

On reception of this function the eUICC shall:

- Verify that the new keys are of same length as the old keys
- Replace the current session keys with the new set of keys

Once the function is successfully executed, the eUICC shall use this new set of keys for decryption and MAC verification of subsequent SCP03t blocks of data, and encryption and MACing of responses. The key type of the new set of keys is the same as the session keys they replace.

Command Message

The command message for this function is identified by the tag '9F26' containing the data structure described in **Error! Reference source not found.**.

Name	Length	Value Description	МОС
InitialMACChainingValue	'10'	The new initial MAC chaining value	М

V1.0 Page 58 of 114

Official Document SGP.22 - RSP Technical Specification

Key enc	Var(1)	New value of the session key for encryption/decryption. This typically contains the PPK-ENC	M
Key cmac	Var(1)	New value of the session key for C-MAC computation/verification. This typically contains the PPK-MAC	М
Key rmac	Var(1)	New value of the session key for R-MAC computation/verification. This typically contains the PPK-RMAC	М

Table 23: ReplaceSessionKeys Command Message

NOTE: In this release of the specification the length of the three keys shall be 16

bytes each.

Response Message

The Response data field for this function is identified by the tag 'XX' and shall contain a length of '00' in case of execution without error.

Tag	Length	Value	/alue Description		
'BF26'	Var.	Repla	ReplaceSessionKeys response		
		Tag	Length	Value Description	MOC
		'81'	1	Error code	0

Table 24: ReplaceSessionKeys Response Message

Possible error codes:

'01': error in length or structure of command data

5.2.2.5 Function: LoadProfileElements

Related Procedures: Profile Download and Installation

Function Provider entity: ISD-R

Description:

This function is used by the SM-DP+ to provide the Profile Elements defined by SIMalliance [5] to the eUICC.

Command messages, response messages and the processing on the eUICC are defined in [5].

5.2.3 ES10b (LPD-- eUICC)

The ES10b is an interface defined between the LPD and ISD-R (LPA Services).

V1.0 Page 59 of 114



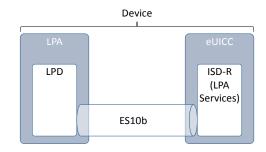


Figure 17: ES10b

Before sending any command to the eUICC, the LPA SHALL establish a logical channel and select the ISD-R.

The opening of the logical channel and the selection of the ISD-R SHALL be done explicitly using, respectively, the MANAGE CHANNEL command and the SELECT command defined in GlobalPlatform Card Specification [8]. This MANAGE CHANNEL and SELECT command can be intrinsically used via a dedicated Device OS API (e.g. OMAPI defined by SIMalliance [OMAPI] if provided).

The Device SHALL ensure that only the LPA, but no other application on the Device, is permitted to select the ISD-R.

This interface is defined with command functions that are mostly handled with a single APDU command and response pair. When multiple commands are required (e.g. STORE DATA), it is indicated by the use of the 'more commands' bit in the P1 byte as defined in GlobalPlatform Card Specification [8], and status bytes controlling the return of additional data (e.g. '61 XX'). In particular if the size of the response is bigger than 255 bytes, the chaining of the commands must be done as defined in [14]. The responses SHALL be retrieved by the Device using several GET RESPONSE commands.

5.2.3.1 Function: PrepareDownload

Related Procedures: Profile Download and Installation

Function Provider entity: ISD-R (LPA Services)

Description:

This function is used by the LPA to transfer to eUICC the SM-DP+ response of the previous authentication request.

This function allows the eUICC to authenticate the SM-DP+, send back the one-time public key (otPK.EUICC.ECKA) and authenticate itself in response to the SM-DP+.

On reception of this command, the eUICC SHALL:

- Verify that a session context exists (i.e. ES10b.GetUICCChallenge function has been previously called)
- Verify the validity of the CERT.DP.ECDSA (using the ECASD service), using the public key PK.CI.ECDSA.

V1.0 Page 60 of 114

Official Document SGP.22 - RSP Technical Specification

 Verify the signature (DP_Sign1) of the SM-DP+ done upon eUICC_Challenge (retrieved from the eUICC session context), DP_Challenge, TransactionID and SMD-DP+ address.

- (Optional) Verify that given SM-DP+ OID matches the SM-DP+ OID (tag '5F20') of the CERT.DP.ECDSA.
- Verify that eUICC has the Certificate corresponding to requested Certificate format and Key Parameter Reference value.

If any of these verifications fails, the eUICC shall return an error.

If these verifications are successful, the eUICC SHALL:

- Store the TransactionID in the session context
- Generate an ephemeral key pair otSK.EUICC.ECKA and otPK.EUICC.ECKA, and store otSK.EUICC.ECKA in the session context
- Extract the public key of the CERT.DP.ECDSA and store it in the session context.
- Generate the eUICC_Sign1, as defined in hereunder command description, with the SK.EUICC.ECDSA related to the CERT.EUICC.ECDSA as requested by SM-DP+

Command Message

This function uses the command message STORE DATA as defined in GlobalPlatform Card Specification [8] with the specific coding defined in this section.

Code	Value	Meaning
CLA	'80'-'83'	See GPCS [8] section 11.1.4
	or	
	'C0'-'CF'	
INS	'E2'	STORE DATA
P1	'11' or	See below
	'91'	
P2	'xx'	Block number
Lc	Var.	Length of data field
Data	'xx xx'	See below
Le	'00'	

Table 25: PrepareDownload P1

Parameter P1

The P1 shall be coded as defined in Error! Reference source not found...

b8	b7	b6	b5	b4	b3	b2	b1	Meaning
0/1	-	-	-	-	-	-	-	More blocks/Last block
-	0	0	-	-	-	-	-	No general encryption information or non- encrypted data
-	-	-	1	0	-	-	-	BER-TLV format of the command data field

V1.0 Page 61 of 114

Official Document SGP.22 - RSP Technical Specification

-	-	-	-	-	-	-	1	Case 4 command as defined in GlobalPlatform AmdA [9]
-	-	-	-	-	Χ	Χ	-	RFU

Table 26: PrepareDownload P2

Data field

The data field shall be coded as defined hereunder.

```
PrepareDownloadRequest ::= SEQUENCE {
  dpSigned1 DPSigned1,
                                          -- Signed information
  smdpSignature1 [APPLICATION 55] OCTET STRING,
                                                      -- DP Sign1, tag '5F37'
  activationCodeToken UTF8String,
  deviceInfo DeviceInfo,
                                          -- The Device information
  smdpOID OBJECT IDENTIFIER OPTIONAL, -- SM-DP+ OID (same value as in
CERT.DP.ECDSA)
  hashCC Octet32 OPTIONAL, -- Hash of confirmation code
  certFormatTobeUsed CertToBeUsed,
                                         -- Certificate Format to be used by eUICC
for signing
  curveTobeUsed Octet1,
                                   -- Curve to be used, coded as a Key Parameter
Reference value as defined in GlobalPlatform Amendment E [AmendE] and {section
  smdpCertificate RSPCertificate -- CERT.DP.ECDSA in (one of) the format(s)
requested by eUICC for signature verification (GP or X.509).
DPSigned1 ::= SEQUENCE {
  euiccChallenge OctetString16, -- The eUICC Challenge
smdpChallenge OctetString16, -- The SM-DP+ Challenge
  transactionId OctetStringTo16, -- The TransactionID generated by the SM-DP+
  smdpAdress UTF8String
                                   -- SM-DP+ address
CertToBeUsed ::= INTEGER \{gp(1), x509(2)\}
```

smdpSignature1 SHALL be created using the SK.DP.ECDSA and verified by the eUICC using the PK.DP.ECDSA as described in GlobalPlatform Card Specification Amendment E [12]. smdpSignature1 SHALL apply on the full DPSigned1 data object after encoding (i.e. on DER representation).

Response Message

Data field

The data field shall be coded as defined hereunder.

V1.0 Page 62 of 114

Non-confidential

```
deviceInfo DeviceInfo,
smdpOID OBJECT IDENTIFIER OPTIONAL,
hashCC OctetString32 OPTIONAL,
                                             -- Hash of confirmation code
otpk OCTET STRING,
                                -- of PK, EUICC, ECKA
euiccInfo EUICCInfo
```

euiccSignature1 SHALL be created using the SK.EUICC.ECDSA and verified using the PK.EUICC.ECDSA as described in GlobalPlatform Card Specification Amendment E [12]. euiccSignature1 SHALL apply on the full EUICCSigned1 data object after encoding (i.e. on DER representation).

Processing State Returned in the Response Message

As defined in GlobalPlatform Card Specification [8] section 11.11.3.2 with the following meaning:

SW1	SW2	Meaning
'6A'	'80'	Invalid Certificate
		Invalid Signature
		Unsupported requested Certificate format or curve
'6A'	'88'	No session context exists

Table 27: PrepareDownload Response

Function: LoadBoundProfilePackage 5.2.3.2

Related Procedures: Profile Download and Installation

Function Provider entity: ISD-R (LPA Services)

Description:

This function is used to transfer a Bound Profile Package to the eUICC. The transfer is done by calling repeatedly this function with blocks of 255 bytes or less according to the structure of the Bound Profile Package, i.e. each TLV of the BPP that is up to 255 bytes is transported in one APDU. Larger TLVs are sent in blocks of 255 bytes for the first blocks and a last block that MAY be shorter.

Command Message

This function uses the command message STORE DATA as defined in GlobalPlatform Card Specification [8] with the specific coding defined in this section.

Code	Value	Meaning
CLA	'80'-'83'	See GPCS [8] section 11.11
	or	
	'C0'-'CF'	
INS	'E2'	STORE DATA

V1.0 Page 63 of 114

Code	Value	Meaning
P1	'11' or' 91 '	See below
P2	xx	Block number
Lc	xx	Length of data field
Data	'xx xx'	See below
Le	'00'	

Table 28: LoadBoundProfilePackage Command Message

Parameter P1

The P1 SHALL be coded as defined in Error! Reference source not found..

b8	b 7	b6	b5	b4	b3	b2	b1	Meaning
0/1	-	-	-		-	-	-	More blocks / Last block
-	0	0	-	1	-	-	-	No general encryption information or non- encrypted data
-	-	-	1	0	-	-	-	BER-TLV format of the command data field
-	-	-	-	1	-	-	1	Case 4 command as defined in GlobalPlatform AmdA [9]
-	-	•	•	ı	Χ	Х	-	RFU

Table 29: LoadBoundProfileP1

A transfer of an intermediate block of a TLV SHALL be done by indicating "More blocks". A last block of a TLV SHALL be transferred indicating "Last block".

Data field

The data field SHALL contain a block of data of the BPP. The transfer and slicing in blocks of data SHALL follow description given in section (2.5.4).

Response Message

Data field

The data field presence in the response message depends on the block status:

- For an intermediate block of data of a BPP TLV, response message SHALL not contain data field
- For the last block of data of a BPP TLV, a response message containing a Profile Installation Report and a Profile Installation Receipt SHALL be present or absent as specified in section 2.6.6.

Processing State Returned in the Response Message

As defined in GlobalPlatform Card Specification [8] section (11.11.3.2).

V1.0 Page 64 of 114

Official Document SGP.22 - RSP Technical Specification

5.2.3.3 Function: GetEUICCChallenge

Related Procedures: Profile Download and Installation

Function Provider entity: ISD-R (LPA Services)

Description:

This function is used by the LPA to initiate a remote management session between an SM-DP+ and the ISD-R. The initiation of the remote management session is materialized on the eUICC by the creation of a context containing an eUICC challenge.

Only one remote management session can be managed by the ISD-R at a time. So an ongoing remote management session SHALL be completed before requesting the opening of a new one. If a new remote management session would be requested while a remote management session is on-going, the ISD-R SHALL automatically discard the on-going one.

On reception of this function, the eUICC SHALL:

- Discard the on-going session context, if any.
- Create a new session context and generate a new random challenge attached to this session

NOTE: This behavior is specific to ISD-R. This SHALL NOT affect, and SHALL NOT be affected, by a GET CHALLENGE requested to another Security Domain.

Command Message

This function uses the command message GET CHALLENGE as defined in ETSI 102 221 [6].

Response Message

Response message SHALL be coded as defined in ETSI 102 221 [6]. The response data field SHALL only contain the eUICC random challenge (eUICC_Challenge) as a raw data of 16 bytes length.

5.2.3.4 Function: GetEUICCInfo

Related Procedures: Profile Download and Installation

Function Provider entity: ISD-R (LPA Services)

Description:

This function is used by the LPA to get the eUICC Information as defined in section (4.3). This function MAY be called at any time.

Command Message

This function uses the command message GET DATA as defined in GlobalPlatform Card Specification [8] with the specific coding defined in this section.

V1.0 Page 65 of 114

Official Document SGP.22 - RSP Technical Specification

Code	Value	Meaning
CLA	'80'-'83' or 'C0'- 'CF'	See GPCS [8] section 11.11
INS	'CA'	GET DATA
P1	'xx'	See below
P2	ʻxx'	See below
Lc	ʻxx'	Not present
Data	'xx xx'	Empty
Le	'00'	

Table 30: GetEUICC info Command

Parameter P1 and P2

The P1 and P2 parameters define the tag of the data object to be read.

This function SHALL be used with P1='BF' and P2='20' to indicate 'eUICC_Info' data object. **Data field**

The data field SHALL be empty.

Response Message

Data field

The data field SHALL contain the 'eUICC Information' ASN-1 data object (as identified by tag contained in P1 and P2) as defined hereunder.

<u>Processing State returned in the Response Message</u>

As defined in GlobalPlatform Card Specification [8] section 11.3.3.2.

5.2.3.5 Function: GetProfileInstallationResult

Related Procedures: Profile Download and Installation

Function Provider entity: ISD-R

Description:

This function is used by the LPA to retrieve a Profile Installation Result from eUICC.

A Profile Installation Result is composed of a Profile Installation Report and a Profile Installation Receipt as defined in section (2.5.6).

V1.0 Page 66 of 114

Command Message

This function uses the command message GET DATA as defined in GlobalPlatform Card Specification [8] with the specific coding defined in this section.

Code	Value	Meaning
CLA	'80'-'83'	See GPCS [8] section 11.11
	or	
	'C0'-'CF'	
INS	'CA'	GET DATA
P1	'xx'	See below
P2	'xx'	See below
Lc	ʻxx'	Not present if no command data, otherwise length of data field
Data	'xx xx'	See below
Le	'00'	

Table 31: GetProfileInstallationResult Comand

Parameter P1 and P2

The P1 and P2 parameters define the tag of the data object to be read.

This function SHALL be used with P1='BF' and P2='28' to indicate 'Profile Installation Result' data object.

Data field

The data field SHALL be empty, indicating to return the 'Profile Installation Result' stored in the eUICC.

Response Message

Data field

The data field SHALL contain the 'Profile Installation Result' data object (as identified by tag contained in P1 and P2) if available.

Tag	Length	Value	alue Description						
'BF28'	Var	Profile I	nstallation	Result	М				
		Tag	Length	Value Description					
		'BF23'	Var.	Tag for 'ES8+.InitialiseSecureChannel' function response (first tag of a Profile Installation Report)	М				
		'5F37'	Var.	eUICC's signature for 'ES8+.InitialiseSecureChannel' function response	М				
		'87'	Var.	Remaining part of the Profile Installation Report (depending of error case) as defined in section 2.5.6	0				

V1.0 Page 67 of 114

Official Document SGP.22 - RSP Technical Specification

'BF27'	Var.	Profile Installation Receipt	М
'5F37'	Var	eUICC's signature upon the data object 'Profile Installation Receipt'.	М

Table 32: GetProfileInstallationResult Response

Processing State returned in the Response Message

As defined in GlobalPlatform Card Specification [8] section 11.3.3.2.

If no 'Profile Installation Result' data object is available, the error status '6A88' (Referenced data not found) SHALL be returned.

5.2.3.6 Function: DeleteProfileInstallationResult Related Procedures: Profile Download and Installation

Function Provider entity: ISD-R

Description:

This function is used by the LPA to delete the Profile Installation Result from eUICC.

This function is typically used by the LPA when the LPA has successfully returned the Profile Installation Receipt, and optionally the Profile Installation Report, to the SM-DP+.

On reception of this command the eUICC SHALL delete the pending Profile Installation Result, if any.

Command Message

This function uses the command message DELETE as defined in GlobalPlatform Card Specification [8] with the specific coding defined in this section.

Code	Value	Meaning
CLA	'80'-'83'	See GPCS [8] section 11.1.4
	or	
	'C0'-'CF'	
INS	'E4'	DELETE
P1	'00'	See below
P2	'00'	See below
Lc	ʻxx'	Length of data field
Data	'xx xx'	See below
Le	'00'	

Table 33: DeleteProfileInstallationResult Command

Parameter P1 and P2

P1 parameter SHALL be coded to indicate 'Last (or only) command'.

P2 parameter SHALL be coded to indicate 'Delete object'.

V1.0 Page 68 of 114

Data field

The data field SHALL contain the TL (with no value) identifying the 'Profile Installation Result" data object.

NOTE: As the eUICC will retain at maximum one Profile Installation Result, there is

no need to identify a particular 'Profile Installation result" by its Transaction

ID.

Tag	Length	Meaning	Presence
'BF28'	0	Profile Installation Result	М

Table 34: DeleteProfileInstallationResult Response

Response Message

Data field

A single byte of '00' SHALL be returned when a pending Profile Installation Result has been deleted, indicating that no additional data is present.

<u>Processing State returned in the Response Message</u>

As defined in GlobalPlatform Card Specification [8] section 11.2.3.2.

If no 'Profile Installation Result' data object was available, the error status '6A88' (Referenced data not found) SHALL be returned.

5.2.4 ES10c (LUI -- eUICC)

The ES10c is an interface defined between the LUI and ISD-R (LPA Services).

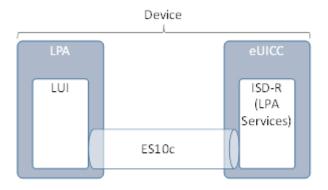


Figure 18: ES10c

Before sending any command defined in this interface to the eUICC, the LPA SHALL establish a logical channel and select the ISD-R. This SHALL be done as described for ES10b.

5.2.4.1 Function: GetProfilesInfo

Related Procedures: Local Profile Management – Enable Profile

V1.0 Page 69 of 114

Official Document SGP.22 - RSP Technical Specification

Function Provider entity: ISD-R (LPA Services)

Description:

This function is used by the LPA to retrieve the list of Profile information for installed Profiles including their current state (Enabled/Disabled) and their associated Profile Metadata. This function MAY also be used to retrieve this information for a particular Profile.

Command Message

This function uses the command message GET STATUS as defined in GlobalPlatform Card Specification [8] with the specific coding defined in this section.

Code	Value	Meaning					
CLA	'80'-'83'	See GPCS [8] section 11.1.4					
	or						
	'C0'-'CF'						
INS	'F2'	GET STATUS					
P1	'xx'	See below					
P2	ʻxx'	See below					
Lc	ʻxx'	Length of data field					
Data	'xx xx'	See below					
Le	'00'						

Table 35: GetProfilesInfo Command

Parameter P1 and P2

The P1 SHALL be coded to indicate 'Applications and Supplementary Security Domains only' (P1='40').

The P2 SHALL be coded as per table 2 to retrieve the Profiles Info. The command SHALL use the general chaining mechanism defined for ES10b in case the response data is larger than 255 bytes. Bit b2 SHALL be set to 1. Coding is given in : GetProfilesInfo Response

b8	b7	b6	b5	b4	b3	b2	b1	Meaning	
Χ	Χ	Χ	Χ	Χ	Χ	-	-	RFU	
-	-	-	-	-	-	-	0	Get first or all occurrence(s)	
-	-	-	-	-	-	1	-	Response data structure coded as in [8] Table 11.36	

Table 36: GetProfilesInfo Response

The search is limited to the ISD-P instances.

Data field sent in the Command Message

The GET STATUS command message data field SHALL contain at least one TLV coding search qualifier: the AID (tag '4F').

V1.0 Page 70 of 114

Official Document SGP.22 - RSP Technical Specification

It SHALL be possible to search for all the Profiles that match the selection criteria according to the reference control parameter P1 using a search criteria of '4F 00'.

No other search criteria are defined.

The tag list (tag '5C') indicates to the eUICC how to construct the response data (i.e. which data to include in the response data field) for each Profile matching the search criteria.

eUICC SHALL support the following filtering criteria:

- ICCID, tag '5A'.
- ISD-P AID, tag '4F'.
- Profile state, tag '9F70'.
- Profile Nickname, tag '90'.
- Service provider name, tag '91'.
- Profile name, tag '92'.
- Icon type, tag '93'.
- Icon, tag '94'.

If no filtering criteria is present, eUICC SHALL return the full ProfileInfo data object as defined in the response data filed section hereunder.

Example of use:

- Retrieve the list of ProfileInfo for all installed Profiles with all information. The data field SHALL be coded as '4F 00'
- Retrieve all information of a particular Profiles/ISD-P having the following A0 00 00 05 59 10 10 FF FF FF 89 00 00 10 00. The data field SHALL be coded as '4F 10 A0 00 00 05 59 10 10 FF FF FF FF 89 00 00 10 00'
- Retrieve ICCID and Profile state for all installed Profiles. The data field SHALL be coded as '4F 00 5C 03 5A 9F70'

Response Message

Data Field Returned in the Response Message:

The data field SHALL contain the list of data objects as required by the filtering criteria. The list may be empty if no Profile is installed or if no Profile matches the given search criteria.

The following is the definition of the ProfileInfo data object

```
ProfileInfo ::= [PRIVATE 3] SEQUENCE {
    iccid [APPLICATION 26] OCTET STRING (SIZE(10)) OPTIONAL, -- ICCID as coded in Eficcid,
    corresponding tag is '5A'
    isdpAID [APPLICATION 15] OctetTo16 OPTIONAL, -- AID of the AISD-P containing the

Profile, tag '4F'
    profileState [112] ProfileState OPTIONAL, -- Tag '9F70'
    profileNickname [APPLICATION 16] UTF8String (SIZE(0..64)) OPTIONAL, -- Tag '50'
    serviceProviderName [APPLICATION 17] UTF8String (SIZE(0..32)) OPTIONAL, -- Tag '51'
```

V1.0 Page 71 of 114

```
profileName [APPLICATION 18] UTF8String (SIZE(0..64)) OPTIONAL, -- Tag '52'
iconType [APPLICATION 19] IconType OPTIONAL, -- Tag '53'
icon [APPLICATION 20] OCTET STRING (SIZE(0..1024)) OPTIONAL -- Tag '54'
}
IconType ::= INTEGER {jpg(0), png(1)}
ProfileState ::= INTEGER {disabled(0), enabled(1)}
```

Processing State returned in the Response Message:

As defined in GlobalPlatform Card Specification [8] section 11.4.3.2.

5.2.4.2 Function: EnableProfile

Related Procedures: Local Profile Management – Enable Profile

Function Provider entity: LPA Services

Description:

This function is used to enable a Profile on the eUICC. The function makes the target Profile enabled, and disables implicitly the currently Enabled Profile, if any. This SHALL be performed in an atomic way, meaning that in case of any error during the command execution, the command SHALL stop and SHALL leave the involved Profiles in their original states prior to command execution.

Upon reception of the EnableProfile function, the eUICC SHALL:

- · Verify that the target Profile is in the Disabled state
- If any of these verifications fail, terminate the command with an error status word.
- Disable the currently Enabled Profile (if any) and Enable the target Profile
- Send the REFRESH command in "Profile State changed" mode (if supported by the Device) or "UICC Reset" mode to the Device according to ETSI TS 102 223 [2].

Command Message

This function uses the command message STORE DATA as defined in [2] section 4.1.1.2 with extension described hereunder.

Data field sent in the Command Message

In addition, the command provides the possibility to identify the target Profile using the ICCID. In that case the data field of the command SHALL be coded according to : Enable Profile Command

DGI	Length	Value D		МОС	
'3A03'	Var	Enable P	М		
		Tag	Length	Value Description	МОС
		'5A'	10	ICCID	М

Table 37: Enable Profile Command

Response Message

V1.0 Page 72 of 114

Official Document SGP.22 - RSP Technical Specification

The response message SHALL be coded as defined in [2].

5.2.4.3 Function: DisableProfile

Related Procedures: Local Profile Management – Disable Profile

Function Provider entity: LPA Services

Description:

This function is used to disable a Profile on the eUICC.

Upon reception of the "DisableProfile" function, the eUICC SHALL:

- · Verify that the target Profile is in the Enabled state
- If any of these verifications fail, terminate the command with an error status word.
- Disable the target Profile
- Send the REFRESH command in "Profile State Changed" mode (if supported by the Device) or "UICC Reset" mode to the Device according to ETSI TS 102 223 [2].

Command Message

This function uses the command message STORE DATA as defined in [2] section 4.1.1.3 with extension described hereunder.

Data field sent in the Command Message

In addition, the command provides the possibility to identify the target Profile using the ICCID. In that case the data field of the command SHALL be coded according to : Disable Profile Command

DGI	Length	Value D	Value Description N			
'3A04'	Var	Disable F	Disable Profile			
		Tag	Length	Value Description	MOC	
		'XX'	10	ICCID	M	

Table 38: Disable Profile Command

Response Message

The response message SHALL be coded as defined in [2].

5.2.4.4 Function: DeleteProfile Related Procedures: Delete Profile

Function Provider entity: ISD-R (LPA Services)

Description:

This function is used by the LPA to delete a Profile from eUICC. This function can be used at any time by the LPA. The Profile to be deleted can be identified by ISD-P AID or ICCID.

V1.0 Page 73 of 114

Official Document SGP.22 - RSP Technical Specification

On reception of this command the eUICC SHALL check the state of the targeted Profile. If Profile is in Enabled state, the eUICC SHALL return an error; else the eUICC shall delete the ISD-P containing the target Profile and its related metadata.

Command Message

This function uses the command message DELETE as defined in GlobalPlatform Card Specification Amendment C [10] for cumulative delete with the specific coding defined in this section.

Code	Value	Meaning
CLA	'80'-'83'	See GPCS [8] section 11.1.4
	or	
	'C0'-'CF'	
INS	'E4'	DELETE
P1	'00'	See below
P2	'40'	See below
Lc	ʻxx'	Length of data field
Data	'xx xx'	See below
Le	'00'	

Table 39: Delete Profile Command

Parameter P1 and P2

P1 parameter SHALL be coded to indicate 'Last (or only) command' ('00').

P2 parameter SHALL be coded to indicate 'Delete a root Security Domain and all associated Applications' ('40'). In that case it SHALL also delete associated Profile Metadata.

Data field

The data field SHALL contain the TLV identifying the Profile to be deleted. Profile MAY be identified by its ISD-P AID or ICCID, but exactly one of the two TLV SHALL be provided.

Tag	Length	Meaning	Presence
'4F'	5-16	AID of the ISD-P containing the profile to be deleted	С
'5A'	10	ICCID of the Profile to be deleted	С

Table 40: Delete Profile Response

Response Message

Data field

A single byte of '00' SHALL be returned when the Profile has been deleted, indicating that no additional data is present.

<u>Processing State returned in the Response Message</u>

V1.0 Page 74 of 114

·

As defined in GlobalPlatform Card Specification [8] section 11.2.3.2.

The following status words SHALL be returned by the ISD-R:

- If the ISD-P to be deleted does not exist: '6A 82' (application not found).
- If the ISD-P to be deleted is in Enabled state: '69 85' (conditions of use not satisfied).

5.2.4.5 Function: eUICCMemoryResetRelated Procedures: eUICC Memory Reset

Function Provider entity: LPA Services

Description:

This function deletes all the Profiles stored on the eUICC regardless of their status.

This SHALL be performed in an atomic and non-reversible way in case of external interruptions (e.g. power loss): the eUICC SHALL continue the processing of that command upon the next eUICC power on. In case of any other error during the command execution, the command SHALL stop and SHALL leave the eUICC and the involved Profiles in their original states prior to command execution.

Upon reception of the eUICCMemoryReset function, the eUICC SHALL:

- Delete all the ISD-P with their Profiles regardless of their status
- Delete all the Profiles Metadata stored in the ISD-R

Command Message

This function uses the command message STORE DATA as defined in section as defined in [8] with extension described hereunder.

Data field sent in the Command Message

The data field of the command SHALL be coded according to : eUICC Memory Reset Attribute Data Field.

Data Field Sent in the Command Message

DGI	Length	Value D	Value Description		
'3A09'	'03'	eUICCM	eUICCMemoryReset		М
		Tag	Length	Value Description	MOC
		'82'	'01'	eUICC Memory Reset options	М

Table 41: eUICC Memory Reset Attribute Data Field

eUICC Memory Reset options coding

V1.0 Page 75 of 114

b8	b7	b6	b5	b4	b3	b2	b 1	Meaning
-	-	-	-	-	-	-	1	All Profiles SHALL be deleted
X	Х	Х	X	Х	Х	X	-	RFU

Table 42: eUICC Memory Reset options

Response Message

The response message SHALL be coded as defined in section below.

5.2.4.6 Function: GetEID

Related Procedures: Profile Download Initiation

Function Provider entity: ISD-R (LPA Services)

Description:

This function is used by the LPA to get the EID from the eUICC. This function can be used at any time by the LPA, and for instance during the Profile Download Initiation when the End user MAY have to provide the EID to the contracting Service Provider/Operator, and when the EID is not available by another mean, e.g. the End user may have lost the physical material where it was printed on.

NOTE: This function is coded with a command message GET DATA on the ISD-R

(LPA Services). It MAY also be possible to use the GET DATA as defined in

SGP.02 [2] targeting directly the ECASD.

Command Message

This function uses the GET DATA command defined in GlobalPlatform Card Specification [8], section 11.3, with the specific coding defined in this section.

Code	Value	Meaning
CLA	'80'-'83'	See GPCS [8] section 11.3
	or	
	'C0'-'CF'	
INS	'CA'	GET DATA
P1	'BF'	See below
P2	'30'	See below
Lc	'03'	Length of data field
Data	'xx xx'	See below
Le	'00'	

Table 43: GetEID Command

Parameter P1 and P2

V1.0 Page 76 of 114

Official Document SGP.22 - RSP Technical Specification

The P1 and P2 parameters define the tag of the data object to be read. Tag P1 and P2 shall be set to "BF 30" (forwarded CASD Data mechanism as defined in GlobalPlatform Card Specification Amendment C [10]) to enable retrieval of a data object defined in ECASD.

Data field

The data field shall indicate EID data object '5C 01 5A' (tag '5A' identifies the EID).

Response Message

Data field

The data field of the response message SHALL contain data structure as defined in : GetEID Response

Tag	Length	Value	alue Description		
'BF30'	18	Forwa	orwarded ECASD Data tag		
		Tag	Length	Value Description	MOC
		'5A'	16	EID value	М

Table 44: GetEID Response

Processing State Returned in the Response Message

As defined in GlobalPlatform Card Specification Amendment C [10].

5.2.4.7 Function: Add/Update Profile Nickname

Related Procedures: Add/Update Profile Nickname - LUI out of the eUICC

Function Provider entity: LPA Services

Description:

This function is used to add or update a Profile Nickname associated to one Profile present on-card.

Upon reception of the SetNickname function, the eUICC SHALL:

- Verify that the target Profile is present on the eUICC
- Update the target Profile nickname with the provided data

Command Message

This function is based on a STORE DATA as defined in [8] with the following extension.

In case a Profile Nickname already exists for the indicated Profile, the Profile Nickname shall be updated with the new value. In case the Profile Nickname TLV has a Length set to 0, the nickname shall be removed. Removing a non-existing Profile Nickname SHALL NOT be considered an error.

Data field sent in the Command Message

V1.0 Page 77 of 114

Official Document SGP.22 - RSP Technical Specification

Profile Nickname TLV SHALL be the DER encoding of the ProfileNicknameInformation defined as follows:

```
-- Definition of Profile Nickname Information

SetNicknameRequest ::= [41] SEQUENCE {
  iccid [APPLICATION 26] OCTET STRING (SIZE(10)),
  profileNickname [16] UTF8String (SIZE(0..64))
}
```

Response Message

The data field of the response message SHALL NOT be present

Specific Processing State returned in response Message:

'6A 88': Profile not found

5.3 Off-Card Interfaces

This section provides the description of the interfaces and functions within the Remote SIM Provisioning and Management system that do not terminate at the eUICC, including the following:

- Server to Server Interface
 - ES2+: Interface between the Operator and the SM-DP+ used by the Operator to order Profile Package preparation.
- Device to Server
 - ES9+: Used to provide a secure transport between the SM-DP+ and the LPA (LPD) for the delivery of the Profile Package.

ESop (Interface between the End User and the Operator) and ESeu(Interface between the End User and the LUI) are out of scope of this document.

5.3.1 Function commonalities

Each functions represents an entry points that is provided by a Role (function provider), and that can be called by other Roles (function requester).

5.3.1.1 Common data types

The functions provided in this section deal with management of eUICC and Profile, so that the common data defined in this section need to be used in most of the functions.

Type name	Description	Type definition		
Hexadecimal String	String of even length composed of characters between '0' to '9' and 'A' to 'F' or 'a' to 'f'.			
AID	The AID (Application Identifier) of an Executable Load File, an Executable Module, a security domain, or an Application.	Hexadecimal string representation of 5 to 16 bytes.		

V1.0 Page 78 of 114

DATETIME	Any date and time used within any interface of this specification	String format as specified by W3C: YYYY-MM-DDThh:mm:ssTZD Where: YYYY = four-digit year MM = two-digit month (01=Jan, etc.) DD = two-digit day of month (01-31) hh = two digits of hour (00 -23) mm = two digits of minute (00 -59) ss = two digits of second (00 - 59) TZD = time zone designator (Z,
		+hh:mm or -hh:mm) Ex: 2001-12-17T09:30:47Z
EID	The EID type is for representing an eUICC-ID. An eUICC-ID is primarily used in the "Embedded UICC Remote Provisioning and Management System" to identify an eUICC. See section Error! Reference source not found. for EID description.	Hexadecimal string
ICCID	The ICCID type is for representing an ICCID (Integrated Circuit Card Identifier). The ICCID is primarily used to identify a Profile. ICCID is defined according to ITU-T recommendation E.118 [21].	String representation of up to 20 decimal digits, and padded with F. Ex: 8947010000123456784F
KCV	The KCV stands for "Key Check Value". It provides the material for receiving entity to ensure that it uses the same key value as the sending entity. See Annex G for detail of KCV computation.	Hexadecimal string
MSISDN	The Mobile Station ISDN (Integrated Services Digital Network) Number	String representation of up to 15 decimal digits,
IMSI	The IMSI (International Mobile Subscriber Identity) used to identify the Subscriber of a Mobile Subscription.	String representation of up to 15 decimal digits including MCC (3 digits) and MNC (2 or 3 digits), as defined in ITU E.212 [12]
OID	An Object Identifier	String representation of an OID, i.e. of integers separated with dots (e.g.: '1.2', '3.4.5')
TAR	The TAR (Toolkit Application Reference) of a security domain or an Application.	String - Hexadecimal string representation of exactly 3 bytes
VERSION	The Version type is for indicating a version of any entity used within this specification. A version is defined by its major, minor and revision number	String representation of three integers separated with dots (e.g.: '1.15.3').

V1.0 Page 79 of 114

Official Document SGP.22 - RSP Technical Specification

Table 45: Common data types

5.3.1.2 Request-Response Function

As defined in [2]

5.3.1.3 Notification Handler Function

As defined in [2].

5.3.1.4 Functions Input header

As defined in [2].

5.3.1.5 Functions Output header

As defined in [2].

5.3.1.6 Status Code

This specification relies on Subject Codes and Reason Codes as defined in SGP.02 [SGP.02]. In addition this specification defines the following codes:

Subject Code:

8.1 eUICC

8.1.2 EUM Certificate

8.1.3 eUICC Certificate

8.2 Profile

8.2.6 Matching ID

8.2.7 Confirmation Code

8.8 SM-DP+

8.8.1 SM-DP+ Address

8.8.2 Security configuration

Reason Code:

6. Security Error

6.3 Expired

5.3.2 ES2+ (Operator -- SM-DP+)

The ES2+ interface is used by the Operator to order the Profile Package preparation for specific eUICC(s) and the delivery of the Profile Package from the SM-DP+.

V1.0 Page 80 of 114



Figure 19: ES2+

The Operator communicates with the SM-DP+ through a secure connection. The level of security requested on this interface and the level of data encryption is defined in [23] (GSMA SAS SM specification).

5.3.2.1 Function: DownloadOrder

Related Procedures: Download initiation procedure

Function Provider entity: SM-DP+

Description:

This function is used to instruct the SM-DP+ of a new Profile download request.

The EID is optional and MAY not be known at this stage. In this case the SM-DP+, with the Operator, MAY verify if the EID acquired during the Download and installation procedure is compatible with the requested Profile Type (see also Annex H).

Upon reception of this function call, the SM-DP+ SHALL:

- Reserve an ICCID in its inventory. If the ICCID was provided as input data, the
 reservation SHALL use this value. Else the reservation SHALL be done
 corresponding to the requested Profile Type with a value available in the SM-DP+'s
 inventory.
- Optionally, if not already done, the SM-DP+ performs the 'Profile generation' and 'Profile protection' steps, as described in section (2.5.3), for the Profile identified by its ICCID.
- If the EID is known, the ICCID is allocated to this EID.

The SM-DP+ MAY perform additional operations, which are out of scope of this specification.

This function SHALL return one of the following:

 A 'Function execution status' with 'Executed-success' indicating that the ICCID has been reserved.

V1.0 Page 81 of 114

Official Document SGP.22 - RSP Technical Specification

 A 'Function execution status' indicating 'Failed' with a status code as defined] [: DownloadOrder Specific status codes] or a specific status code as defined in the table here after.

Additional input data:

Input data name	Description	Туре	No.	MOC
eid	Identification of the targeted eUICC.	EID	1	0
iccid	Identification of the Profile to download and install in the eUICC.	ICCID	1	С
profileType	Identification of the Profile Type to download and install in the eUICC.	String	1	С

Table 46: DownloadOrder Command

NOTE: Operator can provide the ICCID and/or the Profile Type. In case where the

Profile Type is provided, the SM-DP+ is free to select one of the Profiles that

matches the Profile Type.

Additional output data:

Output data name	Description	Туре	No.	мос
Iccid	Identification of the Profile to download and install in the eUICC. If iccid was provided as an input data, the returned value SHALL be the same. If not provided as an input data the returned value SHALL be one of the values available in the SM-DP+ inventory and corresponding to the Profile Type.	ICCID	1	М

Table 47: DownloadOrder Response

Specific status codes

Subject Code	Subject	Reason code	Reason	Description
8.2.1	Profile ICCID	3.9	Unknown	Indicates that the Profile, identified by this iccid is unknown to the SM-DP+.
8.2.1	Profile ICCID	1.2	Not Allowed (Authorisation)	Indicates that the function caller is not allowed to perform this function on the target Profile
8.2.5	Profile Type	3.9	Unknown	Indicates that the Profile Type identified by this Profile Type is unknown to the SM-DP+.
8.2.5	Profile Type	1.2	Not Allowed (Authorisation)	Indicates that the function caller is not allowed to perform this function on the Profile Type.
8.2.5	Profile Type	3.7	Unavailable	No more Profile available for the requested Profile Type.

Table 48: DownloadOrder Specific status codes

V1.0 Page 82 of 114

Official Document SGP.22 - RSP Technical Specification

5.3.2.2 Function: ConfirmOrder

Related Procedures: Download initiation procedure

Function Provider entity: SM-DP+

Description:

This function is used to confirm a previously requested download order.

On reception of this function call, the SM-DP+ SHALL:

- Confirm the allocation of an ICCID in its inventory.
- Generate a MatchingID (see section 4.1.1) if it is not provided by the Operator.
- Store the MatchingID.
- Generate and store the Hash value of the Confirmation Code together with the MatchingID if the Confirmation Code is provided by the Operator.

The SM-DP+ MAY perform additional operations.

This function SHALL return one of the following:

- A 'Function execution status' with 'Executed-success' indicating that the ICCID has been reserved.
- A 'Function execution status' indicating 'Failed' with a status code as defined (5.3.1.6) or a specific status code as defined in the table here after.

Additional input data:

Input data name	Description	Туре	No.	MOC
iccid	Identification of the Profile to download and install in the eUICC.	ICCID	1	М
matchingID	The MatchingID as defined in section (4.1.1), when generated by the Operator.	String	1	0
confirmationCode	A code used to authorise the usage of the MatchingID to confirm the download and installation of the Profile	String	1	0

Table 49: ConfirmOrder Additional Input

Additional output data:

Output data name	Description	Туре	No.	МОС
matchingID	The MatchingID as defined in section (4.1.1). If MatchingID was provided as an input data, the returned value SHALL be the same.	String	1	М

Table 50: ConfirmOrder Additional Output

Specific status codes

V1.0 Page 83 of 114

Subject Code	Subject	Reason code	Reason	Description
8.2.1	Profile ICCID	3.9	Unknown	Indicates that the Profile, identified by this iccid is unknown to the SM-DP+.
8.2.1	Profile ICCID	1.2	Not Allowed (Authorisation)	Indicates that the function caller is not allowed to perform this function on the target Profile
8.2.6	Matching ID	3.3	Already in Use (Uniqueness)	Conflicting MatchingID value

Table 51: ConfirmOrder Specific Status Codes

5.3.2.3 Function: HandleProfileInstallationResult

Related Procedures: Profile download procedure

Function Provider entity: Operator

Description:

This function SHALL be called to notify the download and installation operation status of the Profile identified by its ICCID on eUICC identified by its EID. It is assumed that the ICCID is enough for the SM-DP+ to retrieve the Operator to notify. This notification also conveys the date and time specifying when the operation has been performed.

What is performed by the Operator receiving this notification is out of scope of this specification.

Additional input data:

Input data name	Description	Туре	No.	MOC
eid	Identification of the targeted eUICC.	EID	1	М
iccid	Identification of the Profile to download and install in the eUICC.	ICCID	1	М
profileType	Identification of the Profile Type to download and install in the eUICC.	String	1	M
completionTimestamp	Indication of the date/time when the operation has been performed.			M
resultCode The result code can be extracted from the receipt received from the SM-DP+, this information is only available if the transaction has not expired		Hexadecimal string	1	С
The status of the operation performed on Profile identified by its ICCID on the eUICC identified by its EID. OperationStatus The Execution Status type is re-used to specify		EXECUTION STATUS	1	М

V1.0 Page 84 of 114

Official Document SGP.22 - RSP Technical Specification

provide textual and human readable explanation		
of the status code).		

Table 52: HandleProfileInstallationResult Additional Input Data

5.3.3 ES9+ (LPA -- SM-DP+)

ES9+ is the interface between:

- The LPA entity and more precisely with the LPD endpoint.
- And the SM-DP+ and more precisely with the Profile Package Delivery endpoint.

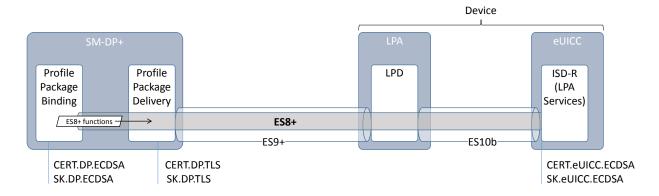


Figure 20: ES9+

The LPA communicates with the SM-DP+ secured by HTTPS with any certified generic root certificate (CERT.DP.TLS) stored within the Device.

TLS version 1.2 is the minimum required for the connection.

The format of the TLS Certificates used for TLS connections SHALL follow RFC 5280 [17].

5.3.3.1 Function: Initiate Authentication

Related Procedures: Download and Installation Procedure

Function Provider entity: SM-DP+

Description:

This function is used by the LPA to request the SM-DP+ authentication. This is following the "GetEUICCChallenge" between the eUICC and the LPA where the LPA retrieves material from the eUICC to be provided to the SM-DP+.

On reception of this function call, the SM-DP+ SHALL:

- Check if the received address matches the own SM-DP+ address
- Check if among the Certificate Format and Key Parameter Reference Value supported by the eUICC, there is a common configuration that is actually supported by the SM-DP+ for signature and Bound Profile Package generation.

If any of these verifications fails, the SM-DP+ SHALL return an error.

V1.0 Page 85 of 114

Official Document SGP.22 - RSP Technical Specification

Else the SM-DP+ SHALL:

- Generate a TransactionID which is used to uniquely identify the Profile download and installation transaction
- Generate a DP_Challenge for eUICC authentication
- Generate a signature (called smdpSignature1) as described in (section 5.2.3.1 ES10b.PrepareDownload)

The SM-DP+ MAY perform additional operations, which are out of scope of this specification.

Input data:

Input data name	Description	Туре	MOC
eUICC_Challenge	(5.2.3.3 Function: GetEUICCChallenge) eUICC challenge is retrieved from the eUICC by calling ES10b.GetEUICCChallenge	Binary[16]	М
SVN is part of eUICC info that can be retrieved by calling ES10b.GetEUICCInfo (see section 5.2.3.4)			М
Certificate_Info	Certificate Info is part of eUICC info that can be retrieved by calling ES10b.GetEUICCInfo (see section 5.2.3.4)	Binary	М
SM-DP+ Address	Provided by the Activation Code (see section 4.1)		М

Table 53: InitiateAuthentication Input Data

Output data:

Output data name	Description	Туре	MOC
TransactionID	Transaction ID as generated by the SM-DP+ (see section 3.1.2) Binary[1-16]		М
dpSigned1	The data object as defined in (section 5.2.3.1 ES10b.PrepareDownload) DPsigned1		М
smdpSignature1	SM-DP+ signature as defined in (section 5.2.3.1 ES10b.PrepareDownload) Binary		М
certFormatTobeUsed	The certificate format to be used by the eUICC, as defined in (section 5.2.3.1 CertToBeUs ES10b.PrepareDownload)		М
The curve to be used by the eUICC, as defined in (section 5.2.3.1 Binary [1] ES10b.PrepareDownload)		Binary [1]	М
smdpCertificate	SM-DP+ Certificate (CERT.DP.ECDSA) in the format requested by the eUICC	Binary	М

Table 54: InitiateAuthentication Output Data

Specific status codes

V1.0 Page 86 of 114

Official Document SGP.22 - RSP Technical Specification

Subject Code	Subject	Reason code	Reason	Description
8.8.1	SM-DP+ Address	3.8	Refused	Invalid SM-DP+ Address
8.8.2	Security configuration	3.1	Unsupported	The required security configuration (certificate format and curves references) not supported by the SM-DP+

Table 55: Status codes

5.3.3.2 Function: GetBoundProfilePackage

Related Procedures: Download and Installation Procedure

Function Provider entity: SM-DP+

Description:

This function SHALL be called to request the delivery and the binding of a Profile Package for the eUICC.

End point of this function on SM-DP+ side is the Profile Package Delivery which is in charge to deliver the input data to the Profile Package Binding.

The Profile Package Binding output data is delivered to the LPA through the Profile Package Delivery.

This function is correlated to a previous normal execution of an "ES9+.InitiateAuthentication" function through a TransactionID delivered by the SM-DP+.

On reception of this function call, the SM-DP+ SHALL:

- Verify the validity of the CERT.EUM.ECDSA, using the public key PK.CI.ECDSA.
- Verify the validity of the CERT.EUICC.ECDSA, using the public key PK.EUM.ECDSA.
- Verify the eUICC signature (euiccSignature1) using the PK.EUICC.ECDSA as described in (section 5.2.3.1 ES10b.PrepareDownload).
- Verify if there is a related pending Profile download order for the MatchingID (AC_Token) provided
- Verify if this order is already linked to an EID; if yes, the SM-DP+ SHALL also check that the EID matches
- Verify if this order requires a Confirmation Code verification; if yes, SM-DP+ SHALL verify that the received Hashed Confirmation Code matches the value known by the SM-DP+
- Perform an eligibility check as described in Annex F.

If any of these verifications fails, the SM-DP+ SHALL return an error.

Else the SM-DP+ SHALL:

 Generate one time ECKA key pair (otPK.DP.ECKA, otSK.DP.ECKA) for key agreement

V1.0 Page 87 of 114

Official Document SGP.22 - RSP Technical Specification

- Generate the session keys (S-ENC, S-MAC and S-RMAC) and the initial MAC chaining value from received otPK.EUICC.ECKA and previously generated otSK.DP.ECKA
- Generate the ProfleMetada of the Profile
- Generate the Bound Profile Package as described in (section 2.5.4)

The SM-DP+ MAY perform additional operations, which are out of scope of this specification.

Input data:

Input data name	Description	Туре	MOC
TransactionID	Transaction ID as generated by the SM-DP+ (see section 3.1.2).	Binary[1- 16]	М
$e {\sf UICC_PrepareDownloadResponse}$	Defined in (see section 5.2.3.1)	Binary	М

Table 56: GetBoundProfilePackage Input Data

Output data:

Output data name	Description	Туре	MOC
TransactionID	Transaction ID as generated by the SM-DP+ (see section 3.1.2).	Binary[1- 16]	М
Profile Metadata	Profile Metadata for the purpose of display by the LPA	Profile Metadata	М
Bound Profile Package	This is the data structure as defined in (2.5.4) to be transferred to the eUICC using ES10b.LoadBoundProfilePackage. (see section 5.2.3.2)	Binary	М

Table 57: GetBoundProfilePackage Output Data

The **PROFILE_METADATA** type is defined by the following data structure:

Data name	Description	Туре	No.	MOC
iccid	ICCID of the Profile	ICCID	1	М
serviceProviderName	Service Provider name	String	1	М
profileNmae	Name of the Profile as set by the Operator	String	1	М
iconType	JPG (0), PNG (1)	Integer	1	0
icon	Contains the binary payload of the icon. Shall be present if iconType is present	Binary	1	С

Table 58: PROFILE METADATA

Specific status codes

V1.0 Page 88 of 114

Subject Code	Subject	Reason code	Reason	Description
8.1.2	EUM Certificate	6.1	Verification Failed	Certificate is invalid
8.1.2	EUM Certificate	6.3	Expired	Certificate has expired
8.1.3	eUICC Certificate	6.1	Verification Failed	Certificate is invalid
8.1.3	eUICC Certificate	6.3	Expired	Certificate has expired
8.1	eUICC	6.1	Verification Failed	eUICC signature is invalid
8.2.6	MatchingID	3.8	Refused	MatchingID (AC_Token) is refused
8.1.1	EID	3.8	Refused	EID doesn't match the expected value
8.2.7	Confirmation Code	8.2	Mandatory Element Missing	Confirmation Code is missing
8.2.7	Confirmation Code	3.8	Refused	Confirmation Code is refused
8.2.5	Profile Type	4.3	Stopped on warning	No eligible Profile for this eUICC/Device

Table 59: Specific status codes

5.3.3.3 Function: HandleProfileInstallationResult

Related Procedures: Download and Installation Procedure

Function Provider entity: SM-DP+

Description:

This function shall be called by the LPA to notify the download and installation operation status of the session identified by its TransactionID.

The SM-DP+ SHALL notify the Operator about the status of the Profile Download and Installation using the ES2+. HandleProfileInstallationResult.

The SM-DP+ MAY perform additional operations which are out of scope of this specification.

Input data:

Input data name	Description	Туре	MOC
Result	The result shall contain the Profile Installation Result Data Object as defined in (2.5.6)	Binary	М

Table 60: HandleProfileInstallationResult Input Data

Output data:

No output data.

V1.0 Page 89 of 114

5.3.4 Function Binding in JSON

5.3.4.1 Security

To secure the messages being sent between Function requester and Function provider; Transport Layer Security (TLS) with mutual authentication on ES2+ and server authentication on ES9+.

This specification mandates usage of TLS v1.2 defined in RFC 5246 [16] to allow appropriate algorithm and key length.

5.3.4.1.1 Secure Channel Set-Up

The process of setting up secure channel is out of scope of this document. This process includes the exchange of the following information:

- Function requester (on ES2+) and Function provider (on ES2+ and ES9+) OIDs shall be registered and respective values have been communicated to each party.
- Function requester and Function provider URL shall have been communicated to each party
- Function requester and Function provider shall agree on the Message Exchange Pattern (MEP) for response handling of asynchronous function: Asynchronous Request-Response with call back or Asynchronous with polling as defined in [2].
- Function requester and Function provider parties' trust must have been established on a X-509 certificate chain basis.

5.3.4.1.2 Identification/Authentication/Authorisation

If applicable on the interface, authentication of the sending party of a JSON message SHALL rely on the Transport layer security (using TLS certificate of the sending party).

5.3.4.1.3 Integrity

The integrity of the message SHALL exclusively rely on the Transport Layer Security (TLS).

5.3.4.1.4 Confidentiality

The confidentiality of the message SHALL exclusively rely on the Transport Layer Security (TLS).

5.3.4.2 Introduction to JSON

JSON (JavaScript Object Notation) is a lightweight data-interchange format. It is based on a subset of the JavaScript Programming Language. JSON is a text format that is completely language independent.

5.3.4.3 JSON message definition

The Function requester and the Function provider SHALL exchange the JSON objects in HTTP messages as follows.

HTTP Request SHALL have the following format.

HTTP POST <HTTP Path> HTTP/1.1
Host: <SM-DP+ Address>
X-Admin-Protocol: gsma/rsp1

V1.0 Page 90 of 114

Official Document SGP.22 - RSP Technical Specification

```
Content-Type: application/json
HTTP/1.1 200 OK
X-Admin-Protocol: gsma/rsp1
Content-Type: application/json
Content-Length: <Length of the JSON responseMessage>
<JSON responseMessage>
```

• HTTP Response SHALL have the following format.

```
HTTP/1.1 200 OK
X-Admin-Protocol: gsma/rsp1
Content-Type: application/json
Content-Length: <Length of the JSON responseMessage>
<JSON responseMessage>
```

Standard HTTP Error SHALL apply to this section.

5.3.4.3.1 Definition of <JSON requestMessage>

<JSON requestMessage> is the combination of:

- <JSON requestHeader>
- <JSON body> which depends on the function called

ES9+ SHALL not contain the <JSON requestHeader>.

5.3.4.3.2 Definition of <JSON responseMessage>

<JSON responseMessage> is the combination of:

- <JSON responseHeader>
- <JSON body> which depends on the function called

The <JSON responseMessage> SHALL be empty for notification message.

5.3.4.3.3 Definition of < JSON requestHeader>

The < JSON requestHeader> maps the function input header.

V1.0 Page 91 of 114

}

NOTE: The Validity Period defined in [2] is not mapped in this specification.

5.3.4.3.4 Definition of < JSON responseHeader>

The < JSON requestHeader> maps the function output header.

```
"header" : {
   "type" : "object",
   "properties" : {
     "functionExecutionStatus" : {
        "type" : "object",
        "description" : "Wether the function has been processed correctly or not"
        "properties" : {
           "status" : {
             "type" : "string",
             "pattern" : "TBD"
             "description" : " Executed-Success, Executed-WithWarning, Failed,
Expired"
           },
           statusCodeData : {
              "type" : "object",
              "properties" : {
                "subjectCode" :{
                   "type" : "string",
                   "pattern" : "TBD",
                   "description" : "OID of the subject code",
                "reasonCode" :{
                   "type" : "string",
                   "pattern" : "TBD",
                   "description" : "OID of the reason code",
                }
"subjectIdentifier" :{
   "string"
                   "type" : "string",
"description" : "Identifier of the subject ",
                "message" :{
                   "type" : "string",
                   "description" : "Textual and human readable explanation",
                }
             }
           "required" : ["subjectCode", "reasonCode"]
        }
     "required" : ["status"]
   "required" : ["functionExecutionStatus"]
```

V1.0 Page 92 of 114

5.3.4.4 List of functions

	Function	Path	MEP
ES2+	Download Order	/gsma/rsp1/es2/downloadOrder	Synchronous
	Confirm Order	/gsma/rsp1/es2/confirmOrder	Synchronous
	HandleProfileInstallationResult	/gsma/rsp1/es2/handleProfileInstallationResult	Notification
ES9+	Initiate Authentication	/gsma/rsp1/es9/initiateAuthentication	Synchronous
	Get Bound Profile Package	/gsma/rsp1/es9/getBoundProfilePackage	Synchronous
	HandleProfileInstallationResult	/gsma/rsp1/es9/handleProfileInstallationResult	Notification

Table 61: List of Functions

5.3.4.4.1 "ES2+.DownloadOrder" Function

Hereunder is the definition of the JSON schema for the <JSON body> part of the <JSON requestMessage> corresponding to the ES2+.DownloadOrder function.

Hereunder is the definition of the JSON schema for the <JSON body> part of the <JSON responseMessage> corresponding to the ES2+.DownloadOrder function.

```
{
  "type" : "object",
  "properties" : {
      "iccid" : {
            "type" : "string",
            "pattern" : "^[0-9]{19,20}$",
            "description" : "ICCID as desc in ITU-T E.118"
      }
   },
   "required" : ["iccid"]
}
```

5.3.4.4.2 "ES2+.ConfirmOrder" Function

Hereunder is the definition of the JSON schema for the <JSON body> part of the <JSON requestMessage> corresponding to the ES2+.ConfirmOrder function.

V1.0 Page 93 of 114

```
{
  "type" : "object",
  "properties" : {
      "iccid" : {
            "type" : "string",
            "pattern" : "^[0-9]{19,20}$",
            "description" : "ICCID as desc in ITU-T E.118"
      },
      "matchingID" : {
            "type" : "string",
            "description" : "as defined in section {5.3.2.2}"
      },
      "confirmationCode" : {
            "type" : "string",
            "description" : "as defined in section {5.3.2.2}"
      }
    },
    "required" : ["iccid"]
}
```

Hereunder is the definition of the JSON schema for the <JSON body> part of the <JSON responseMessage> corresponding to the ES2+.ConfirmOrder function.

```
{
  "type" : "object",
  "properties" : {
     "matchingID" : {
        "type" : "string",
        "description" : "as defined in section {5.3.2.2}"
     }
  },
  "required" : ["matchingID"]
}
```

5.3.4.4.3 "ES2+.HandleProfileInstallationResult" Function

Hereunder is the definition of the JSON schema for the <JSON body> part of the <JSON requestMessage> corresponding to the ES2+.HandleProfileInstallationResult function.

```
"type" : "object",
  "properties" : {
     "eid" : {
       "type" : "string",
"pattern" : "^[0-9]{32}$",
        "description" : "EID as described in SGP.02"
    "type" : "string",
        "pattern" : "^[0-9]{19,20}$",
        "description" : "ICCID as described in ITU-T E.118"
     "profileType" : {
        "type" : "string",
        "description" : "content free information defined by the Operator
(e.g.'P9054-2')"
     },
     "completionTimestamp" : {
        "type" : "string",
```

V1.0 Page 94 of 114

5.3.4.4.4 "ES9+.InitiateAuthentication" Function

Hereunder is the definition of the JSON schema for the <JSON body> part of the <JSON requestMessage> corresponding to the ES9+.InitiateAuthentication function

```
"type" : "object",
   "properties" : {
     "eUiccChallenge" : {
        "type" : "string",
"format" : "base64",
        "description" : "base64 encoded binary data containing eUICC_Challenge
defined in section 5.3.3.1"
     },
"svn" : {
        "type" : "string",
        "description": "SVN in string, e.g., 1.0.0"
     "certificateInfo" : {
        "type" : "string"
        "format" : "base64",
        "description" : "base64 encoded binary data containing Certificate Info
defined in section 5.3.3.1"
     },
     "smdpAddress" : {
        "type" : "string",
        "description" : "SM-DP+ Address"
   "required" : ["euiccChallenge", "svn", "certificateInfo", "smdpAddress"]
```

Hereunder is the definition of the JSON schema for the <JSON body> part of the <JSON responseMessage> corresponding to the ES9+.InitiateAuthentication function

```
{
  "type" : "object",
  "properties" : {
     "transactionId" : {
        "type" : "string",
        "pattern" : "^[0-9,A-F]{2,32}$",
        "description" : "Hexadecimal representation of the TransactionID defined
in Section 4.3.2.3"
```

V1.0 Page 95 of 114

```
"dpSigned1" : {
   "type" : "string",
         "format": "base64",
         "description" : "The data object as required by ES10b.PrepareDownload"
     },
"smdpSignature1" : {
    " · "string",
         "type" : "string",
         "format": "base64".
         "description": "The signature as required by ES10b.PrepareDownload"
     },
"certFormatTobeUsed" : {
    "string".
         "type" : "string",
"format" : "base64"
         "description" : "The certificate format to be used as required by
ES10b.PrepareDownload"
      "curveTobeUsed" : {
         "type" : "string",
         "format": "base64",
         "description" : "The curve to be used as required by
ES10b.PrepareDownload"
     },
"smdpCertificate" : {
    "string",
        "type" : "string",
         "format" : "base64",
         "description" : "The SM-DP+ Certificate as required by
ES10b.PrepareDownload"
     }
   "required" : ["transactionId", "dpSigned1", "smdpSignature1",
"certFormatTobeUsed, "curveTobeUsed", "smdpCertificate"]
```

NOTE: LPA is in charge of transcoding SVN and TransactionID.

5.3.4.4.5 "ES9+.GetBoundProfilePackage" Function

Hereunder is the definition of the JSON schema for the <JSON body> part of the <JSON requestMessage> corresponding to the ES9+.GetBoundProfilePackage function.

```
{
  "type" : "object",
  "properties" : {
    "transactionId" : {
        "type" : "string",
        "pattern" : "^[0-9,A-F]{2,32}$",
        "description" : "Hexadecimal representation of the TransactionID defined
in section 5.3.3.2"
    },
    "euiccPrepareDownloadResponse" : {
        "type" : "string",
        "format" : "base64",
        "description" : "base64 encoded binary data containing
eUICC_PrepareDownloadPresponse defined in section 5.3.3.2"
    }
    },
    "required" : ["transactionId", "euiccPrepareDownloadResponse"]
}
```

V1.0 Page 96 of 114

Hereunder is the definition of the JSON schema for the <JSON body> part of the <JSON responseMessage> corresponding to the ES9+.GetBoundProfilePackage function.

```
"type" : "object",
   "properties" : {
     "transactionId" : {
        "type" : "string",
        "pattern" : "^[0-9,A-F]{2,32}$",
        "description" : "Hexadecimal representation of the TransactionID defined
in section 5.3.3.2"
     },
     "profileMetaData" : {
        "type" : "object",
        "description" : "data containing Profile Metadata defined in section
5.3.3.2", "properties" : {
           "iccid" : {
             "type" : "string",
             "pattern" : "^[0-9]{19,20}$",
             "description" : "ICCID in decimal string"
           "serviceProviderName" : {
             "type" : "string",
             "pattern" : "^[0-9,A-F]{0,64}$",
             "description": "Hexadecimal representation of Service provider name
(in UTF-8 string) defined in section 4.4"
           "profileName" : {
             "type" : "string",
             "pattern" : "^[0-9,A-F]{0,128}$",
             "description": "Hexadecimal representation of Profile name (in UTF-8
string) defined in section 4.4"
           },
"iconType" : {
             "enum" : [0,1],
             "description" : "JPG (0), PNG (1) as defined in section 4.4"
          },
"icon" : {
             "type" : "string",
"format" : "base64",
             "description" : "base64 encoded binary data containing the icon
defined in section 4.4. This SHALL be present if iconType is present"
           }
        }
     "boundProfilePackage" : {
        "type" : "string",
        "format" : "base64",
        "description" : "base64 encoded binary data containing Bound Profile
Package defined in section 5.3.3.2"
   "required" : ["transactionId", "profileMetaData", "boundProfilePackage"]
```

V1.0 Page 97 of 114

5.3.4.4.6 "ES9+. HandleProfileInstallationResult" Function

Hereunder is the definition of the JSON schema for the <JSON body> part of the <JSON requestMessage> corresponding to the ES9+.HandleProfileInstallationResult function.

```
{
  "type" : "object",
  "properties" : {
      "result" : {
            "type" : "string",
            "format" : "base64",
            "description" : "base64 encoded binary data containing the Result defined in section 5.3.3.3"
      }
    },
    "required" : ["result"]
}
```

V1.0 Page 98 of 114

Annex A Use of GlobalPlatform Privileges (Normative)

The eUICC architecture defined in this specification relies on the ISD-R, ISD-P, MNO-SD and ECASD Security Domains defined in [2].

The GlobalPlatform privileges allocation defined in [2] are applicable for those ISD-R, ISD-P, MNO-SD and ECASD.

V1.0 Page 99 of 114

Annex B Data Definitions (Normative)

Coding of the IMEI

The value of the IMEI SHALL be directly copied from Terminal Response of the Provide Local Information command (see ETSI TS 102 223 [2] and ETSI TS 124 008[20]).

V1.0 Page 100 of 114

Annex C Device Requirements (Normative)

Functional Device Requirements No.	Requirement	
DEV1	For connectivity the Companion Device SHALL support at least one of the network access technologies defined by 3GPP or 3GPP2. UDP over IP [32] (subject to the right support of access network technology) TCP over IP [19]	
DEV2	For Network connection control the Companion Device SHALL support: RPLMN details (LAC/TAC, NMR). QoS (failures, duration, power, location). New network selection after SIM/USIM update.	
DEV3	The Companion Device SHALL contain a unique IMEI (International Mobile Equipment Identity) value compliant with the format defined in ETSI TS 123 003 [31] and/or a unique MEID {ref 3GPP2}.	
DEV4	 The Companion Device SHALL support, as a minimum, the following set of commands PROVIDE LOCAL INFORMATION (location information, IMEI, NMR, date and time, access technology, at least) POLL INTERVAL, POLLING OFF, TIMER MANAGEMENT [at least one timer], ENVELOPE (TIMER EXPIRATION) SET UP EVENT LIST and ENVELOPE (EVENT DOWNLOAD) REFRESH Command (At least mode 4 - "UICC reset") 	
DEV5	The Companion Device SHALL comply with the IMEI security requirements defined in the GSMA-EICTA document "Security Principles Related to Handset Theft" [22]	
DEV6	A Companion Device SHALL be able to handle an eUICC without any installed Profiles	
DEV7	If a Companion Device does not have the capability itself to communicate directly with the SM-DP+, it SHALL use a Primary Device as a conduit, allowing it to communicate with the SM-DP+.	
DEV8	At least one of the Primary or Companion Device SHALL have a UI that allows the secure capture of User Intent.	
DEV9	At least one of the Primary or Companion Device SHALL have a UI that allows the user to initiate a Profile Download or Local Profile Management.	

Table 62: Device requirements

Secure interaction between the Primary Device and the Companion Device

The LPA of the Companion Device SHALL support secure capture of the End User intent for the purpose of Local Profile Management through the Primary Device when the Companion Device has to rely on the Primary Device for UI function. This SHALL further include a

V1.0 Page 101 of 114

Official Document SGP.22 - RSP Technical Specification

secure pairing and secured communication between the Primary and Companion Device, the implementation of which is the responsibility of the Primary and Companion Devices' OEM(s). The End User MAY perform local Profile download and management towards the eUICC in the Companion Device using the Primary Device.

LPA functions

The LPA SHALL support all the functions related to Profile download and loading via the LPA's Local Profile Download (LPD) functions as defined in section (3.2.2).

The LPA SHALL support retrieving Profile installation Report and Receipt from the eUICC as defined in section (2.6.6).

The LPA SHALL support the Local Profile Management functions via LPA's Local User Interface (LUI) function as defined in section (3.3),

- Initiate a Profile download session with SM-DP+ as defined in section (3.2.1),
- Enabling a Disabled Profile as defined in section (3.3.1),
- Disabling an Enabled Profile as defined in section (3.3.2),
- Delete a Profile as defined in section (3.3.3),
- Query the Metadata and states of Profiles installed on the eUICC as defined in section (3.3.4),
- Perform eUICC memory reset, as defined in section (3.5.1),
- Process the Profile installation Result as defined in section (2.6.6),
- Add/Update Profile Nicknames associated with installed Profiles as defined in section (3.3.6),
- Get eUICC info as defined in section (4.4),

LPA Functions and Security Protection

The mechanism for End User intent verification and security protection is out of scope for this release.

As examples, the recommended End User Intent verification could include:

- Biometric (e.g. fingerprint) verification, or
- · Device passcode verification, or
- Hard-wired End User input that bypasses Device application processor.

NOTE: End User Intent Verifications MAY be combined to simplify the User Experience and avoid repeated input steps for the End User – For instance, in the Activation Code procedure, the Verification for download and Verification for Enabling the Profile MAY be combined in one single step e.g. "Do you want to download and enable Profile XYZ – YES/NO" – In the case of combined verifications, it SHALL be clear to the End User what Operations will be performed.

The proper security level associated with LPA functions SHOULD be ensured based on industry-proven implementations of:

V1.0 Page 102 of 114

- A secure boot OS
- An implementation-dependent software/hardware secure execution environment for capturing, storing and verifying the passcode or biometric input
- Verification of proper OEM signature of LPA related software components
- Application-level secure pairing and un-pairing methods between Primary and Companion Devices. This may be independent of pairing technologies and associated link layer security (e.g. Bluetooth or Wi-Fi)

Annex D Coding of the AIDs for 'Remote SIM Provisioning' (Normative)

The Coding of the AID for ISD-R, ISD-P and ECASD are defined in SGP.02 [2].

V1.0 Page 103 of 114

Annex E List of Identifiers (Informative)

OIDs

The following identifiers for remote provisioning are created under a dedicated OID tree under ISO/ITU-T branch:

ASN.1 notation: {ISO(1) identified-organization(3) dod(6) internet(1) private(4) enterprise(1)}

• dot notation: 1.3.6.1.4.1

• IOD-IRI notation: /ISO/Identified-Organization/6/1/4/1

The private enterprise numbers may be found under the Internet Assigned Numbers Authority: <a href="http://www.iana.org/assignments/enterprise-numbers/enterprise-num

EUM Identifier

Identifier	Uniqueness	Registration Entity
EUM OID	within the ecosystem	ISO/ITU-T
		1.3.6.1.4.1
SIN	within the ecosystem	ISO 7812

Table 63: EUM Identifier

eUICC Identifier

Identifier	Uniqueness	Registration Entity
EID	within the ecosystem	GSMA ESIM Technical Specification [2]
ECASD AID	within the eUICC	GSMA ESIM Technical Specification [2]
ISD-R AID	within the eUICC	GSMA ESIM Technical Specification [2]
ISD-P AID	within the eUICC	eUICC within a range defined in GSMA ESIM Technical Specification[2]
ICCID	Global	ITU-T E.118 [2]
ISD-R TAR	within the eUICC	GSMA ESIM Technical Specification[2]
MNO-SD AID	Within the Profile	ETSI TS 101 220
MNO-SD TAR	Within the Profile	ETSI TS 101 220 (ISD TAR) [2]

Table 64: eUICC Identifier

SM-DP+ Identifier

Identifier	Uniqueness	Registration Entity
SMDP OID	within the ecosystem	ISO/ITU-T
		1.3.6.1.4.1

Table 65: SM-DP+ Identifier

V1.0 Page 104 of 114

Official Document SGP.22 - RSP Technical Specification

MNO Identifier

Identifier	Uniqueness	Registration Entity
MNO OID	within the ecosystem	ISO/ITU-T
		1.3.6.1.4.1
MCC+MNC (IMSI)	Global	ITU-T for MCC and National Regulators for MNC

Table 66: MNO Identifier

V1.0 Page 105 of 114

Annex F Profile Eligibility Check (Informative)

Prior to any Profile download, the Operator or the SM-DP+ verifies if the selected Profile Type is compatible with the targeted Device.

Two types of checking are possible:

- Static eligibility check (SEC): a check based on the static capabilities of the Device and / or the eUICC. These capabilities could be retrieved based on the knowledge of the EID and the TAC. These eUICC capabilities MAY be acquired by various means: information contained in the EID itself, additional tables locally handled by the Operator or communication with an external entity like the EUM. Device capabilities can be retrieved by the Operator based on the TAC. This Static eligibility check is under the responsibility of the Operator; it MAY be done by the SM-DP+ on behalf of the Operator. The means to establish the compatibility of the Profile Type with a Device type and eUICC type is out of scope of this specification.
- Dynamic eligibility check (DEC): a check based on the eUICC Info and / or the Device capabilities signed by the eUICC during Profile Download and Installation procedure.
 This Dynamic eligibility check is under the responsibility of the SM-DP+ on behalf of the Operator.

The : Eligibility Check describes the global eligibility process depending on the knowledge of the target Device.

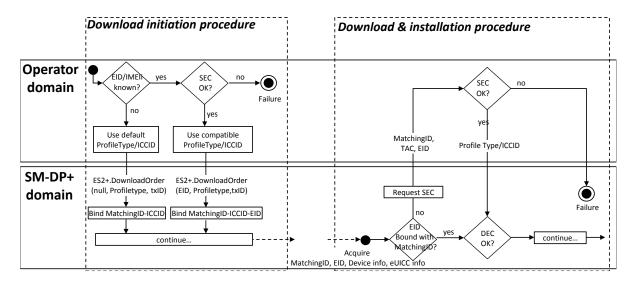


Figure 21: Eligibility Check

V1.0 Page 106 of 114

Annex G Key Derivation Process (Normative)

The key derivation process described in this section SHALL be executed by both off-card entity (SM-DP+) and eUICC in a symmetric way.

- Use otPK.eUICC.ECKA and otPK.DP.ECKA (with their respective one time private keys) to generate the shared secret ShS as described in [13] section 3.1.1 (but limited to ephemeral keys) which constitutes the input for the Key Derivation process.
- Concatenates the following values as SharedInfo as input for the Key Derivation process (these data are the one given as input data in the function ES8+.InitialiseSecureChannel):
 - Key type (1 byte)
 - Key length (1 byte)
 - HostID-LV and EID-LV. HostID-LV comprises the length and the value field of the HostID given in the input data; EID-LV comprises the length and value field of the EID.
- Initial MAC Chaining value, S-ENC, S-MAC and S-RMAC are taken from KeyData derived from the ShS as defined in [TR 03111] for the "X9.63 Key Derivation Function" (SHA-256 SHALL be used for the key derivation to calculate KeyData of sufficient length). This key derivation includes additional information, the "SharedInfo" of the key derivation algorithm. Keys are assigned following Error! Reference source not found.:

KeyData	Key
1 to L	Initial MAC chaining value
L+1 to 2L	S-ENC
2L+1 to 3L	S-MAC
3L+1 to 4L	S-RMAC

Table 67: Mac Chaining

The initial MAC chaining value is used for the computation of the MAC of the first SCP03t block following the ES8+.InitialiseSecureChannel command.

V1.0 Page 107 of 114

Annex H ASN-1 Definitions (Normative)

```
RSPDefinitions {joint-iso-itu-t(2) international-organizations(23) gsma(tbc) rsp(1)
spec-version(1) version-one(1)}
DEFINITIONS
AUTOMATIC TAGS
EXTENSIBILITY IMPLIED ::=
IMPORTS Certificate FROM {iso(1) identified-organization(3) dod(6) internet(1)
security(5) mechanisms(5) pkix(7) id-mod(0) id-pkix1-implicit-93(4)}
 -- Basic types, for size constraints
EIDPrefix ::= OCTET STRING (SIZE(9))
Octet8 ::= OCTET STRING (SIZE(8))
Octet16 ::= OCTET STRING (SIZE(16))
OctetTo16 ::= OCTET STRING (SIZE(1..16))
Octet32 ::= OCTET STRING (SIZE(32))
Octet1 ::= OCTET STRING(SIZE(1))
VersionType ::= OCTET STRING(SIZE(3)) -- major/minor/revision version are coded on
byte 1/2/3
-- Definition of EUICCInfol -----
EUICCInfo1 ::= [32] SEQUENCE { -- Tag 'BF20'
  eUICCVerSupport [2] VersionType,
                                        -- GSMA SGP.22 version supported
  certificateInfo [5] CertificateInfo,
  curveSigningSupport [6] CurveSigningSupport, -- coded as a sequence of Key
parameter reference values as defined in GlobalPlatform Amendment E [AmdE] and
section {2.7.2}
  curveVerificationSupport [7] CurveVerificationSupport -- coded as a sequence of
Key parameter reference values as defined in GlobalPlatform Amendment E [AmdE] and
section {2.7.2}
EUICCInfo2 ::= SEQUENCE {
  eIDPrefix [0] EIDPrefix,
                                          -- EID Prefix, first 9 Byte of EID
  eIDPrefix [0] EIDPrefix, -- EID Prefix, first 9 Byte of EID profileVersion [1] VersionType, -- Profile package version supported eUICCVerSupport [2] VersionType, -- GSMA SGP.22 version supported eUICCFirmwareVer [3] VersionType, -- eUICC Firmware version
  extCardResource [4] OCTET STRING,
                                          -- Extended Card Resource Information
according to ETSI TS 102 226
  certificateInfo [5] CertificateInfo,
  curveSigningSupport [6] CurveSigningSupport, -- coded as a sequence of Key
parameter reference values as defined in GlobalPlatform Amendment E [AmdE] and
section {2.7.2}
  curveVerificationSupport [7] CurveVerificationSupport, -- coded as a sequence of
Key parameter reference values as defined in GlobalPlatform Amendment E [AmendE]
and section {2.7.2}
  eUICCCapability [8] EUICCCapability
CertificateInfo ::= BIT STRING {
                            -- eUICC has a CERT.EUICC.ECDSA in GlobalPlatform format
  certSigningGP(0),
  certSigningX509(1),
                           -- eUICC has a CERT.EUICC.ECDSA in X.509 format
  rfu2(2),
  rfu3(3),
  certVerificationGP(4), -- Handling of Certificate in GlobalPlatform format
  certVerificationX509(5) -- Handling of Certificate in X.509 format
CurveSigningSupport ::= OCTET STRING -- Supported curves for ECDSA signature
creation
CurveVerificationSupport ::= OCTET STRING -- Supported curves for ECDSA signature
verification
```

V1.0 Page 108 of 114

Official Document SGP.22 - RSP Technical Specification

```
-- Definition of EUICCCapability
EUICCCapability ::= BIT STRING {
/* Sequence is aligned with ServicesList[] defined in SIMalliance PEDefinitions*/
  contactlessSupport(0), -- Contactless (SWP, HCI and associated APIs)
usimSupport(1), -- USIM as defined by 3GPP
isimSupport(2), -- ISIM as defined by 3GPP
csimSupport(3) -- CSIM as defined by 3GPP
  csimSupport(3),
                              -- CSIM as defined by 3GPP2
  akaMilenage(4),
                              -- Milenage as AKA algorithm
   akaTUAK(5),
                               -- TUAK as AKA algorithm
   akaCAVE(6),
                              -- CAVE as authentication algorithm
  gbaAuthenUSIM(7),
                         -- GBA authentication in the context of USIM
-- GBA authentication in the context of ISIM
-- MBMS authentication in the context of USIN
                              -- GBA authentication in the context of USIM
  gbaAuthenISIM(8),
  mbmsAuthenUSIM(9),
                              -- MBMS authentication in the context of USIM
  eapClient(10),
                              -- EAP client
  javacard(11),
  multos(12)
                               -- Multos support
}
-- Definition of DeviceInfo
DeviceInfo ::= SEQUENCE {
  tac Octet8,
  deviceCapabilities DeviceCapabilities
DeviceCapabilities ::= SEQUENCE { -- Highest supported release for each definition
  -- The device SHALL set all the capabilities it supports
  gsmSupportedRelease Octet1 OPTIONAL,
   utranSupportedRelease Octet1 OPTIONAL,
  cdma2000onexSupportedRelease Octet1 OPTIONAL,
  cdma2000hrpdSupportedRelease Octet1 OPTIONAL,
  cdma2000ehrpdSupportedRelease Octet1 OPTIONAL,
  eutranSupportedRelease Octet1 OPTIONAL,
  contactlessSupportedRelease Octet1 OPTIONAL
-- Definition of ProfileInfo
ProfileInfo ::= [PRIVATE 3] SEQUENCE { -- Tag 'E3'
       iccid [APPLICATION 26] OCTET STRING (SIZE(10)) OPTIONAL, -- ICCID as coded in Eficcid,
corresponding tag is '5A'
       isdpAID [APPLICATION 15] OctetTo16 OPTIONAL, -- AID of the ISD-P containing the
Profile, tag '4F'
       profileState [112] ProfileState OPTIONAL, -- Tag '9F70'
       profileNickname [16] UTF8String (SIZE(0..64)) OPTIONAL, -- Tag '90'
       serviceProviderName [17] UTF8String (SIZE(0..32)) OPTIONAL, -- Tag '91'
       profileName [18] UTF8String (SIZE(0..64)) OPTIONAL, -- Tag '92' iconType [19] IconType OPTIONAL, -- Tag '93'
       icon [20] OCTET STRING (SIZE(0..1024)) OPTIONAL -- Tag '94'
-- Definition of StoreMetadata
StoreMetadata ::= [37] SEQUENCE { -- Tag 'BF25'
       serviceProviderName [17] UTF8String (SIZE(0..32)), -- Tag '91'
       profileName [18] UTF8String (SIZE(0..64)), -- Tag '92' iconType [19] IconType OPTIONAL, -- Tag '93'
       icon [20] OCTET STRING (SIZE(0..1024)) OPTIONAL -- Tag '94'
IconType ::= INTEGER {jgp(0), png(1)}
ProfileState ::= INTEGER {disabled(0), enabled(1)}
-- Definition of data objects for command PrepareDownload -----
PrepareDownloadRequest ::= [33] SEQUENCE { -- Tag 'BF21'
                                              -- Signed information
   dpSigned1 DPSigned1,
   smdpSignature1 [APPLICATION 55] OCTET STRING,
                                                            -- DP Sign1, tag \5F37'
  activationCodeToken UTF8String,
  deviceInfo DeviceInfo,
                                              -- The Device information
```

V1.0 Page 109 of 114

Official Document SGP.22 - RSP Technical Specification

```
smdpOID OBJECT IDENTIFIER OPTIONAL, -- SM-DP+ OID (same value as in
CERT.DP.ECDSA)
  hashCC Octet32 OPTIONAL, -- Hash of confirmation code
  certFormatTobeUsed CertToBeUsed,
                                    -- Certificate Format to be used by eUICC
for signing
                                -- Curve to be used, coded as a Key Parameter
  curveTobeUsed Octet1,
Reference value as defined in GlobalPlatform Amendment E [AmdE] and {section 2.11}
 smdpCertificate RSPCertificate -- CERT.DP.ECDSA in (one of) the format(s)
requested by eUICC for signature verification (GP or X.509).
DPSigned1 ::= SEQUENCE {
 euiccChallenge Octet16, -- The eUICC Challenge
  smdpChallenge Octet16, -- The SM-DP+ Challenge
  transactionId OctetTo16, -- The TransactionID generated by the SM-DP+
  smdpAdress UTF8String -- SM-DP+ address
CertToBeUsed ::= INTEGER {gp(1), x509(2)}
PrepareDownloadResponse ::= [34] SEQUENCE {
                                           -- Tag 'BF22'
  euiccSigned1 EUICCSigned1, -- Signed information
  euiccSignature1 [APPLICATION 55] OCTET STRING, -- EUICC Sign1, tag '5F37'
  euiccCertificate RSPCertificate, -- eUICC Certificate (CERT.EUICC.ECDSA) in the
requested format with the requested Key Parameter Reference value
  eumCertificate RSPCertificate -- EUM Certificate (CERT.EUM.ECDSA) in the
requested format with the requested Key Parameter Reference value
EUICCSigned1 ::= SEQUENCE {
  smdpChallenge Octet16, -- The SM-DP+ Challenge
  transactionId OctetTo16,
  smdpAdress UTF8String,
  activationCodeToken OCTET STRING,
  deviceInfo DeviceInfo,
  smdpOID OBJECT IDENTIFIER OPTIONAL,
  hashCC Octet32 OPTIONAL,
                                       -- Hash of confirmation code
  otpk OCTET STRING,
                                -- otPK.EUICC.ECKA
  euiccInfo2 EUICCInfo2
-- Definition of Certificate
RSPCertificate ::= CHOICE{
  gp [0] OCTET STRING, -- This contain the Certificate in GlobalPlatform format
(the whole TLV structure) as an octet string starting with '7F21'
  x509 [1] Certificate
-- Definition of Profile Nickname Information
SetNicknameRequest ::= [41] SEQUENCE { -- Tag 'BF29'
  iccid [APPLICATION 26] OCTET STRING (SIZE(10)),
  profileNickname [16] UTF8String (SIZE(0..64))
END
```

V1.0 Page 110 of 114

Annex I JSON Request Response Examples

An example for the ES9+.InitiateAuthentication function is shown as follows.

• HTTP Request (from LPA to SM-DP+)

```
HTTP POST /gsma/rsp1/es9plus/initiateAuthentication HTTP/1.1
Host: smdp.gsma.com
X-Admin-Protocol: gsma/rsp1
Content-Type: application/json
Content-Length: XXX

{
    "euiccChallenge" : "ZVVpY2NDaGFsbGVuZ2VFeGFtcGxlQmFzZTY0oUFZuQnNZVE5D",
    "svn" : "1.0.0",
    "certificateInfo" : "RmVHRnRjR3hsUW1GelpUWTBvVUZadVFuTlpWRTU",
    "smdpAddress" : "smdp.gsma.com"
}
```

• HTTP Response (from LPA to SM-DP+ to)

```
HTTP/1.1 200 OK
X-Admin-Protocol: gsma/rsp1
Content-Type: application/json
Content-Length: XXX

{
    "header" : {
        "functionExecutionStatus" : {
            "status" : "Executed-Success"
        }
    },
    "transactionId" : "0123456789ABCDEF",
    "dpSigned1" : "RKNFZsbFvUa05qUm14e",
    "smdpSignature1" : "RKNFZsbFvUa05qUm14e",
    "certFormatTobeUsed" : "MQ==",
    "curveTobeUsed" : "MQ==",
    "smdpCertificate" : "RUU2NTQ0ODQ5NDA0RlpSRUZERA=="
}
```

An example for the ES2+. DownloadOrder function is shown as follows.

HTTP Request (from LPA to SM-DP+)

```
HTTP POST /gsma/rsp1/es2/downloadOrder HTTP/1.1
Host: smdp.gsma.com
X-Admin-Protocol: gsma/rsp1
Content-Type: application/json
Content-Length: XXX

{
    "header" : {
        "functionRequesterIdentifier" : "RequesterID",
        "functionCallIdentifier" : "TX-567",
    }
    "eid" : "01020300405060708090A0B0C0D0EOF",
    "iccid" : "01234567890123456789",
```

V1.0 Page 111 of 114

```
"profileType" : "myProfileType"
}
```

• HTTP Response for a successful execution

```
HTTP/1.1 200 OK
X-Admin-Protocol: gsma/rsp1
Content-Type: application/json
Content-Length: XXX

{
    "header" : {
        "functionExecutionStatus" : {
            "status" : "Executed-Success"
        }
    },
    "iccid" : "01234567890123456789"
}
```

HTTP Response for a failed execution

An example for the ES2+. Handle Profile Installation Result function is shown as follows.

HTTP Request

V1.0 Page 112 of 114

Official Document SGP.22 - RSP Technical Specification

```
"iccid" : "01234567890123456789",
   "profileType" : "myProfileType",
   "completionTimeStamp" : "2015-12-16T09:30:47Z",
   "operationStatus" :
   "Executed-Success"
}
```

• HTTP Response for a successful execution

```
HTTP/1.1 202 ACCEPT
X-Admin-Protocol: gsma/rsp1
Content-Type: application/json
Content-Length: 0
```

V1.0 Page 113 of 114

Annex J Document Management

J.1 Document History

Version	Date	Brief Description of Change	Approval Authority	Editor / Company
V1.0	13 January 2016	New PRD Publication	RSPTEC	Duncan Macadam GSMA

Other Information

Туре	Description
Document Owner	Duncan MacAdam
Editor / Company	GSMA

It is our intention to provide a quality product for your use. If you find any errors or omissions, please contact us with your comments. You may notify us at prd@gsma.com

Your comments or suggestions & questions are always welcome.

V1.0 Page 114 of 114